

Men's Basketball Game Notes

Contact: AARON LEAVITT Aaron.Leavitt@valpo.edu

Office: 219.464.6953 Cell: 219.476.6680 www.valpoathletics.com Valpo Sports Media Relations Athletics-Recreation Center 1009 Union Street Valparaiso IN 46383

2012-13 Schedule and Results

2012-	13 Schedule and R	esuits
Date	Opponent T	ime/Result
Oct. 27	St. Joseph's (Ind.) [exhibition]	W 90-62
Nov. 3	Robert Morris (Ill.) [exhibition]	W 92-64
Nov. 9	Georgia Southern	W 85-54
Nov. 13	Northern Illinois	W 69-46
Nov. 15	at Nebraska!	L 50-48
Nov. 18	at Kent State!	V 88-83 (ot)
Nov. 23	Chicago State!	W 67-46
Nov. 24	Bethune-Cookman!	W 77-64
Dec. 2	at Saint Louis	L 62-49
Dec. 5	IPFW	W 63-52
Dec. 8	at #18/20 New Mexico	L 65-52
Dec. 15	at Missouri State	W 62-54
Dec. 17	at Oakland	L 70-68
Dec. 20	IUPUI	W 89-69
Dec. 22	Purdue Calumet	W 79-51
Dec. 29	at Murray State	W 66-64
Jan. 2	Loyola *	L 63-54
Jan. 4	Cleveland State *	W 74-50
Jan. 9	at UIC *	W 75-70
Jan. 12	at Milwaukee *	W 76-52
Jan. 17	at Detroit *	W 89-88
Jan. 19	Wright State *	W 69-63
Jan. 23	Green Bay *	W 73-61
Jan. 30	at Youngstown State *	L 80-68
Feb. 1	Milwaukee *	W 71-40
Feb. 5	UIC *	W 86-61
Feb. 9	at Cleveland State *	W 80-72
Feb. 12	at Wright State *	W 68-61
Feb. 16	Detroit *	L 84-74
Feb. 19	at Loyola *	W 85-76
Feb. 23	Eastern Kentucky (BracketBusters)	
Feb. 26	Youngstown State *	W 73-64
Mar. 2	at Green Bay *	2 p.m.
Mar. 5-12	Horizon League Championship	
	(campus sites)	

All times Central.

Home games in bold and played at Athletics-Recreation Center.

! – Joe Cipriano Nebraska Classic (campus sites) * - indicates Horizon League game

Valparaiso (23-7, 12-3 Horizon)

Game #31 - Saturday, March 2 - 2 p.m. at Green Bay (16-13, 10-5 Horizon) Resch Center (10,200) - Green Bay, Wis.

Next Up in Crusader Basketball: Having already secured at least a share of the Horizon League regular season title, as well as the top seed and hosting rights for the upcoming Horizon League Championship, Valparaiso looks to end the regular season on a high note Saturday afternoon as the Crusaders travel to Green Bay for a 2 p.m. tip, live on ESPNU.

Last Time Out: A spirited second-half comeback helped the Valparaiso men's basketball team overcome a seven-point halftime deficit as the Crusaders defeated Youngstown State, 73-64, on Senior Night Tuesday evening at the ARC to clinch at least a share of the league title. Ryan Broekhoff (21 pts, 10 reb) and Kevin Van Wijk (15 pts, 14 reb) both tallied double-doubles in the winning effort.

Following the Crusaders: *Radio* - Valpo Sports Radio Network - WAKE (1500 AM, Valparaiso), WEFM (95.9 FM, Michigan City), WJOB (1230 AM, Hammond) - Todd Ickow (PxP) and Aaron Leavitt (Color) *Television* - ESPNU - Jim Barbar (PxP) and Bob Valvano (Color) Links for the live audio and video, as well as live stats, will be available through ValpoAthletics.com.

Head Coach Bryce Drew: Bryce Drew (45-19) is in his second season at the helm of the Valparaiso men's basketball program in 2012-2013 after leading the Crusaders to the Horizon League regular season title in his first year as head coach. Drew was named the Horizon League Coach of the Year after guiding Valpo to a 22-win campaign, including a 14-4 mark within the league to capture the title by two games. Drew ascended to the head coaching position on May 17, 2011 after spending six seasons as an assistant and associate head coach with the Crusaders.

Series Notes: The Phoenix leads the all-time series over the Crusaders by a 26-16 count. Valpo is just 4-16 all-time at Green Bay, including just one victory in the Resch Center since joining the Horizon League, an 84-79 win in January of 2010. The Crusaders did win the first meeting this season at the ARC on Jan. 23, 73-61, led by 19 points and nine rebounds from Ryan Broekhoff, as well as 10 points and nine rebounds from Matt Kenney and a career-high six steals by Erik Buggs.



@ValpoBasketball #ValpoGameday #GoValpo



Valpo Men's Basketball



Men's Basketball Game Notes

Contact: AARON LEAVITT Aaron.Leavitt@valpo.edu

Office: 219.464.6953 Cell: 219.476.6680 www.valpoathletics.com

Valpo Sports Media Relations Athletics-Recreation Center 1009 Union Street Valparaiso IN 46383

Storylines

- Valparaiso clinched at least a share of the Horizon League regular season title last time out with a win over YSU.
- Valpo has earned the #1 seed and will host the upcoming Horizon League Championship.
- A win over Green Bay would secure the outright league championship for the Crusaders for a second straight season.
- A win Saturday would give Valpo 24 wins, matching the second-most in a single season in program history.
- Kevin Van Wijk enters Saturday just 7 points shy of 1,000 for his career, looking to become the 32nd Crusader all-time to reach the mark.

@ValpoBasketball...

- ...and the @HorizonLeague
- @ValpoBasketball was picked to win the @HorizonLeague regular season title.
- The Crusaders received 40 of the 44 first-place votes in the #HLMBB preseason poll.
- This marks the first season since 2002-03 (Mid-Con) that @ValpoBasketball has been preseason league favorites.
- The Crusaders were the only team to place two players on the #HLMBB preseason First Team All-League as well.

...nationally

- @ValpoBasketball was tabbed the preseason @HorizonLeague favorite by @CBSSports and @AthlonSports, among others.
- @ValpoBasketball is currently ranked 12th in the Mid-Major Top 25 poll, voted on by mid-major coaches and produced by @CollegeInsider.
- @ValpoBasketball earned 3 points in the preseason @AP_Top25 poll.
- The Crusaders had not received votes in a national poll since a 4-week stretch near the end of the 2010-11 season in the coaches poll.
- ...looking back at last year
- @ValpoBasketball claimed its first @HorizonLeague regular season title in 2011-12, winning the crown by two games.
- -@ValpoBasketball played at Miami in the first round of the postseason NIT, the Crusaders' 11th postseason trip in the last 17 years.
- -@ValpoBasketball boasted the #HLMBB Coach of the Year (Drew), Player of the Year (Broekhoff) and a second First Team selection (Van Wijk).

Winning the League Crown

- The win for @ValpoBasketball over Youngstown State Tuesday gave the Crusaders at least a share of the Horizon League title.
- This marks Valpo's first back-to-back regular season titles since the 2002-03 and 2003-04 seasons (Mid-Continent Conference).
- Valpo is 26-7 in Horizon League play over the last two years after going 36-36 in its first four seasons.

- Valpo has now claimed its conference regular season title in 11 of the last 19 seasons.
- With the regular season crown, the Crusaders are assured of no worse than a berth in the postseason NIT.

Overcoming Big Deficits

- The Senior Night win for Valpo over the Penguins didn't come easy, as the Crusaders had to overcome a 13-point first-half deficit.
- It was the third win for the Crusaders this season after facing a deficit of at least ten points at any point in the game.
- Valpo rallied from down 11 early at Murray State and roared back from a 22-point second-half deficit to defeat Detroit.
- On the flip side, the Crusaders dropped their home game to Detroit after leading by 15 in the second half.

Offense Clicking on All Cylinders

- The Crusaders continued their recent outstanding offensive production last Saturday in the rout of Eastern Kentucky.
- Valpo shot 68.2% from the floor in the win over EKU, its highest mark since shooting 68.8% vs. Northern Illinois in January of 1998.
- The Crusaders missed just four two-point field goal attempts (23-of-27) against the Colonels.
- @ValpoBasketball scored 85 points in its win at Loyola, the most points the Ramblers have given up all season.
- The Crusaders shot 54.7% from the floor in the win, including 50% (10-of-20) from 3-point range.
- It marked the fifth time this year that Valpo has hit at least half its 3-pointers while making at least 10 from downtown.
- Valpo has scored at least 1.25 points per possession 3 times in the last 7 games, a mark they reached just twice in the first 23 games.
- The Crusaders currently rank among the top-20 nationally in field goal percentage (.483, 13th) and 2-point percentage (.555, 7th).

Reaching a Milestone

- @ValpoBasketball once again reached the 20-win milestone with its victory over Wright State Feb. 12.
- The Crusaders have now won at least 20 games 13 times in the last 20 years.
- Valpo is also the first Horizon League team this season to reach the 20-win mark.

Winning on the Road

- Valpo won its last road game at Loyola, never trailing, and has won seven of its last eight road games.
- -@ValpoBasketball is now 9-5 on the road this year the Crusaders have not finished .500 or better in road games since the 2001-02 season.



Men's Basketball Game Notes

Contact: AARON LEAVITT Aaron.Leavitt@valpo.edu Office: 219.464.6953 Cell: 219.476.6680 www.valpoathletics.com Valpo Sports Media Relations Athletics-Recreation Center 1009 Union Street Valparaiso IN 46383

Horizon League Standings

(through games of Feb. 28)

`	Overall		Horizon	
Team	W-L	Pct.	W-L	Pct.
Valparaiso	23-7	.767	12-3	.800
Detroit	19-11	.633	11-4	.733
Green Bay	16-13	.552	10-5	.667
Wright State	18-11	.621	9-6	.600
UIC	16-13	.552	7-8	.467
Youngstown State	16-13	.552	7-8	.467
Cleveland State	14-16	.467	5-10	.333
Loyola	14-15	.483	4-11	.267
Milwaukee	8-23	.258	3-13	.188

Around the Horizon League

Saturday, March 2

- *Detroit at UIC, 1 p.m.
- *Youngstown State at Wright State, 1 p.m.
- *Valparaiso at Green Bay, 2 p.m.
- *Cleveland State at Loyola, 2 p.m.

END OF REGULAR SEASON

*- indicates Horizon League game

- The four straight true road wins were the first for Valpo since Jan. 23-Feb. 27, 2003, when it won six consecutive road games.
- The Crusaders own a 6-1 mark in Horizon League road games this season, only falling at Youngstown State.

Gallimaufry

- Valpo lost for the only time this year against Detroit when leading at halftime (18-1) and when scoring at least 70 points (16-1).
- This marks the third straight year that Valpo has held at least a share of the Horizon League lead at any point past the halfway mark.
- Valpo had a six-game winning streak solely within league play earlier this year, its first since Jan. 15-31, 2004.
- The Crusaders have hit at least 10 3-pointers and shot >50% from beyond the arc in consecutive games twice this year.
- The 15 triples against UIC matched the most in a single game by the Crusaders since they hit 16 against Chicago State on Dec. 15, 2007.
- Valpo earned its largest league win since joining the Horizon League with a 31-point win (71-40) over Milwaukee.
- It marked Valpo's largest win within league play since defeating Oakland 95-64 on Jan. 2, 2006 when both were members of the Mid-Con.
- Valpo posted one of its top defensive efforts in a long time in the victory over Milwaukee, surrendering just 40 points.
- The 40 points also was the fewest given up by Valpo to a D-I opponent since a 35-33 win over Green Bay on Jan. 21, 1984.
- The 24-point margin at UWM was the largest by a Valpo team in a road league game since a 74-42 win at Chicago State on Jan. 21, 1999.
- The Crusaders have not lost two straight games this season and haven't dropped back-to-back league games since Feb. 21/24, 2011.
- @ValpoBasketball tallied 16 steals in the win over Purdue Calumet, its most in a single game in over 10 years.
- The Crusaders' 52 points in the paint vs. IUPUI are the most they've had in a single Division I game since at least 2005.
- With the win over Kent State, Valpo has now won three straight OT games and is 6-2 in extra time since the start of the 2010-2011 season.
- The Crusaders went 34-for-41 from the free throw line in the win over Kent State.
- Valpo had not hit 34 free throws in a single game since a Feb. 8, 1997 win over Northeastern Illinois.
- Valpo allowed 50 points or less in back-to-back games for the first time since Jan. 2003 (NIU 46, Nebraska 50).

Media Relations Information

Requests to cover home men's basketball games should be made through Aaron Leavitt, Assistant Director of Athletics for Media Relations, by contacting 219.464.6953 or Aaron.Leavitt@valpo.edu . Press row seating is available at the ARC for working media only. Updated statistics and notes from both schools will be available in the media room.

During the week, all player and coach interview requests should be directed to Aaron Leavitt. Media planning to attend practice should call ahead to confirm practice time. Game-day interviews prior to the contest are not permitted. Coach Drew and requested players will be available following the game in the media room.



Men's Basketball Game Notes

Contact: AARON LEAVITT Aaron.Leavitt@valpo.edu

Office: 219.464.6953 Cell: 219.476.6680 www.valpoathletics.com

Valpo Sports Media Relations Athletics-Recreation Center 1009 Union Street Valparaiso IN 46383

Valpo All-Time Versus Green Bay

	Oreen bay		
Date	Site	W/L	Score
Jan. 9, 1982	Valparaiso, Ind.	L	69-62
Jan. 23, 1982	Green Bay, Wis.	L	58-49
Jan. 8, 1983	Valparaiso, Ind.	W	61-56
Feb. 19, 1983	Green Bay, Wis.	L	73-51
Jan. 21, 1984	Valparaiso, Ind.	W	35-33
Feb. 16, 1984	Green Bay, Wis.	W	75-70
Jan. 14, 1985	Valparaiso, Ind.	W	53-47
Feb. 11, 1985	Green Bay, Wis.	W	66-55
Jan. 13, 1986	Green Bay, Wis.	L	57-53
Feb. 10, 1986	Valparaiso, Ind.	W(ot)	62-55
Jan. 17, 1987	Valparaiso, Ind.	W	47-45
Feb. 9, 1987	Green Bay, Wis.	L	73-47
Jan. 16, 1988	Green Bay, Wis.	L	63-47
Feb. 8, 1988	Valparaiso, Ind.	L	54-52
Jan. 16, 1989	Valparaiso, Ind.	W	63-49
Feb. 13, 1989	Green Bay, Wis.	L	70-51
Mar. 6, 1989	Springfield, Mo.	W	53-51
Feb. 3, 1990	Green Bay, Wis.	L	69-53
Mar. 1, 1990	Valparaiso, Ind.	L	71-56
Mar. 5, 1990	Cedar Falls, Iowa	L	64-57
Jan. 14, 1991	Green Bay, Wis.	W	58-55
Feb. 28, 1991	Valparaiso, Ind.	L	69-64
Feb. 17, 1992	Valparaiso, Ind.	L	76-48
Mar. 2, 1992	Green Bay, Wis.	L	69-25
Jan. 28, 1993	Green Bay, Wis.	L	76-65
Feb. 8, 1993	Valparaiso, Ind.	L(ot)	78-71
Jan. 29, 1994	Green Bay, Wis.	L	63-50
Feb. 19, 1994	Valparaiso, Ind.	W	63-56
Dec. 10, 1996	Valparaiso, Ind.	W	50-44
Dec. 9, 1997	Green Bay, Wis.	Ľ	60-52
Dec. 22, 1998	Green Bay, Wis.	L	77-50
Jan. 12, 2008	Valparaiso, Ind.	W	82-73
Feb. 7, 2008	Green Bay, Wis.	L(ot)	76-71
Mar. 4, 2008	Valparaiso, Ind.	W	75-67
Jan. 24, 2009	Valparaiso, Ind.	L	83-76
Feb. 18, 2009	Green Bay, Wis.	L	76-61
Jan. 2, 2010	Valparaiso, Ind.	L	64-58
Jan. 31, 2010	Green Bay, Wis.	W	84-79
Jan. 23, 2011	Valparaiso, Ind.	L	63-61
Feb. 21, 2011	Green Bay, Wis.	L(ot)	81-80
Dec. 31, 2011	Valparaiso, Ind.	W	90-87
Jan. 26, 2012	Green Bay, Wis.	L	75-60
		W	73-61
Jan. 23, 2013	Valparaiso, Ind.	٧V	/3-01

All-time series: Green Bay leads 26-17 At Valparaiso: Valpo leads 12-9 At Green Bay: Green Bay leads 16-4 At neutral sites: Tied 1-1

- The 50 points scored by Nebraska was the fewest @ValpoBasketball has given up in a loss since Jan. 16, 1984 vs. Western Illinois (41-40).
- Valpo defeated Georgia Southern by 31 points in its opener, its largest season-opening win over a D-I school since moving to D-I.

@GBPhoenixMBB

- Green Bay enters Saturday's game at 16-13 overall this year and 10-5 within Horizon League play.
- The Phoenix can secure the third seed for the league tournament with a win or with a Wright State loss.
- Green Bay has won its last four Horizon League games, last losing in a double overtime game to WSU on February 7.
- Keifer Sykes leads the Phoenix with 15.4 points and 4.2 assists per game.
- Alec Brown adds 13.5 points, 6.0 rebounds and 1.9 blocks per contest.

Bryce Drew

- Bryce Drew is in his second season as head coach of @ValpoBasketball and is in his eighth season overall on the coaching staff.
- Drew was named #HLMBB Coach of the Year in 2011-12 in his first season as head coach.
- Drew was the first Crusader men's basketball Coach of the Year since 2001-02, when dad Homer won the honor in the Mid-Con.
- Drew led the Crusaders to 22 wins and the @HorizonLeague regular season title in his first year at the helm.
- Prior to coaching, Drew spent seven seasons playing professionally, including six seasons in the NBA.
- Drew was a two-time Mid-Con MVP in his playing days with @ValpoBasketball, helping the team to three NCAA tournament appearances.
- Drew hit "The Shot", a buzzer-beating 3-pointer in the first round of the 1998 NCAA tournament, to lift the Crusaders over @OleMissMBB.
- "The Shot" was just named one of the top-35 All-Time Madness Moments by the NCAA as part of the celebration of 75 Years of March Madness.

#DrewFamilyDynasty

- Bryce is the third member of the Drew family to serve as head coach of @ValpoBasketball.
- Father Homer was head coach from 1988-2002, and then returned to lead Valpo from 2003-11.
- Brother Scott (current head coach of @BaylorMBB) led the Crusaders during the 2002-03 season after nine seasons as an assistant under Homer.
- A Drew has been at the helm of the Crusaders for the last 24+ years. #DrewFamilyDynasty
- The Drew family has combined to lead @ValpoBasketball to 436 victories and 11 postseason appearances. #DrewFamilyDynasty
- Overall, the trio of Drews owns 876 collegiate victories over a combined 43+ seasons of head coaching. #DrewFamilyDynasty



Men's Basketball Game Notes

Contact: AARON LEAVITT Aaron.Leavitt@valpo.edu

Office: 219.464.6953 Cell: 219.476.6680 www.valpoathletics.com Valpo Sports Media Relations Athletics-Recreation Center 1009 Union Street Valparaiso IN 46383

Ryan Broekhoff

Honors

- Ryan Broekhoff was named the #HLMBB Player of the Year in 2011-12 after helping guide @ValpoBasketball to the regular season title
- Broekhoff was also named an Honorable Mention All-American by the @AP.
- Broekhoff has been picked as a Preseason First Team All-@HorizonLeague member entering his senior season.
- Broekhoff was recently named one of 25 finalists for the Lou Henson Award for mid-major player of the year.
- Broekhoff earned Lou Henson Award mid-season award honors from College Insider.
- Broekhoff was chosen as a preseason Third Team Mid Major All-American by NBC Sports College Basketball Talk (@CBTonNBC).
- Broekhoff appeared on @CBSSports lists by @jeffborzello of the nation's top-30 under-the-radar players (#6) and top-50 wings (#43).
- Broekhoff also was picked as the nation's #28 shooter by @goodman CBS on his list of top-50 shooters.

Playing Overseas

- Broekhoff was selected to the Australian Boomers squad, Australia's senior national team, in the summer of 2012.
- Broekhoff was one of 25 players called into the 2012 @aussieboomers squad to try out for the Olympic team.
- Broekhoff was on the 12-man roster for the @aussieboomers YouYi Games series against China, making his senior international debut.
- Broekhoff saw 23 minutes of action for @aussieboomers in the three-game series, scoring four points and grabbing a pair of rebounds.
- Broekhoff was one of 15 finalists for Australia's 12-man Olympic squad.
- Broekhoff previously represented Australia in the World University Games (2011) and the @FIBA U19 World Championships (2009).

This Season

- Broekhoff has been named @HorizonLeague Player of the Week 4x this season, the second-most of any HL player in the last decade.
- Broekhoff led the Crusaders in the regular season clincher against YSU, posting a double-double with 21 points and 10 rebounds.
- Broekhoff hit five first-half 3-pointers and scored 19 of his gamehigh 22 in the opening period against UIC.
- Broekhoff hit a career-best 14-15 from the free throw line, going for 19 points and nine rebounds in the win over Green Bay.
- Broekhoff scored 12 points in the final 2:17 of Valpo's come-from-behind win over Wright State, ending with 18 pts/10 reb.
- Broekhoff hit the go-ahead free throws with 17 seconds left at Detroit, finishing a line of 18 pts/9 reb/5 ast/3 stl/2 blk.
- Broekhoff posted double-doubles in Valpo's first two HL road games
- 21 pts/10 reb at UIC, 26 pts/10 reb (career-high 7 3's) at Milwaukee.

- Broekhoff DNP for the first time in his career Dec. 22 vs. Purdue Calumet, snapping streaks of 113 straight games and 50 straight starts.
- Broekhoff matched his career high in the first half alone in the win over Bethune-Cookman, scoring 26 points (7-8 FG, 3-3 3PT, 9-9 FT).
- Broekhoff ended the win over the Wildcats with 30 points and seven rebounds.
- Broekhoff scored 16 of Valpo's 23 first-half points in the win over Northern Illinois, ending the game with 20 points and 13 rebounds.
- Broekhoff leads the league in FT% and also ranks among the top-3 in scoring, rebounding, 3PT%, and 3PT/gm.
- Broekhoff is the only player ranked among the top-20 in the nation in both free throw percentage and 3-point percentage.
- Broekhoff moved into @ValpoBasketball's all-time top-20 in career points at Saint Louis and now ranks sixth with 1,544 career points.
- Broekhoff also ranks 3rd in rebounds (821), 4th in blocks (98), t-2nd in 3-pointers (244), 8th in 3PT% (.413) and 7th in FT% (.816).

Last Season

- Broekhoff led @ValpoBasketball, averaging 14.9 points and 8.5 rebounds per game in 2011-12.
- Broekhoff led the @HorizonLeague in rebounding and finished fourth in the league in scoring.
- Broekhoff's total of 290 rebounds on the year was sixth-highest in a single season in program history.
- Broekhoff became the 31st player in @ValpoBasketball history to score 1,000 career points, surpassing the milestone Feb. 17 at @LMULions.

Kevin Van Wijk

- Van Wijk was named a Preseason First Team All @HorizonLeague choice entering the 2012-13 season.
- Van Wijk ripped down a career-best 14 rebounds in the win last time out over YSU and added 15 points (5-6 FG) for a double-double.
- Van Wijk had his third perfect game from the field on the year, going 5-for-5 in an 11-point effort in the win over EKU.
- Van Wijk was a perfect 5-of-5 from the floor for 10 points and nine rebounds in the home game against Detroit.
- Van Wijk went 8-of-10 from the field en route to a team-high 20 points and nine rebounds in the win at Wright State.
- Van Wijk was named HL Player of the Week after scoring 49 points on 79.2% shooting in Valpo's earlier wins against WSU and Detroit.
- Van Wijk tied for team-high honors with 18 points on 6-of-9 shooting in the win over WSU, also tallying seven rebounds and four assists.
- Van Wijk had a career game in the comeback win at Detroit, going 13-of-15 from the floor for a career-high 31 points.
- Van Wijk currently leads the Horizon League with a .654 field goal percentage and is up at .710 in league-only play.
- Van Wijk now tops Valpo's career FG% chart, connecting at a .615 clip for his career.
- Van Wijk set a then-career high with 25 points (6-8 FG, 13-14 FT) in the OT win over Kent State, including the game-tying putback.
- Van Wijk is coming off a junior season where he was named a First Team All-League selection.
- Van Wijk led all #HLMBB players with a 61.7% FG pct, good for fifth in the nation and third-best in a single season in Crusader history.



Men's Basketball Game Notes

Contact: AARON LEAVITT Aaron.Leavitt@valpo.edu

Office: 219.464.6953 Cell: 219.476.6680 www.valpoathletics.com Valpo Sports Media Relations Athletics-Recreation Center 1009 Union Street Valparaiso IN 46383

Erik Buggs

- Buggs broke Valpo's all-time career games played record last time out vs. YSU, appearing for the 134th time as a Crusader.
- Buggs is currently ranked sixth in the league in steals and eighth in assists, and is eighth in HL-only play in field goal pct.
- Buggs matched a career best with six made baskets for 12 points while also handing out eight assists against Detroit.
- Buggs posted 11 points and eight assists in the Crusaders' win last Saturday at Cleveland State.
- Buggs went 2-2 from the floor and 6-6 from the foul line for 10 points in the win over UIC.
- Buggs set a new career high with six steals and also tallied nine points and five assists in the win over Green Bay.
- Buggs posted eight points, five rebounds and six assists in the win at Detroit, including a pair of assists in the game-closing run.
- Buggs came off the bench in the win over IUPUI Dec. 20, snapping a streak of 70 consecutive starts.
- Buggs opened the season with a career-high nine assists to go with six points in the Crusaders' win over Georgia Southern.
- Buggs came up just one point shy of his career high with 15 points in the OT win at Kent State.
- Buggs currently ranks fourth in @ValpoBasketball history with 410 career assists, as well as eighth in steals (146).
- Buggs led the Crusaders last year with 103 assists, ranking tenth in the @HorizonLeague.

Matt Kenney

- Kenney continued his strong play with a 14-point, five-assist effort in the win at Loyola.
- Kenney went 6-of-8 from the floor, including four 3-pointers, for a team and season-high 18 points last Saturday against Detroit.
- Kenney scored 13 of his 15 points off the bench in the second half in the win at Wright State.
- Kenney became just the second Crusader in program history (Lubos Barton) to reach 400 reb/300 ast, doing so against UIC.
- Kenney came up one rebound shy of a double-double, going for 10 points and nine rebounds in the win over Green Bay.
- Kenney posted near-season highs across the board with 15 points, four rebounds and six assists in the win over WSU.
- Kenney hit a pair of 3-pointers in the game-closing run at Detroit and ended the night scoring 12 points on four triples.
- Kenney responded with 15 points and six assists in his first start in nearly a year Dec. 20 against IUPUI.
- Kenney scored all 16 of his points in the win over Northern Illinois in the second half.
- Kenney was a perfect 6-for-6 from the floor (3-for-3 from 3-point range) over a span of 9:31 against the Huskies.
- Kenney filled up the stat sheet in the OT win at Kent State, finishing with 16 points, six rebounds and five assists.
- Kenney matched his career high with seven assists while not committing a turnover in the Crusaders' win vs. Chicago State.
- Kenney currently is 11th in @ValpoBasketball history with 319 career assists.
- Kenney averaged 7.3 points and 4.5 rebounds per game as a junior for the Crusaders in 2011-12.

Will Bogan

- Bogan currently ranks fourth in the Horizon League, both overall and in league-only play, in 3-point percentage.
- Bogan has moved back into Valpo's career top-ten in 3-point percentage, where he currently ranks seventh (41.4%).
- Bogan is hitting at a 59.0% clip from behind the 3-point line over his last seven games.
- Bogan set a new Valpo best, handing out five assists without a turnover last time out vs. YSU while also scoring 10 points.
- Bogan tied for team-high honors with 13 points, including a trio of 3-pointers, in the BracketBusters win over EKU.
- Bogan knocked down three 3-pointers in a season-best 16-point effort in a win at Loyola.
- Bogan hit a season-best five 3-pointers in a 15-point performance at home against Detroit.
- Bogan scored 11 points, including a perfect 3-of-3 effort from behind the arc, in Valpo's win at Cleveland State.
- Bogan connected on four triples and tied for team-high honors with 12 points in the victory over Milwaukee.
- Bogan returned to the starting lineup Jan. 4 against CSU, scoring 13 points on 5-of-6 shooting from the floor, including three 3's.
- Bogan started 32 games in his first season with @ValpoBasketball in 2011-12, averaging 7.2 points per game.
- Bogan ranked second among Crusaders with 61 3-pointers and hit from downtown at a 40.9% clip.

Ben Boggs

- Boggs posted a 10-point effort off the bench, eight of which came in the first half, last Saturday in the win over EKU.
- Boggs returned to the starting lineup against Milwaukee, tying for team-high honors with 12 points.
- Boggs missed the Cleveland State game, snapping streaks of 35 straight starts and 39 straight games played.
- Boggs scored a season-best 12 points in both of Valpo's pre-Christmas wins over IUPUI and Purdue Calumet.
- Boggs posted nine points and tied a career high with eight rebounds in the Crusaders' win over Chicago State.
- Boggs became eligible after the end of the first semester last year for @ValpoBasketball and appeared in 24 games, starting 20.
- Boggs averaged 4.5 points and 3.2 rebounds per game for the Crusaders, who were 14-6 in his starts.
- Boggs shot better than 80% from the free throw line in his first season with Valpo, second-best on the team.

Bobby Capobianco

- Capobianco was honored by the Horizon League as its co-Newcomer of the Week Feb. 11.
- Capobianco set a new season high in the Crusaders' win at Cleveland State, scoring 13 points in just 13 minutes.
- Capobianco nearly picked up a triple-double in the win over UIC, tallying 10 points, nine rebounds and nine assists.
- Capobianco was the first Division I player to reach those marks off the bench in nearly five years.
- Capobianco approached a double-double in the win over Milwaukee, tallying eight points and nine rebounds.



Men's Basketball Game Notes

Contact: AARON LEAVITT Aaron.Leavitt@valpo.edu

Office: 219.464.6953 Cell: 219.476.6680 www.valpoathletics.com

Valpo Sports Media Relations Athletics-Recreation Center 1009 Union Street Valparaiso IN 46383

- Capobianco debuted for Valpo against Chicago State after missing the Crusaders' first four regular season games due to injury.
- Capobianco doubled up in his debut, posting 10 points and grabbing 11 rebounds, including six offensive, against the Cougars.
- Capobianco's double-double was the first in a Valpo debut since Mohamed Kone vs. IPFW on Nov. 23, 2005 (15 pts, 11 reb).
- Capobianco made his first Crusader start Dec. 22 vs. Purdue Calumet.
- Capobianco scored 10 points and grabbed seven rebounds, including five offensive, in the win Dec. 20 against IUPUI.
- Capobianco played his first two seasons at @IndianaMBB and sat out last season after transferring to @ValpoBasketball.

LaVonte Dority

- Dority scored 12 points last Saturday in the win over EKU, including a perfect 5-of-5 effort from the foul line.
- Dority connected on three 3-pointers en route to 13 points in the Crusaders' win over UIC.
- Dority came up with 13 points off the bench for the Crusaders at Youngstown State.
- Dority returned to his hometown of Chicago with an 18-point, four-assist performance in the win at UIC.
- Dority made his Crusader debut with a game-high 20 points in Valpo's win at Missouri State.
- Dority became the first Crusader to debut with a 20+ point effort since Brandon Wood dropped 25 at Ball State in Nov. of 2009.
- Dority again led Valpo in the loss at Oakland, scoring 14 points.
- Dority led the Crusaders for the third time in his first four games with a 19-point effort versus Purdue Calumet.
- Dority transferred to Valpo from South Florida at the semester break last year., where he appeared in 35 games.

Jordan Coleman

- Coleman scored seven straight points in the second half and ended the home win over UIC with nine points and a pair of blocks.
- Coleman approached a double-double with nine points and a season-best eight rebounds Jan. 4 in the win over Cleveland State.
 - Coleman tallied 10 points Dec. 29 in the Crusaders' win at Murray State.
- Coleman led the Crusaders with four steals in their win Dec. 22 against Purdue Calumet.
- Coleman made his Crusader debut against Georgia Southern, scoring 15 points and grabbing five rebounds off the bench.
- Coleman knocked down the first five 3-point attempts of his Crusader career before missing his only try from deep at Nebraska.
- Coleman is eligible to play for @ValpoBasketball immediately after transferring from Southwestern Illinois College.
- Coleman was an All-Conference selection for SWIC last season, finishing second on the team with 10.2 ppg.
- Coleman started his collegiate career as a freshman at @HawaiiAthletics.

Vashil Fernandez

- Fernandez matched his season best with six rebounds in 10 minutes of action last Saturday in the win over EKU.
- Fernandez set a new season high with six points, including a pair of dunks, and also blocked two shots in the home win over Milwaukee.
- Fernandez pulled down a season-high six rebounds Dec. 22 in the win verus Purdue Calumet.

- Fernandez recorded a team-high four blocked shots in the Crusaders' win over Northern Illinois.
- Fernandez is eligible to play for @ValpoBasketball this season after sitting out the 2011-12 season and has 3 years of eligibility left.
- Fernandez made his senior international debut this past summer for Jamaica (@goteamja) at the FIBA Centrobasket tournament.
- Fernandez helped @goteamja to a 3rd place finish, its best ever at Centrobasket.
- Fernandez debuted in a win over the USVI and also played in the bronze-medal win over Panama.

Alex Rossi

- Rossi connected on the first five field goals of his Valpo career before missing his only attempt from the floor at Nebraska.
- Rossi debuted with 11 minutes of play in the season opener against Georgia Southern, hitting all three of his 3-point attempts for 9 points.
- Rossi scored five points and grabbed two rebounds in 14 minutes Dec. 22 against Purdue Calumet.
- Rossi is eligible to play for @ValpoBasketball immediately after spending his first two years at @calmensbball.

Keith Carter

- Carter enrolled in classes at Valpo for the spring semester and will have 3 seasons of eligibility at the end of the 2013 fall semester.
- Carter transferred to the Crusaders from Saint Louis at the semester break.
- Carter was the runner-up for Illinois Mr. Basketball 2012 to Duke commit Jabari Parker.
- Carter was a First Team All-State honoree as a senior, leading Proviso East to a 32-1 record and a berth in the 4A state title game.

Among the Horizon League

Leaders (Through Games of Feb. 28)				
	Individual Lea	ders		
3-Pt. Pct.	Will Bogan	4th	.420	
FT Pct.	Ryan Broekhoff	1st	.879	
Rebounding	Ryan Broekhoff	2nd	7.6	
3-Pt. Pct.	Ryan Broekhoff	2nd	.436	
3-Pt/Game	Ryan Broekhoff	2nd	2.6	
Scoring	Ryan Broekhoff	3rd	16.2	
FG Pct.	Kevin Van Wijk	1st	.654	
	Team Leade	rs		
Scoring Marg	1st	+9.5		
Field Goal Po	1st	.483		
3-Point Pct.		1st	.371	
Rebounding I	Defense	1st	28.8	
Rebounding I	Margin	1st	+4.7	
Scoring Offer	2nd	72.0		
3-Pointers Made		2nd	7.5	
Free Throw Pct.		3rd	.735	
Field Goal Po	3rd	.410		
Assists	3rd	13.9		



Men's Basketball Game Notes

Contact: AARON LEAVITT Aaron.Leavitt@valpo.edu Office: 219.464.6953 Cell: 219.476.6680 www.valpoathletics.com

Valpo Sports Media Relations Athletics-Recreation Center 1009 Union Street Valparaiso IN 46383

2012-2013 Valparaiso Men's Basketball Roster

#	Name	Pos.	Ht.	Wt.	Yr.	Hometown/High School [Prev. School]
2	Jordan Coleman	G	6-4	185	Jr.	North Hollywood, Calif/Calabasas [Southwestern Illinois College/Hawai'i]
3	Will Bogan	G	6-1	175	$5^{th}/Sr$.	Boise, Idaho/Vallivue [Ole Miss]
4	LaVonte Dority	G	6-1	200	Jr.	Chicago, Ill./Foreman [South Florida]
5	Bobby Capobianco	F	6-10	245	Sr./Jr.	Loveland, Ohio/Loveland [Indiana]
10	Alex Rossi	G	6-5	200	Jr./So.	Winnetka, Ill./New Trier [California]
12	Ben Boggs	G	6-4	185	Sr.	Roanoke, Va./Hidden Valley [Virginia Tech]
14	Vashil Fernandez	F	6-10	240	So.	Kingston, Jamaica/Princeton Day [Md.] Academy
15	Erik Buggs	G	5-11	160	$5^{th}/Sr$.	Memphis, Tenn./Mitchell
23	Matt Kenney	G	6-4	205	Sr.	Mooresville, Ind./Mooresville
32	David Chadwick	F	6-9	220	Jr.^	Charlotte, N.C./Hargrave Military Academy [Rice]
45	Ryan Broekhoff	F	6-7	215	Sr.	Frankston, Victoria, Australia/Australian Institute of Sport
55	Kevin Van Wijk	F	6-8	240	Sr.	Hoofddorp, Netherlands/Katholieke Scholengemeenschap Hoofddorp

^{^ -} must sit out entire 2012-2013 season due to NCAA transfer regulations; will have two seasons of eligibility remaining

Head Coach: Bryce Drew (Valparaiso, 1998) – 2nd season

Assistant Coaches: Roger Powell Jr. – 2nd season; Luke Gore – 11th season; Jake Diebler – 3rd season

Director of Basketball Operations: Will Phipps – 2nd season

Pronunciation Guide

Ryan Brockhoff: bro-KOFF LaVonte Dority: la-VON-tay Vashil Fernandez: va-SHEEL Kevin Van Wijk: VAN VIKE

Va	lpo '	When	
Playing at home	14-2	Outrebounding opponents	16-3
Playing on the road	9-5	Outrebounded by opponents	6-4
Playing at a neutral site	0-0		
		Better FG% than opponents	21-2
Playing at night (5 p.m. or later local)	16-6	Worse FG% than opponents	2-5
Playing during the day (noon-4:59 p.m.)	6-1	••	
Playing in the morning (before noon)	1-0	Better FT% than opponents	12-3
		Worse FT% than opponents	11-4
Leading at halftime	18-1		
Tied at halftime	0-0	Fewer turnovers than opponents	9-2
Trailing at halftime	5-6	More turnovers than opponents	14-4
Playing overtime	1-0		
		Scoring 80 or more points	8-0
Playing in November	5-1	Scoring 70-79 points	8-1
Playing in December	5-3	Scoring 60-69 points	7-2
Playing in January	6-2	Scoring less than 60 points	0-4
Playing in February	7-1		
Playing in March	0-0	Opponents score 80 or more points	2-2
Di C 1	1 1	Opponents score 70-79 points	3-1
Playing on Sunday	1-1	Opponents score 60-69 points	9-3
Playing on Monday	0-1	Opponents score less than 60 points	9-1
Playing on Tuesday	5-0		4.0
Playing on Thursday	3-2 2-1	Game decided by 5 points or less	4-2
Playing on Friday	2-1 4-0	Game decided by 6-10 points	6-2
Playing on Saturday	8-2	Game decided by 11-15 points	3-3
Playing on Saturday	0-2	Game decided by more than 15 points	10-0

Double Digit Performers Scoring: Valpo - 98. (Broekhoff 28, Van Wijk 23, Kenney 12, Dority 9, Bogan 8, Boggs 6, Buggs 5, Capobianco 5, Coleman 2) Opponents - 80. Rebounding: Valpo - 10. (Broekhoff 8, Capobianco 1, Van Wijk 1) Opponents - 2. **Assists:** Valpo - 0. Opponents - 0. **Double Doubles:** Valpo - 9. (Broekhoff 7, Capobianco 1, Van Wijk 1) Opponents - 2.



Men's Basketball Game Notes

Contact: AARON LEAVITT Aaron.Leavitt@valpo.edu

Office: 219.464.6953 **Cell:** 219.476.6680 www.valpoathletics.com

Valpo Sports Media Relations Athletics-Recreation Center 1009 Union Street Valparaiso IN 46383



Bryce Drew

Head Coach 2nd Season 45-19 overall and at Valpo Valparaiso, 1998

Head coach Bryce Drew returns for his second season at the helm of the Valparaiso men's basketball program in 2012-2013 after leading the Crusaders to the Horizon League regular season title in his first year as head coach. Drew led Valpo to 22 victories in his rookie season at the reins, including a 14-4 mark in Horizon League play to capture the league regular season title by two games. He also guided the Crusaders to the Postseason NIT as the program earned a postseason berth for the 11th time in the last 17 seasons. Drew was honored as the Horizon

League Coach of the Year for his efforts on the bench, while he coached two First Team All-League selections in Kevin Van Wijk and Ryan Broekhoff, the latter of whom was named the league Player of the Year and an Honorable Mention All-American.

Valparaiso University director of athletics Mark LaBarbera announced at a press conference on the Valparaiso campus on May 17, 2011 that Drew had been hired as the 21st head coach in the history of the Crusader men's basketball program. Drew, the most decorated player in Crusader men's basketball history, spent the six seasons prior to his hiring as head coach as a member of the Valparaiso coaching staff, including the previous five years as associate head coach. Drew, who helped guide Valpo through their transition into a top-ten league in the Horizon League, became just the fourth new head coach of the Crusader men's basketball program in the last 31 years.

Drew joined the Valparaiso coaching staff prior to the 2005-2006 season, and over his six seasons on the bench as an assistant/associate helped lead the Crusaders to 102 victories. With Drew on the staff, Valpo moved into the Horizon League in 2007-2008 and returned to the postseason with a trip to the College Basketball Invitational, where it won its first-round game at Washington. In his final season as associate head coach, he helped guide the Crusaders to 23 wins and a postseason berth in the College Insider.com Tournament while receiving votes in the ESPN/USA Today Top 25 Coaches Poll for four consecutive weeks.

Over his tenure as a member of the Crusader coaching staff, Drew has coached 13 players who have gone on to play professional basketball overseas. He has helped coach Valparaiso as it has led the Horizon League in scoring twice, while the Crusaders paced the conference this past season in defensive field goal percentage in league play. Valparaiso also set the Horizon League single-season record for 3-pointers made (330) during the 2007-2008 season. Drew was recognized among the league's and nation's top assistant coaches by Hoop Scoop and Jeff Goodman of FoxSports.com and also has been named among the Top Recruiters of Chicago by the Chicago Sun-Times.

As a student-athlete, Drew cemented himself as the best player in Valparaiso men's basketball history. Drew, who arrived at Valpo after earning Indiana Mr. Basketball honors and being named Indiana Gatorade Player of the Year in 1994, began his career by garnering Mid-Continent Conference Newcomer of the Year and Mid-Con Tournament MVP honors as a freshman. Drew, a four time All-Conference honoree, shined during the conference tournaments, earning All-Tournament Team honors each of his four seasons and picking up three Mid-Continent Conference Tournament MVP awards. He was also twice decorated as Mid-Con Most Valuable Player, one of only four players to be so honored twice in their career. Drew's career culminated as a senior by being named a Third Team All-American by the Basketball Times.

In addition to his individual accolades, Drew led the Crusaders to four Mid-Continent Conference regular season championships, four tournament titles and three trips to the NCAA Tournament. Drew, the career leader in points (2,142), three-point field goals (364) and assists (626) at Valpo, etched his name into the American consciousness in 1998 when he hit "The Shot" in the Opening Round of the NCAA Tournament to beat Ole Miss. The play, in which Drew caught a tip pass from teammate Bill Jenkins off a full-court feed from Jamie Skyes, won Drew an ESPY award and gave Valpo its first NCAA Tournament win in school history, propelling the Crusaders to the Sweet Sixteen.

Drew also excelled internationally during his time on the court with the Crusaders, playing for the gold-medal winning Team USA at the World University Games in 1997. Following his collegiate career, Drew again made school history when the Houston Rockets drafted him with the 16th pick in the 1998 NBA Draft, the first time a Crusader had been chosen in the first round. Drew's NBA career lasted six seasons with the Rockets, Chicago Bulls, and Charlotte and New Orleans Hornets, with his best season coming in 2000-2001 when he started 41 games for the Bulls, averaging 6.3 points and 3.9 assists per game. A prolific shooter, Drew set a Hornet record when he connected on nine consecutive three-point attempts. Twice as a pro, he competed in the postseason, with Houston in 1999 and again in 2002 as a member of the Charlotte Hornets.

Over the course of his NBA career, Drew scored over 1,000 points and made 37% of his three-point attempts. In 1999, he was honored by the NBA with the Henry P. Iba Citizen Athlete Award for sportsmanship. Drew played alongside 12 NBA All-Stars during his time in the NBA, including three players who were named among the Top 50 NBA Players of All Time. He also played under a quintet of head coaches who have combined for five NBA Championship rings. Following his six seasons in the NBA, Drew played professionally overseas for a season, playing for Reggio Calabria (Italian Serie A) and Pamesa Valencia (Spanish Liga ACB) before returning to the States to join the Crusader coaching staff.

Drew is twice a member of the Valparaiso University Hall of Fame, as he was inducted as an individual in 2003 and as part of the 1997-1998 Sweet Sixteen team in 2009. He also has been honored as one of the 150 most influential people in Valparaiso University's 150 years.

Drew graduated from Valparaiso in 1998 with a degree in sports management and a minor in business. He and his wife Tara currently reside in Valparaiso.





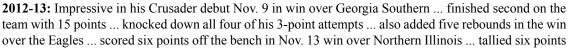
Contact: AARON LEAVITT Aaron.Leavitt@valpo.edu


Office: 219.464.6953 Cell: 219.476.6680 www.valpoathletics.com

Valpo Sports Media Relations Athletics-Recreation Center 1009 Union Street Valparaiso IN 46383

#2 Jordan Coleman

Guard * 6'4" * 185 lbs. * Junior North Hollywood, Calif. * Calabasas [Southwestern Illinois College/Hawai'i]





in six rebounds Nov. 15 at Nebraska ... threw down a trio of dunks en route to eight points on 4-of-6 shooting in Nov. 23 win over Chicago State ... scored four points, grabbed three rebounds and blocked a pair of shots in Dec. 5 win over IPFW ... posted six points, four rebounds and a pair of assists Dec. 17 at Oakland ... registered season-high four steals while also scoring eight points and grabbing three rebounds in win over Purdue Calumet Dec. 22 ... scored ten points off the bench to help in Dec. 29 win at Murray State ... tallied nine points and career-high eight rebounds in win over Cleveland State Jan. 4 ... matched season high with four made field goals, totaling nine points to go with four rebounds and two blocked shots in Feb. 5 win over UIC ... hit three field goals in just six minutes of action Feb. 23 in win over Eastern Kentucky.

Southwestern Illinois College: Played in 27 games as a sophomore at Southwestern Illinois Junior College last year ... an All-Conference honoree ... helped team to 21 victories ... finished second on the team with 10.2 points per game ... also averaged three rebounds and three assists per game.

Hawai'i: Appeared in two games off the bench for the Warriors in the 2010-2011 season.

Prep: Played at Calabasas High School (Calif.) ... averaged 19.8 points and 5.5 rebounds per game during senior season ... first-team All-California Interscholastic Federation honoree ... named Player of the Year by the Ventura County Coaches Association ... also named league MVP, as well as team MVP.

Personal: Jordan is the son of Jennifer Duren Coleman and Hugh and Tanya Coleman ... major is education ... born September 19, 1992.

CAREER HIGHS (at Valpo)		
Points	15, Georgia Southern (11/9/12)	
Rebounds	8, Cleveland State (1/4/13)	
Assists	2, three times (M.R. 2/1/13)	
Steals	4, Purdue Calumet (12/22/12)	
Blocks	2, twice (M.R. 2/5/13)	
FG Made	4, three times (M.R. 2/5/13)	
3PT Made	4, Georgia Southern (11/9/12)	
FT Made	4, twice (M.R. 1/30/13)	

2012-2013 SEASON HIGHS				
Points	15, Georgia Southern (11/9/12)			
Rebounds	8, Cleveland State (1/4/13)			
Assists	2, three times (M.R. 2/1/13)			
Steals	4, Purdue Calumet (12/22/12)			
Blocks	2, twice (M.R. 2/5/13)			
FG Made	4, three times (M.R. 2/5/13)			
3PT Made	4, Georgia Southern (11/9/12)			
FT Made	4, twice (M.R. 1/30/13)			



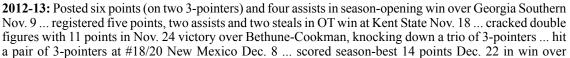
Men's Basketball Game Notes

Contact: AARON LEAVITT Aaron.Leavitt@valpo.edu

Office: 219.464.6953 Cell: 219.476.6680 www.valpoathletics.com Valpo Sports Media Relations Athletics-Recreation Center 1009 Union Street Valparaiso IN 46383

#3 Will Bogan

Guard * 6'1" * 175 lbs. * 5th/Senior Boise, Idaho * Vallivue [Ole Miss]





Purdue Calumet, knocking down four 3-pointers ... knocked down 5-of-6 from the floor, including three 3-pointers, in Jan. 4 win over Cleveland State ... matched career high with four assists while not committing a turnover Jan. 12 in win at Milwaukee ... knocked down a trio of 3-pointers in Jan. 19 win over Wright State ... tied for team-high honors with 12 points, hitting four 3-pointers, in Feb. 1 win against Milwaukee ... hit pair of 3-pointers and handed out three assists in win over UIC Feb. 5 ... canned three 3-pointers in 11-point effort at Cleveland State Feb. 9 ... set season highs with five triples and 15 points against Detroit Feb. 16 ... set new season best next time out Feb. 19 in win at Loyola, scoring 16 points, including three 3-pointers ... continued run of strong play with 13 points, including three 3-pointers, in Feb. 23 victory over Eastern Kentucky ... set new Valpo career high with five assists in Feb. 26 win over Youngstown State while also scoring 10 points.

2011-12: Played in 34 games, including 32 starting assignments ... averaged 7.2 points per game ... hit the second most three-point field goals (61) among Crusaders while boasting the team's top three-point field goal percentage (40.9) ... three-point percentage good for seventh in the Horizon League ... added 49 assists and 23 steals ... scored five points against Arizona in first career regular season game as a Crusader (Nov. 7) ... contributed a career-high 19 points to go along with a season-high four assists at Georgia Southern (Nov. 11) ... scored 12 points and grabbed four rebounds against IU Kokomo (Nov. 19) ... opened Horizon League play with an 11-point performance in a win against Butler ... (Dec. 3) ... scored 15 points to go along with four rebounds and four steals against IPFW (Dec. 7) ... posted 11 points in loss to Oakland (Dec. 17) ... scored 18 points, including 4-of-8 from three, against Northern Illinois (Dec. 20) ... registered 15 points in game with IUPUI (Dec. 23) ... scored a season-high and career-high 23 points at Detroit ... made a career-high seven three-pointers (Jan. 6) ... 11 points on 4-of-6 shooting against Youngstown State (Jan. 13) ... recorded nine points at home against Detroit (Feb. 2) ... nine points and three assists versus UIC (Feb. 14) ... 16-point effort against Loyola (Feb. 21) ... scored 14 points in regular season finale against Butler (Feb. 24) ... played all 40 minutes and scored six points in loss to Miami in the opening round of the NIT (March 14) ... named Valparaiso athletic department's Male Newcomer of the Year by SAAC.

Ole Miss: Appeared in 48 games over his three years ... made seven starts as a freshman in 2008-2009 ... averaged 2.3 points per game, including a career-high 16 points at Arkansas, and tied for third on the team with 44 assists as a freshman ... played in four games in 2009-2010 before suffering injury, for which he was granted a medical redshirt ... saw action in 14 games in 2010-11 for the Rebels ... was a member of the SEC Academic Honor Roll throughout his tenure.

Prep: A four-year letterwinner for the Falcons ... earned 5A State Player of the Year honors from the Idaho Statesman after averaging 16.7 points, 3.8 assists and 3.7 steals per game in his final season ... led Vallivue to Idaho 5A State championship as a senior ... set school record in 2007-2009 for most steals in a season ... named 5A South Idaho Player of the Year and an All-State First Team selection after helping Vallivue to the state consolation championship as a junior ... named team's Most Valuable Player and also served as team captain ... also earned two letters in tennis ... a member of National Honor Society ... played AAU basketball for Boise Elite ... made the Top

CAREER HIGHS (at Valpo) 23, at Detroit (1/6/12)

 Points
 23, at Detroit (1/6/12)

 Rebounds
 4, six times (M.R. 2/19/13)

 Assists
 5, Youngstown State (2/26/13)

 Steals
 4, at IPFW (12/7/11)

 Blocks
 1, three times (M.R. 2/19/13)

 FG Made
 8, twice (M.R. 1/6/12)

 3PT Made
 7, at Detroit (1/6/12)

 FT Made
 5, Butler (2/24/12)

20 "Best of the Best" All-Star Game at the Double Pump Elite Camp in 2006-2007.

Personal: Will is the son of Bill and Janelle Bogan ... working towards his MBA at Valpo after graduating from Ole Miss in three years with a bachelor's degree in managerial finance ... born September 6, 1989.

2012-2013 SEASON HIGHS

Points 16, at Loyola (2/19/13) 4, twice (M.R. 2/19/13) Rebounds Assists 5, Youngstown State (2/26/13) 3, twice (M.R. 2/19/13) Steals 1, at Loyola (2/19/13) **Blocks** FG Made 5, four times (M.R. 2/19/13) 5, Detroit (2/16/13) **3PT Made** 4, twice (M.R. 2/26/13) FT Made



Men's Basketball Game Notes

Contact: AARON LEAVITT Aaron.Leavitt@valpo.edu

Office: 219.464.6953 Cell: 219.476.6680 www.valpoathletics.com

Valpo Sports Media Relations Athletics-Recreation Center 1009 Union Street Valparaiso IN 46383

#4 LaVonte Dority

Guard * 6'1" * 200 lbs. * Junior Chicago, III. * Foreman [South Florida]

Valpo: Made his Crusader debut Dec. 15 at Missouri State after sitting out the first semester due to NCAA transfer regulations ... led all players in his Valpo debut, scoring 20 points (4-7 FG, 3-6 3PT, 9-10 FT) ... scored 12 of his points against the Bears, including 7-8 from the free throw line, after starting the second half ... led Crusaders in his second Valpo game as well, scoring 14 points Dec. 17 at Oakland ... earned first



Crusader start Dec. 20 against IUPUI ... posted seven points and four assists in the win over the Jaguars ... paced all players with 19 points in Dec. 22 win over Purdue Calumet ... hit season-best 10 free throws on 12 attempts against the Peregrines ... also led all players with four assists versus PUC ... perfect 8-for-8 from foul line en route to 10 points Jan. 2 against Loyola ... scored nine points off the bench in Jan. 4 win over Cleveland State. ... returned to hometown of Chicago with 18-point, four-assist performance in win at UIC Jan. 9 ... chipped in 10 points off the bench, including eight in the first half, in Jan. 12 win at Milwaukee ... recorded nine points and four assists in Jan. 17 win at Detroit ... tallied 13 points in Jan. 30 game at Youngstown State ... set season high with five assists and also totaled nine points in Feb. 1 win over Milwaukee ... hit three 3-pointers en route to 13 points in win over UIC Feb. 5 ... went 4-of-5 from the field en route to nine points in win at Loyola Feb. 19 ... totaled 12 points in Feb. 23 win over Eastern Kentucky.

South Florida: Played in nine games, including seven starting assignments, in 2011-2012 before deciding to transfer ... averaged three points per game ... shot 45.5 percent from three-point range ... six-point, three-rebound effort against Florida Southern (Nov. 16) ... scored career-high eight points in 16 minutes against Georgia Southern (Nov. 23) ... appeared in 26 games off the bench for the Bulls as a freshman ... tallied season-high seven points against Liberty (Nov. 23) ... hauled in three rebounds against Texas Tech (Nov. 27) ... handed out four assists against Notre Dame (Feb. 12).

Prep: A product of Edwin G. Foreman High School in Chicago ... averaged 20 points, six assists and 4.8 rebounds ... earned First Team All-City honors, as well as All-Conference and All-State accolades ... helped the Hornets finish 19-7 in the Chicago Public League ... rated by ESPN as one of the top 50 point guards in the country ... played AAU with Illinois Heat and Chicago Elite.

Personal: LaVonte is the son of Lorenzo James and Toya Dority ... major is communication ... born October 28, 1991.

CAREER HIGHS (at Valpo)		
Points	20, at Missouri State (12/15/12)	
Rebounds	3, twice (M.R. 1/30/13)	
Assists	5, Milwaukee (2/1/13)	
Steals	2, four times (M.R. 12/29/12)	
Blocks	1, twice (M.R. 1/2/13)	
FG Made	6, at UIC (1/9/13)	
3PT Made	3, twice (M.R. 1/9/13)	
FT Made	10, Purdue Calumet (12/22/12)	

2012-2013 SEASON HIGHS				
Points	20, at Missouri State (12/15/12)			
Rebounds	3, twice (M.R. 1/30/13)			
Assists	5, Milwaukee (2/1/13)			
Steals	2, four times (M.R. 12/29/12)			
Blocks	1, twice (M.R. 1/2/13)			
FG Made	6, at UIC (1/9/13)			
3PT Made	3, three times (M.R. 2/5/13)			
FT Made	10, Purdue Calumet (12/22/12)			



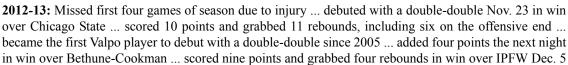
Men's Basketball Game Notes

Contact: AARON LEAVITT Aaron.Leavitt@valpo.edu Office: 219.464.6953 Cell: 219.476.6680 www.valpoathletics.com

Valpo Sports Media Relations Athletics-Recreation Center 1009 Union Street Valparaiso IN 46383

#5 Bobby Capobianco

Forward * 6'10" * 245 lbs. * Senior/Junior Loveland, Ohio * Loveland [Indiana]





... matched career high with 10 points in win at Missouri State Dec. 15 ... started the second half against the Bears ... narrowly missed a double-double Dec. 17 at Oakland, posting nine points and nine rebounds ... hit the first two 3-pointers of his Valpo career against the Grizzlies ... went 4-6 from the floor for 10 points Dec. 20 in win over IUPUI ... also grabbed seven rebounds, including five on the offensive glass, against the Jaguars ... made first start in a Crusader uniform Dec. 22 against Purdue Calumet ... tallied four points and seven rebounds in the win over the Peregrines ... came off bench with seven points and six rebounds in Dec. 29 win at Murray State ... scored six points in Jan. 4 win over Cleveland State ... tallied six points and six rebounds in win at UIC Jan. 9 ... totaled six points and five rebounds (four offensive) in just nine minutes in win at Detroit Jan. 17 ... scored seven points and pulled down five rebounds in Jan. 23 win over Green Bay ... approached double-double in Feb. 1 win over Milwaukee, tallying eight points and team-high nine rebounds ... also blocked a pair of shots against the Panthers ... nearly registered a triple-double off the bench in Feb. 5 win over UIC, finishing the night with 10 points, nine rebounds and nine assists ... the nine helpers surpassed his season total of eight assists through his first 19 games ... became the first player to put up a 10/9/9 line or better off the bench in Division I since March 2008 ... scored season-high 13 points in just 13 minutes off the bench Feb. 9 in win at Cleveland State ... grabbed seven rebounds and tallied season-best three steals at Wright State Feb. 12 ... hit all three of his field goal attempts in six-point, four-rebound effort in Feb. 19 win at Loyola ... posted seven points (3-3 FG) and four rebounds in Feb. 26 victory over Youngstown State.

2011-12: Sat out last season in accordance with NCAA transfer regulations ... has two years of eligibility remaining ... spent summer of 2012 traveling with U.S. Eagles men's basketball team on a tour of East Asia, averaging 17 points and nine rebounds per game.

Indiana: Appeared in 57 games over two seasons with the Hoosiers ... made five starts for IU as a freshman ... totaled 96 points and 112 rebounds over his two years ... set a career high as a freshman with eight points against Northwestern ... pulled down 10 rebounds in win over George Mason ... an All-Big Ten Academic Team selection

Prep: A four-year letterwinner with the Tigers ... earned a top-100 ranking in the Class of 2009 from ESPN.com ... finished prep career as Loveland's all-time leading scorer, rebounder and shot blocker ... named league Player of the Year as a senior ... averaged a double-double in each of his final three seasons ... played in the Ohio North/South All-Star game ... also chosen to participate in the NBA Players Association camp ... played AAU for prestigious Indiana Elite program, which was the national runner-up in 2008.

Personal: Bobby is the son of Bob and Barbara Capobianco ... major is communication ... born October 22, 1990.

CAREER HIGHS (at Valpo)		
Points	13, at Cleveland State (2/9/13)	
Rebounds	11, Chicago State (11/23/12)	
Assists	9, UIC (2/5/13)	
Steals	3, at Wright State (2/12/13)	
Blocks	2, twice (M.R. 2/1/13)	
FG Made	4, four times (M.R. 2/9/13)	
3PT Made	2, at Oakland (12/17/12)	
FT Made	5, at Cleveland State (2/9/13)	

2012-2013 SEASON HIGHS		
Points	13, at Cleveland State (2/9/13)	
Rebounds	11, Chicago State (11/23/12)	
Assists	9, UIC (2/5/13)	
Steals	3, at Wright State (2/12/13)	
Blocks	2, twice (M.R. 2/1/13)	
FG Made	4, four times (M.R. 2/9/13)	
3PT Made	2, at Oakland (12/17/12)	
FT Made	5, at Cleveland State (2/9/13)	





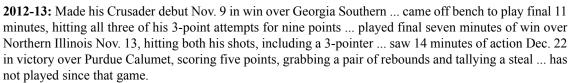
Contact: AARON LEAVITT Aaron.Leavitt@valpo.edu

Office: 219.464.6953 **Cell:** 219.476.6680 www.valpoathletics.com

Valpo Sports Media Relations Athletics-Recreation Center 1009 Union Street Valparaiso IN 46383

#10 Alex Rossi

Guard * 6'5" * 200 lbs. * Junior/Soph. Winnetka, III. * New Trier [California]





2011-12 [California]: Came off the bench to play in three games, totaling 16 minutes ... played four minutes and scored two points against Utah (Jan. 14) ... hit a three-pointer in seven minutes against Arizona State (Feb. 4) ... played five minutes against USC (Feb. 9).

2010-11 [California]: Sat out the 2010-2011 season at Cal as a medical redshirt.

Prep: Named the Central Suburban League Player of the Year at New Trier High School ... second team all-state as a senior ... honorable mention all-state as a junior ...played football and baseball ... competed on the AAU Rising Stars club team.

Personal: Alex is the son of Bill and Lee Ann Rossi ... major is finance ... born Sept. 19, 1991.

CAREER HIGHS (at Valpo)	
Points	9, Georgia Southern (11/9/12)
Rebounds	2, Purdue Calumet (12/22/12)
Assists	1, Northern Illinois (11/13/12)
Steals	1, Purdue Calumet (12/22/12)
Blocks	None
FG Made	3, Georgia Southern (11/9/12)
3PT Made	3, Georgia Southern (11/9/12)
FT Made	None

2012-2013 SEASON HIGHS	
Points	9, Georgia Southern (11/9/12)
Rebounds	2, Purdue Calumet (12/22/12)
Assists	1, Northern Illinois (11/13/12)
Steals	1, Purdue Calumet (12/22/12)
Blocks	None
FG Made	3, Georgia Southern (11/9/12)
3PT Made	3, Georgia Southern (11/9/12)
FT Made	None

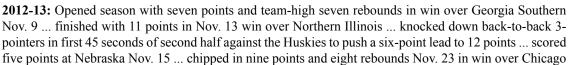


Men's Basketball Game Notes

Contact: AARON LEAVITT Aaron.Leavitt@valpo.edu Office: 219.464.6953 Cell: 219.476.6680 www.valpoathletics.com Valpo Sports Media Relations Athletics-Recreation Center 1009 Union Street Valparaiso IN 46383

#12 Ben Boggs

Guard * 6'4" * 185 lbs. * Senior Roanoke, Va. * Hidden Valley [Virginia Tech]





State ... tallied eight points in Nov. 24 victory over Bethune-Cookman ... scored six points and shut down IPFW leading scorer Frank Gaines defensively in second half of Dec. 5 win ... was a perfect 5-of-5 from the floor, including a 3-pointer, for 11 points Dec. 17 at Oakland ... scored season-high 12 points Dec. 20 in victory over IUPUI ... matched season high the next time out as well, again scoring 12 points Dec. 22 in win over Purdue Calumet ... scored five points over two possessions with under six minutes to play to give Valpo the lead for good in Dec. 29 win at Murray State ... sat out Jan. 4 game vs. Cleveland State due to injury, his first DNP since becoming eligible 10 games into the 2011-12 season ... after sitting out first half Jan. 9 at UIC, played seven second-half minutes, scoring a basket in the final 30 seconds to help secure the win ... scored six points and grabbed four rebounds Jan. 30 at Youngstown State ... scored 10 points in first six minutes en route to matching season high with 12 points in return to starting lineup in win over Milwaukee Feb. 1 ... tallied seven first-half points in Feb. 19 win at Loyola ... went 4-of-5 from the floor, including a pair of 3-pointers, in 10-point perfornace against Eastern Kentucky Feb. 23 ... also grabbed seven rebounds against the Colonels.

2011-12: Sat out first semester due to NCAA transfer regulations ... debuted Dec. 17 against Oakland ... eventually played in 24 games, starting each of the Crusaders' last 20 contests ... averaged 4.5 points and 3.2 rebounds per game ... shot over 80% from the free throw line ... scored seven points in his Valpo debut against the Grizzlies ... tallied six points each in games at IUPUI (Dec. 23) and versus Green Bay (Dec. 31) ... pulled down season-best eight rebounds in win over Youngstown State (Jan. 13) ... registered first double-digit scoring game at Loyola (Jan. 19), shooting 5-of-6 from floor ... hit all three of his 3-point attempts against the Ramblers ... posted season-high 17 points to go with seven rebounds at Green Bay (Jan. 26) ... was a perfect 5-for-5 from behind the arc and 6-for-7 overall ... tallied eight points and six rebounds at Milwaukee (Jan. 28) ... pulled down six rebounds against Wright State (Feb. 4) and at Loyola Marymount (Feb. 17) ... scored 11 points, including hitting all seven of his free throw attempts, in regular season finale win over Butler (Feb. 24) ... named to the Horizon League Academic Honor Roll ... member of the NABC Honors Court.

Virginia Tech: Appeared in 25 games off the bench for the Hokies as a freshman ... played in four games last season before transferring at the semester break ... totaled 61 points and 35 rebounds for Virginia Tech ... an ACC All-Academic Team selection.

Prep: A three-year letterwinner for the Titans ... ranked as high as the No. 26 shooting guard nationally in his class by ESPN.com ... First Team All-State, All-Region and All-District selection as a sophomore and a junior ... also named Metro Player of the Year and Roanoke Times Timesland Player of the Year in 2008 as a junior ... missed senior season due to injury ... ended career as a 1,000-point scorer ... played AAU basketball for East Coast Fusion.

CAREER HIGHS (at Valpo)	
Points	17, at Green Bay (1/26/12)
Rebounds	8, twice (M.R. 11/23/12)
Assists	4, at Cleveland State (2/9/12)
Steals	2, four times (M.R. 2/1/13)
Blocks	1, three times (M.R. 2/16/13)
FG Made	6, at Green Bay (1/26/12)
3PT Made	5, at Green Bay (1/26/12)
FT Made	7, Butler (2/24/12)

Personal: Ben is the son of John and Sherry Boggs ... earned bachelor's degree in sports management in spring of 2012 ... currently working towards master's in sports administration ... born July 12, 1990.

2012-2013 SEASON HIGHS	
Points	12, three times (M.R. 2/1/13)
Rebounds	8, Chicago State (11/23/12)
Assists	2, four times (M.R. 2/12/13)
Steals	2, twice (M.R. 2/1/13)
Blocks	1, Detroit (2/16/13)
FG Made	5, three times (M.R. 2/1/13)
3PT Made	3, Northern Illinois (11/13/12)
FT Made	4, twice (M.R. 12/29/12)



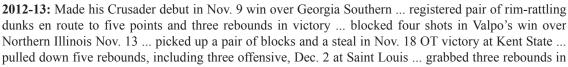
Men's Basketball Game Notes

Contact: AARON LEAVITT Aaron.Leavitt@valpo.edu Office: 219.464.6953 Cell: 219.476.6680 www.valpoathletics.com

Valpo Sports Media Relations Athletics-Recreation Center 1009 Union Street Valparaiso IN 46383

#14 Vashil Fernandez

Forward * 6'10" * 240 lbs. * Sophomore Kingston, Jamaica/Princeton Day [Md.] Academy





just six minutes of play in Dec. 5 win over IPFW ... grabbed season-high six rebounds and also blocked a pair of shots Dec. 22 in win over Purdue Calumet ... chipped in two points and two rebounds Jan. 4 in win over Cleveland State ... threw down dunk while being fouled en route to four points in Jan. 12 win at Milwaukee ... scored season-high six points, including a pair of dunks, and blocked two shots Feb. 1 in win over Milwaukee ... tallied two points, two rebounds and two blocks in Feb. 5 rout of UIC ... hit only field goal attempt and tied season high with six rebounds in 10 minutes of work in win over Eastern Kentucky Feb. 23.

International: Made his senior international debut for Jamaica at the 2012 FIBA Men's Central American and Caribbean Basketball Championship (Centrobasket) ... debuted in win over U.S. Virgin Islands, grabbing a rebound in two minutes of action ... played three minutes and pulled down a board in bronze medal win against Panama, Jamaica's top-ever finish at the tournament.

2011-12: Sat out his first season at Valparaiso.

Prep: Concluded high school career last season at Princeton Day Academy in Maryland ... came on strong later in the season, posting a double-double over the second half of the year while also registering nearly five blocks per game ... helped Princeton Day to National Christian Schools Athletics Association (NCSAA) regional title ... previously played at Calabar H.S. in Jamaica ... averaged nearly a triple-double in points, rebounds and blocked shots ... led conference during 2009-2010 season in both rebounds and blocked shots ... one of the founding players of the Jamaica Basketball Academy ... academically, ranked first in class in both 2008-2009 and 2009-2010.

Personal: Vashil is the son of Sophia Green ... major is international business ... born January 16, 1992.

CAREER HIGHS	
Points	6, Milwaukee (2/1/13)
Rebounds	6, Purdue Calumet (12/22/12)
Assists	1, four times (M.R. 12/5/12)
Steals	1, twice (M.R. 11/18/12)
Blocks	4, Northern Illinois (11/13/12)
FG Made	3, Milwaukee (2/1/13)
3PT Made	None
FT Made	2, IPFW (12/5/12)

2012-2013 SEASON HIGHS	
Points	6, Milwaukee (2/1/13)
Rebounds	6, twice (M.R. 2/23/13)
Assists	1, four times (M.R. 12/5/12)
Steals	1, twice (M.R. 11/18/12)
Blocks	4, Northern Illinois (11/13/12)
FG Made	3, Milwaukee (2/1/13)
3PT Made	None
FT Made	2. IPFW (12/5/12)



Men's Basketball Game Notes

Contact: AARON LEAVITT Aaron.Leavitt@valpo.edu

Office: 219.464.6953 Cell: 219.476.6680 www.valpoathletics.com

Valpo Sports Media Relations Athletics-Recreation Center 1009 Union Street Valparaiso IN 46383

#15 Erik Buggs

Guard * 5'11" * 160 lbs. * 5th/Senior Memphis, Tenn. * Mitchell





with seven FTs and went 4-4 from the floor en route to 15 points in OT win at Kent State Nov. 18 ... 15 points marked the most since his third career game ... tallied six assists, four rebounds and four points in Nov. 23 win over Chicago State ... scored seven points and handed out three assists without a turnover in 32 minutes of action against IPFW Dec. 5 ... dished out six assists Dec. 8 at #18/20 New Mexico ... came off the bench in Dec. 20 win over IUPUI, breaking a string of 70 consecutive starts ... scored eight points in the win over the Jaguars ... tallied nine points and a pair of steals Jan. 2 versus Loyola ... matched career best with four steals to go with five points and three assists Jan. 4 in win over Cleveland State ... posted four rebounds, four assists and three steals in Jan. 12 win at Milwaukee ... tallied eight points, five rebounds and six assists in comeback win at Detroit Jan. 17 ... picked up last two of his assists within the final two minutes as part of game-ending 12-0 run ... set new career high with six steals while also tallying nine points and five assists in Jan. 23 win over Green Bay ... had seven points, an assist and three steals before the first media timeout against the Phoenix ... set season high with five made field goals, scoring 10 points, Jan. 30 at Youngstown State ... tallied eight points, including first career dunk, in Feb. 1 win over Milwaukee ... scored in double figures, tallying 10 points on 2-2 from the field and 6-6 from the foul line, in Feb. 5 win over UIC ... hit five baskets en route to 11 points and team-high eight assists in win at Cleveland State Feb. 9 ... tied career high with six field goals for 12 points Feb. 16 against Detroit ... totaled eight points, four rebounds and four assists Feb. 19 in win at Loyola ... scored six points and handed out five assists Feb. 23 in win over Eastern Kentucky.

2011-12: One of two players to start all 34 games for the Brown and Gold ... led the Crusaders with 103 assists ... finished tenth in the Horizon League averaging three per game ... boasted seventh best assist to turnover ratio (1.4) in the Horizon League ... added 40 steals (1.2/game), placing him tenth in the Horizon League ... scored six points and snatched five rebounds in season-opening loss to Arizona (Nov. 7) ... posted nine points and two steals against Georgia Southern (Nov. 11) ... added six points and five rebounds against IU-Kokomo (Nov. 19) ... registered a season-high 13 points in overtime triumph against Butler (Dec. 3) ... contributed five rebounds, a season-high six assists and three steals versus Northern Illinois (Dec. 20) ... tallied 12 points and four assists against Milwaukee (Dec. 29) ... hit game-winning coast-to-coast layup at the buzzer to clip Detroit 73-71 (Jan. 6) ... matched a season high with six assists against Youngstown State (Jan. 13) ... posted six rebounds and five assists at Loyola (Jan. 19) ... eight points and a season-high seven rebounds at Cleveland State (Feb. 9) ... scored nine points in regular season finale against Butler (Feb. 24) ... produced 11 points and three rebounds in win against Butler in semifinal action of the Horizon League Championships (March 3).

2010-11: Appeared in all 35 games as a redshirt sophomore for the Crusaders, starting 34 times ... averaged 2.8 points, 2.4 rebounds and a team-best 3.1 assists per game ... ranked ninth in the Horizon League in assists and fifth in assist/turnover ratio (1.88) ... tied for team-high honors with six assists and grabbed four rebounds in season opener Nov. 12 against IU Northwest ... pulled down six rebounds and handed out five assists in win over PNC Nov. 18 ... hit first three field goals of season in seven-point effort in win over Texas A&M-CC Nov. 27 ... handed out 12 assists over Lou Henson Award Tournament Dec. 20-21 ... dished out five helpers in win over Eastern Michigan ... set new season high with seven assists in championship game at Oakland Dec. 21 ... also matched season high with seven points against the Grizzlies ... grabbed a career-best eight rebounds in win over Ball State Dec. 28, leading all players ... chipped in season-best seven points and four assists as well against the Cardinals ... matched season high with seven points at Youngstown State in Feb. 5 win ... also grabbed five rebounds against the Penguins while not committing a turnover ... registered six assists against no turnovers in 32 minutes Feb. 21 at Green Bay ... matched season high with seven points and handed out six assists in Feb. 26 win against UIC ... scored all seven of his points in first half of HL quarterfinal win over Detroit Mar. 4 ... added five assists while committing just one turnover against the Titans ... scored season-best eight points in HL semifinal Mar. 5 at Milwaukee while also chipping in four assists.

2009-10: Played in just six games in 2009-2010 for the Crusaders before shutting down for the season due to injury ... awarded a medical redshirt and has three years of eligibility remaining ... scored season-high five points against IU South Bend Nov. 19 ... also came up with three assists and two steals versus IUSB ... grabbed season-best three rebounds in start against Arkansas-Fort Smith Nov. 29 ... tallied four assists versus Troy Nov. 28.

2008-09: Appeared in 29 games for the Crusaders during his freshman campaign ... started 23 times, including each of the first eight games of his career ... kicked off career with three straight double-figure scoring efforts, the first Crusader to do so in over a decade ... opened season with 13-point effort on 6-of-10 shooting in win over Marian Nov. 15 ... scored 11 points, including season-best four free throws, in victory over UCF Nov. 18 ... also registered three steals in win over the Knights ... led Valpo with season-best 16 points against San Diego Nov. 21 ... hit 6-of-10 shots from the field and 3-of-4 from behind the 3-point arc against the Toreros ... posted season-high eight assists Dec. 22 at UCF ... scored ten points on 4-of-5 shooting and hit both of his 3-point attempts in victory over North Park Dec. 30 ... also dished out five assists against the Vikings ... connected on 6-of-10 shots from the field for 14 points in win over Milwaukee Jan. 22 ... also pulled down a season-high seven rebounds versus the Panthers ... handed out five assists at Detroit Feb. 7 ... came up with three steals in winning effort against Loyola Feb. 13 ... hit all three of his shots from the field, scoring ten points and also tallying three steals against Youngstown State Feb. 28.

Prep: Earned four letters in basketball, playing senior season at Mitchell after spending first three years at White Station H.S. ... a McDonald's All-American nominee ... earned All-State honors as a senior ... also was a Tennessee All-Star and Memphis All-Star selection during season at Mitchell ... helped Tigers to berth in state championship game with a 30-5 record ... named region MVP as a junior while playing for White Station ... earned All-District 16 and All-Region 16 AA honors in each of his four seasons

CAREER HIGHS	
Points	16, vs. San Diego (11/21/08)
Rebounds	8, Ball St. (12/28/10)
Assists	9, Georgia Southern (11/9/12)
Steals	6, Green Bay (1/23/13)
Blocks	1, 18 times (M.R. 2/26/13)
FG Made	6, five times (M.R. 2/16/13)
3PT Made	3, vs. San Diego (11/21/08)
FT Made	7, at Kent State (11/18/12)

of varsity basketball ... team captain as a senior ... also ran track and field and played football ... earned First Tennessee Academic All-Star accolades ... a member of National Honor Society.

Personal: Erik is the son of Steven and Katheryn Buggs ... has one daughter, Kyleigh ... graduated with bachelor's in sports management in spring of 2012 ... working towards master's in sports media ... born January 30, 1990.

2012-2013 SEASON HIGHS	
Points	15, at Kent State (11/18/12)
Rebounds	5, at Detroit (1/17/13)
Assists	9, Georgia Southern (11/9/12)
Steals	6, Green Bay (1/23/13)
Blocks	1, seven times (M.R. 2/26/13)
FG Made	6, Detroit (2/16/13)
3PT Made	1, six times (M.R. 2/26/13)
FT Made	7, at Kent State (11/18/12)



Men's Basketball Game Notes

Contact: AARON LEAVITT Aaron.Leavitt@valpo.edu

Office: 219.464.6953 Cell: 219.476.6680 www.valpoathletics.com

Valpo Sports Media Relations Athletics-Recreation Center 1009 Union Street Valparaiso IN 46383

#23 Matt Kenney

Guard * 6'4" * 205 lbs. * Senior Mooresville, Ind. * Mooresville





... ended game 6-of-8 from the field ... tallied six rebounds and three assists Nov. 15 at Nebraska ... went for 16 points, six rebounds and five assists off the bench Nov. 18 in OT win at Kent State ... matched career high with seven assists while not committing a turnover in Nov. 23 win over Chicago State ... grabbed six rebounds in win over Bethune-Cookman Nov. 24 ... hit a pair of 3-pointers en route to tying for team-high honors with 10 points Dec. 2 at Saint Louis ... inserted into starting lineup for first time this season Dec. 20 against IUPUI ... responded with 15 points, six assists and four rebounds in the win over the Jaguars ... handed out team-high four assists in Dec. 22 win at Murray State ... led Crusaders with 14 points in Jan. 4 win over Cleveland State ... hit four late free throws to secure Jan. 9 win at UIC ... tallied 11 points, five rebounds, three assists and three blocked shots Jan. 12 in win at Milwaukee ... knocked down a pair of key late 3-pointers to help spur come-from-behind win at Detroit Jan. 17 ... ended the night with 12 points, hitting 4-of-5 from 3-point range, to go with four rebounds and four assists ... posted near-season highs across the board with 15 points, four rebounds and six assists in Jan. 19 win over Wright State ... made it four straight games in double figures with 10 points in win over Green Bay Jan. 23 ... also pulled down a season-high nine rebounds against the Phoenix ... did not play Feb. 1 versus Milwaukee ... returned to action off the bench Feb. 5 in win over UIC, recording nine points, five rebounds and five assists ... scored 15 points off the bench in Feb. 12 win at Wright State, including key basket with 42 seconds to play ... also added five rebounds and three assists against the Raiders ... set new season high with 18 points on 6-of-8 shooting, including four 3-pointers, Feb. 16 against Detroit ... continued strong stretch of play with 14 points and five assists in Feb. 19 win at Loyola.

2011-12: Played in 33 games as a junior, earning 14 starting assignments ... started the first 14 games he appeared in ... led team with 27 blocks on the season ... averaged 2011-12: Played in 33 games as a junior, earning 14 starting assignments ... started the first 14 games he appeared in ... led team with 27 blocks on the season ... averaged 7.3 points and 4.5 rebounds per game... shot 48.6 percent from the field ... third on the team with 35 steals, just over one per contest ... contributed 12-point, five-rebound effort against Georgia Southern (Nov. 11) ... added seven points and seven rebounds against Holy Cross (Nov. 14) ... near double-double (11 points, nine rebounds) against Akron ... also added five assists against the Zips (Nov. 18) ... turned in 10 points against IU-Kokomo (Nov. 19) ... scored nine points to go along with four rebounds and four assists against Duquesne (Nov. 20) ... tallied seven points and four rebounds to kick off Horizon League play at Butler ... connected on three-point play with 32 seconds remaining in overtime to trigger win against the Bulldogs (Dec. 3) ... scored 13 points on 5-of-10 shooting against IPFW (Dec. 7) ... produced 12 points and four boards versus Bowling Green (Dec. 10) ... added seven points, eight rebounds and matched career-high with seven assists against Oakland (Dec. 17) ... posted nine points and two steals at Northern Illinois (Dec. 20) ... balanced effort against IUPUI ... nine points, five boards, six assists and a season-high four steals (Dec. 23) ... four points and nine rebounds versus Milwaukee (Dec. 29) ... came off the bench to score a season-high 21 points against Green Bay (Dec. 31) ... near double-double with 10 points and nine rebounds against Cleveland State (Jan. 15) ... matched a career high with four blocks at UIC (Jan. 21) ... registered 11 points and four assists versus Wright State (Feb. 4) ... scored 14 points to go along with seven rebounds, five assists and two blocks against UIC (Feb. 14) ... eight-point, six-rebound effort against Loyola (Feb. 21) ... scored seven points and grabbed 10 rebounds in the Horizon League Championship title game (March 6).

2010-11: Appeared in 32 games in his sophomore year at Valpo, starting three times ... averaged 6.0 points, 3.9 rebounds and 2.4 assists per game ... increased averages to 7.6 ppg and 4.7 rpg in Horizon League play ... scored eight points and grabbed six defensive rebounds in season-opening win over IU Northwest Nov. 12 ... connected on 4-of-4 from the field en route to 11 points against PNC Nov. 18 ... matched season high with 11 points, including perfect 4-of-4 effort from the foul line, Nov. 26 against Northern Colorado ... set new season highs with 16 points and eight rebounds in 21 minutes off the bench Jan. 16 at Detroit ... took advantage of second start of the year, tallying 11 points, six rebounds and tying season high with five assists in Jan. 21 win over Milwaukee ... tied his career high with five steals against Green Bay Jan. 23 ... also posted 13 points, seven rebounds and four assists versus the Phoenix ... matched season-best with 16 points against Butler Jan. 29 ... played 30 minutes off the bench Feb. 3 at Cleveland State, going for six points, eight rebounds and six assists ... set new season high for assists and tied career best in rebounds against the Vikings ... reached double figures for fifth time in six games with 10 points in win at Youngstown State Feb. 5 ... paced the Crusaders with seven rebounds Feb. 16 at Milwaukee ... posted six boards and a career-high tying seven assists Feb. 21 at Green Bay ... scored eight points, grabbed seven rebounds and dished out four assists in win over Detroit Mar. 4 in HI quarterfinal action. HL quarterfinal action.

2009-10: Saw action in all 32 games as a rookie with the Crusaders, starting on five occasions ... averaged 5.3 ppg, 2.3 rpg and 2.3 apg as a freshman ... increased averages to 13.2 ppg, 4.8 rpg and 3.0 apg in final five games of season ... scored in double figures five times during rookie campaign ... had a monster game in win over Loyola Feb. 17, hitting on 9-of-13 from the floor, including 3-of-5 from behind the 3-point line, and 6-of-7 from the free throw stripe for career-high 27 points ... also grabbed six rebounds against the Ramblers ... effort against Loyola came one game after then-season best 15 points at Youngstown State Feb. 13 ... had perhaps best all-around effort of freshman year against the Penguins, also tallying season bests of eight rebounds and five steals along with five assists ... scored 11 points Nov. 28 versus Troy, Jan. 31 at Green Bay (on 4-of-4 shooting) and Feb. 20 at Bowling Green ... registered career-high seven assists in win over Arkansas-Fort Smith Nov. 29 ... blocked season-best four shots in winning effort over Detroit Feb. 6 ... scored 10 points on 4-of-5 shooting in New Year's Eve win over Milwaukee ... grabbed six rebounds and dished out four assists in win over UIC Feb. 8.

Prep: A three-year letterwinner for the Pioneers ... named an Indiana All-Star following his senior year ... scored 19 points over the two-game series against the Kentucky All-Stars ... named conference Player of the Year as a senior while also earning All-State accolades ... received Indiana Top 40 honors ... also named the Metro-West Player

CAREER HIGHS	
Points	27, Loyola (2/17/10)
Rebounds	10, Detroit (3/6/12)
Assists	7, three times (M.R. 11/23/12)
Steals	5, twice (M.R. 1/23/11)
Blocks	4, twice (M.R. 1/21/12)
FG Made	9, Loyola (2/17/10)
3PT Made	4, three times (M.R. 2/16/13)
FT Made	6, twice (M.R. 1/16/11)

of the Year ... appeared in North/South All-Star Game as well as Hickory Husker All-Star Game ... finished his prep career as a member of Mooresville's 1,000 point club ... also earned two letters in football ... named to All-State and All-Conference squads on the gridiron as a junior.

Personal: Matt is the son of Kevin and Bonnie Kenney ... sister Lauren played for the Crusader women's basketball team ... major is sports management ... born January

2012-2013 SEASON HIGHS	
Points	18, Detroit (2/16/13)
Rebounds	9, Green Bay (1/23/13)
Assists	7, Chicago State (11/23/12)
Steals	2, three times (M.R. 2/5/13)
Blocks	3, at Milwaukee (1/12/13)
FG Made	6, four times (M.R. 2/16/13)
3PT Made	4, twice (M.R. 2/16/13)
FT Made	5, Wright State (1/19/13)



Men's Basketball Game Notes

Contact: AARON LEAVITT Aaron.Leavitt@valpo.edu

Office: 219.464.6953 Cell: 219.476.6680 www.valpoathletics.com Valpo Sports Media Relations Athletics-Recreation Center 1009 Union Street Valparaiso IN 46383

#45 Ryan Broekhoff

Forward * 6'7" * 215 lbs. * Senior Frankston, Victoria, Australia * Australian Institute of Sport

A preseason First Team All-Horizon League selection entering his senior year.



2012-13; Opened season with efficient performance in Nov, 9 win over Georgia Southern ... scored 14 points on 4-5 FG (2-3 3PT) and 4-4 FT ... scored 16 of Valpo's 23 first-half points in 69-46 win over Northern Illinois Nov. 13 ... ended the night with 20 points and 13 rebounds, reaching a double-double just 24:32 into the game ... led Crusaders with 10 rebounds at Nebraska Nov. 15 ... scored 15 points in OT win at Kent State Nov. 18 ... scored 15 points in Nov. 23 win over Chicago State ... matched career high in the first half alone Nov. 24 in win over Bethune-Cookman, scoring 26 points in the first 20 minutes ... ended the night with a career-best 30 points (8-11 FG, 3-5 3PT, 11-11 FT) to go with seven rebounds. Iled Valpo with 21 points, nine rebounds and four assists in Dec. 5 win over IPFW ... paced all players with 24 points, including a season-high five 3-pointers, and double-double of season Dec. 17 at Oakland (10 pts, 10 reb) ... led Crusaders with 17 points and nine rebounds in win over IUPUI Dec. 20 ... sat out Dec. 22 game against Purdue Calumet ... returned to action Dec. 29 at Murray State with team-high 18 points and eight rebounds in winning effort ... totaled 15 points, seven rebounds and four assists Jan. Z versus Loyola ... picked up third double-double of the year in Jan. 4 win over Cleveland State (10 pts, 12 reb) ... followed up with another double-double Jan. 9 in win at UIC, leading the Crusaders with 21 points and 10 rebounds ... made it three straight double-doubles Jan. 12 in win at Milwaukee with 26 points and 10 rebounds ... hit a career-high 7 triples at Milwaukee, the first of which came four seconds to 14 points and 10 rebounds in the field, including 7-9 from behind the arc ... are up with steal and hit two free throws with 17 seconds to play to give Crusaders the lead in 89-88 come-from-behind win at Detroit Jan. 17 ... ended the night with 18 points, nine rebounds, five assists, three steals and two blocks ... picked up another double-double in Jan. 19 comeback win over Wight

Summer 2012: One of 25 players on the 2012 Australian Boomers basketball squad ... one of 12 Australian players to be named to the Australian Boomers squad which faced China in the YouYi Games series ... saw 23 minutes of action over the three games in the series, making his senior international debut while scoring four points and grabbing a pair of rebounds ... invited to the Melbourne training camp for the Farewell Series against Greece ... was one of 15 finalists for a spot on the 12-player team which represented Australia in the 2012 Olympic Games.

2011-12: Named Horizon League Player of the Year after being tabbed a preseason Second Team All-Horizon League selection ... received Honorable Mention All-American accolades from the Associated Press ... started all 34 games for the Crusaders ... led team with 14.9 points and 8.5 rebounds per game ... paced Horizon League in rebounding ... reached double figures in points in all but five games ... tallied six 20-point performances ... posted 12 double-doubles (points and rebounds) ... started junior campaign with 18 points and nine rebounds at Arizona (Nov. 7) ... earned first double-double of the season with 22 points and 13 rebounds against Georgia Southern (Nov. 11) ... registered double-double (13 points, 11 rebounds) in win against Akron (Nov. 18) ... scored a career-high 21 points and grabbed 13 rebounds in win against Dudiusen in the 2K Sports Classic Benefiting Coaches vs. Cancer (Nov. 0) ... MVP of the Valparaiso Subregional of the 2K Sports Classic seven points and 11 rebounds in loss to No. 3 Ohio State (Nov. 25) ... opened Horizon League play with 13 points and 12 rebounds in overtime victory over Butler (Dec. 3) ... led all Crusaders with 20 points in loss to IPFW (Dec. 7) ... totaled 20 points, nine rebounds and four steals against Bowling Green (Dec. 10) ... contributed a double-double (18 points, 12 rebounds) in loss to Oakland (Dec. 17) ... 19-point, 11-rebound effort at Northern Illinois (Dec. 20) ... tallied double-double —18 points, 12 boards — versus Milwaukee (Dec. 29) ... 15 points, seven rebounds and a season-high five steals against Green Bay (Dac. 21) ... posted double-double at Wright State with 18 points (6-of-8 shooting) and 14 rebounds (Jan. 8) ... matched season-high with six assists versus Cleveland State (Jan. 15) ... near double-double with 14 points and nine rebounds at Green Bay (Jan. 26) ... career-high 26 points versus Detroit ... 6-for-6 from behind the arc (Feb. 2) ... totaled 24 points, including six three-pointers at Cleveland State (Feb. 9) ... turned in double-double

Summer 2011: Represented Australia at the 26th World University Games ... tied for team-high scoring honors for Australia, averaging 10.9 points per game ... scored in double figures on five occasions, including a personal-best 19 points in a win over Hong Kong ... ripped down at least five rebounds in each of Australia's last four games, led by an eight-rebound effort against Israel.

2010-11: Appeared in all 35 games as a sophomore, starting 34 times ... third on the team in scoring with 10.3 ppg; led squad with 5.2 rpg ... led Horizon League, hitting at a 44.8% clip from 3-point range ... led the Crusaders with 39 blocked shots on the year; ranked sixth in the HL with 1.1 blocks/game ... also ranked among the league's top-10 in 3-pointers made/game (1.8, 7th) and assist/turnover ratio (1.54, 8th) ... scored 18 points on 7-of-11 shooting in opener Nov. 12 against IU Northwest ... posted team-high totals of 18 points and nine rebounds in win over PNC Nov. 18 ... led all players with a care-righ 23 points at Ohio Nov. 23 ... drilled all four of his second-half 3-point attempts en route to 15 points in comeback win over Northern Colorado Nov. 27 ... grabbed 10 rebounds in league win Jan. 7 over Youngstown State ... knocked down three triples, the last of which gave Valpo a six-point lead with 30 seconds to play, in win Jan. 9 against Cleveland State ... went 5-of-6 from behind the arc for 15 points Jan. 23 against Green Bay ... tied for team-high honors with 16 points, 14 of which came in the second half and overtime, in Jan. 29 win over Butler ... picked up first career double-double Feb. 3 at Cleveland State, going for 15 points and 11 rebounds ... followed with another double-double next time out at Youngstown State, recording 11 points and 14 rebounds ... 14 carons marked new career high on the glass ... filled up the stat sheet in win over Detroit Feb. 10, posting 17 points, five rebounds, five assists, five steals and three blocks ... posted second-highest scoring game of career Feb. 16 at Milwaukee, tallying 21 points, including four 3-pointers ... went 5-of-6 from behind the arc in 20-point effort at Green Bay Feb. 21 ... broke three-game shooting slump with three triples Mar. 4 in HL quarterfinal win over Detroit, scoring 13 points and grabbing nine rebounds.

2009-10: Played in all 32 games as a freshman for the Crusaders, starting six times ... averaged 6.4 ppg and 4.0 rpg on the year ... scored in double figures seven times and pulled down double-digit rebounds twice ... scored career-high 20 points in just 18 minutes of play at Loyola Jan. 23 ... connected on 6-of-8 attempts from 3-point range in the win over the Ramblers ... scored 18 points, including four trifectas, and grabbed nine rebounds Feb. 8 against UIC ... went for 17 points and eight rebounds in just 17 minutes against Concordia (Wis.) Dec. 19 ripped down season-best 13 rebounds, including five on the offensive end, Feb. 4 versus Wright State ... reached double figures in rebounding again just two days later, pulling down 11 total rebounds in cluding 10 defensive, in Feb. 6 win over Detroit ... scored in double figures for the first time Nov. 27 at Georgia Southern, connecting on three 3-pointers en route to 14 points ... registered season-best four assists at IPFW Dec. 22 ... went 6-of-8 from the floor in 13-point, eight-rebound, three-block effort in win over Cleveland State Jan. 16 ... ripped down nine boards, including five on the offensive end, in just 14 minutes against Detroit March 2.

Summer 2009: Was a fixture in the starting lineup for the Australian squad at the 2009 FIBA U19 World Championships in New Zealand ... averaged 7.0 points and a team-best 7.1 rebounds per game for Australia, which finished the tournament in fourth place with a 7-2 overall record.

2012-2013 SEASON HIGHS

Points 30, Bethune-Cookman (11/24/12) Rebounds 16, Butler (3/3/12) **Assists** 6, twice (M.R. 1/15/12) 5, twice (M.R. 12/31/11) Steals 4, #19/18 Purdue (12/7/10) **Blocks** FG Made 9, twice (M.R. 1/12/13) **3PT Made** 7, at Milwaukee (1/12/13) FT Made 14, Green Bay (1/23/13)

Prep: Spent two years in the basketball program at the prestigious Australian Institute of Sport ... alums from the AIS program include Andrew Bogut, Luc Longley, Patrick Mills and A. J. Ogilvy ... named Australian Junior Male Player of the Year on July 10, 2008 ... won gold medals at U20 and U18 national Australian championships ... named MVP of the U20 Australian national championship ... previously played for The Peninsula School ... was named to the Associated Grammar Schools Victoria All-Star team in 2007.

Personal: Ryan is the son of Jo Toebelman and Kevin Toebelman (step-father) and Wilm Broekhoff (father) ... major is exercise science ... born August 23, 1990.

2012-2013 SEASON HIGHS	
Points	30, Bethune-Cookman (11/24/12)
Rebounds	13, Northern Illinois (11/13/12)
Assists	5, at Detroit (1/17/13)
Steals	4, at Cleveland State (2/9/13)
Blocks	3, three times (M.R. 2/12/13)
FG Made	9, at Milwaukee (1/12/13)
3PT Made	7, at Milwaukee (1/12/13)
FT Made	14, Green Bay (1/23/13)



Men's Basketball Game Notes

Contact: AARON LEAVITT Aaron.Leavitt@valpo.edu

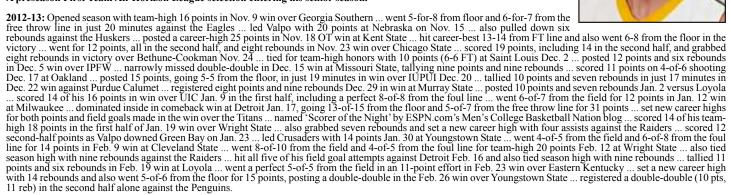
Office: 219.464.6953 Cell: 219.476.6680 www.valpoathletics.com

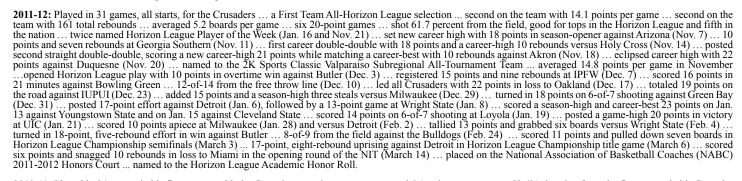
Valpo Sports Media Relations Athletics-Recreation Center 1009 Union Street Valparaiso IN 46383

#55 Kevin Van Wijk

Forward * 6'8" * 240 lbs. * Senior Hoofddorp, Netherlands Katholieke Scholengemeenschap Hoofddorp

A preseason First Team All-Horizon League selection entering his senior season.





2010-11: Played in 34 games in his first season with the Crusaders, starting once ... averaged 5.1 points per game on 53.6% shooting from the floor ... made his Crusader debut with five points in 17 minutes off the bench against IU Northwest Nov. 12 ... tied for team-high scoring honors with 10 points at #7/6 Kansas Nov. 15 ... poured in 17 points and also grabbed seven rebounds in win over PNC Nov. 18 ... hit 5-of-7 from the floor and 7-of-9 from the charity stripe against the Panthers ... grabbed four rebounds in just seven minutes of action Dec. 2 at UIC ... scored nine points and pulled down four rebounds in the first half of win at Loyola Dec. 4 ... led the Crusaders with 16 points in win over IPFW Dec. 18 ... hit 6-of-8 from the floor while being fouled on five of his six makes ... also set a new career best with four blocked shots, all in the second half ... set new career high with three assists to go alone with six points Jan. 1 at Butler ... scored nine points and grabbed four rebounds in league win Jan. 7 over Youngstown State ... tallied eight points and pulled down four rebounds, all on the offensive end, in Jan. 14 win at Wright State ... hit both his shot attempts and also came up with two steals in Jan. 29 win over Butler ... went 3-of-4 from the floor en route to eight points Feb. 21 at Green Bay ... scored all eight of his points in the first half in first round win over Youngstown State Mar. 1 ... also blocked two shots and set a season high with three steals ... scored six points, including a pair of key buckets midway through the second half, in HL quarterfinal victory against Detroit Mar. 4.

Prep: Most recently spent a season in the Post Graduate program at the Canarias Basketball Academy in the Canary Islands ... brings experience in both national and

CAREER HIGHS	
Points	31, at Detroit (1/17/13)
Rebounds	14, Youngstown State (2/26/13)
Assists	4, Wright State (1/19/13)
Steals	3, three times (M.R. 11/9/12)
Blocks	4, IPFW (12/18/10)
FG Made	13, at Detroit (1/17/13)
3PT Made	None
FT Made	13, at Kent State (11/18/12)

continental competition to the Crusaders
... led all players at the 2007 Spanish Junior Championships with 13 rpg ... was also a member of the All-Tournament Team while playing for Gran Canaria ... led the Netherlands at the 2005 U16 European Championships, averaging 15.6 ppg and 11.7 rpg.

Personal: Kevin is the son of Henk and Lydia Van Wijk ... major is Spanish ... born April 17, 1989.

2012-2	2013 SEASON HIGHS
Points	31, at Detroit (1/17/13)
Rebounds	14, Youngstown State (2/26/13)
Assists	4, Wright State (1/19/13)
Steals	3, Georgia Southern (11/9/12)
Blocks	2, twice (M.R. 2/26/13)
FG Made	13, at Detroit (1/17/13)
3PT Made	None
FT Made	13, at Kent State (11/18/12)





Contact: AARON LEAVITT Aaron.Leavitt@valpo.edu

Office: 219.464.6953 Cell: 219.476.6680 www.valpoathletics.com

Valpo Sports Media Relations Athletics-Recreation Center 1009 Union Street Valparaiso IN 46383

Exhibition #1 Valpo 90, St. Joseph's (Ind.) 62

Official Basketball Box Score – Game Totals – Final Statistics Saint Joseph's (Ind.) vs Valparaiso 10/27/12 7:05 p.m. at Valparaiso, Ind. (ARC)

Saint Joseph's (Ind.) 62

au	Player	FG-FGA	FG-FGA	FT-FTA	Off	Def	Tot	PF	TP	Α	ТО	Blk	Stl	Min
24	ELLISON JR, Damon f	3-9	0-2	4-5	1	2	3	2	10	0	1	0	0	20
42	MARTINEZ, D.J. f	1-2	0-0	2-2	0	0	0	4	4	0	0	0	0	9
01	SLOAN, Dayvon g	1-8	1-4	1-2	0	1	1	3	4	3	0	0	3	24
03	CLIFTON, Corey g	5-12	1-3	0-1	1	2	3	1	11	0	- 1	0	0	21
22	LIPTON, Michael g	2-8	1-1	0-0	5	3	8	2	5	3	- 1	0	0	21
04	FRANCIS, Samuel	3-6	1-1	2-2	0	2	2	2	9	4	0	0	0	24
05	GRIER, Maiscei	4-10	1-2	0-0	0	3	3	1	9	0	4	1	0	21
15	STONEWALL, Tealgil	0-1	0-0	0-0	0	2	2	1	0	0	0	0	0	9
23	GORE, Dawson	0-0	0-0	1-2	0	0	0	0	1	0	0	0	0	1
30	REBHOLZ, Ryan	2-6	1-3	0-0	1	1	2	0	5	0	0	0	0	21
31	WEISHAAR, Clayton	0-1	0-0	0-0	0	0	0	0	0	0	0	0	0	1
34	RAY IV, Will	0-0	0-0	0-0	0	0	0	0	0	0	0	0	- 1	1
40	ZEKOVIC, Danilo	0-1	0-1	0-0	0	1	1	0	0	0	2	0	0	6
45	KOJCINOVIC, Aleksa	2-8	0-2	0-0	1	1	2	1	4	- 1	- 1	0	0	21
	Team				4	0	4				1			
	Totals	23-72	6-19	10-14	13	18	31	17	62	11	11	1	4	200

FG % 1st Half: 3FG % 1st Half	35.9% 30.0%	2nd half: 2nd half:	27.3%	Game:	31.9% 31.6%
FT % 1st Half:	50.0%	2nd half:	75.0%		71.4%

Stl Min	Blk S	TO	Α	TP	PF	Tot	Def	Off	FT-FTA	FG-FGA	FG-FGA		Player	au
0 28	1	4	1	19	4	8	8	0	6-6	1-3	6-10	f	CAPOBIANCO, Bobby	05
0 23	1	- 1	2	16	0	4	3	1	5-5	1-3	5-7	f	BROEKHOFF, Ryan	45
0 26	0	2	3	9	3	2	2	0	0-0	1-3	4-6	g	BOGAN, Will	03
1 17	0	2	1	12	1	5	5	0	3-4	3-4	3-4	g	BOGGS, Ben	12
2 24	2	2	5	4	3	2	1	1	0-0	0-1	2-6	g	BUGGS, Erik	15
1 22	2	2	0	7	0	4	2	2	2-2	1-3	2-7		COLEMAN, Jordan	02
0 17	0	0	6	0	0	2	2	0	0-0	0-3	0-3		ROSSI, Alex	10
1 21	2	3	1	8	2	10	7	3	0-0	0-0	4-6		FERNANDEZ, Vashil	14
1 22	0	2	3	15	1	5	5	0	2-2	3-5	5-7		KENNEY, Matt	23
						2	1	1					Team	
6 200	8	18	22	90	14	44	36	8	18-19	10-25	31-56		Totals	
2 0 2		2 0 3 2	Ŭ	15	0 0 2 1	5	2 7 5	0 3 0 1	2-2 0-0 0-0 2-2	1-3 0-3 0-0 3-5	2-7 0-3 4-6 5-7	y	COLEMAN, Jordan ROSSI, Alex FERNANDEZ, Vashil KENNEY, Matt Team	02 10 14

FT % 1st Half: 8-9 88.9% 2nd half: 10-10 100.0% Game: 18-19 94.7%	FG % 1st Half: 1: 3FG % 1st Half: 5 FT % 1st Half: 5		2nd half: 2nd half: 2nd half:	5-12		Game: Game: Game:	10-25	55.4% 40.0% 94.7%	
---	--	--	-------------------------------------	------	--	-------------------------	-------	-------------------------	--

Score by periods	1st	2nd	Total
Saint Joseph's (Ind.)	32	30	62
Valparaiso	43	47	90

Exhibition #2 Valpo 92, Robert Morris (Ill.) 64

Official Basketball Box Score – Game Totals -- Final Statistics Robert Morris (III.) vs Valparaiso 11/03/12 7:05 pm at Valparaiso, Ind. (ARC)

Robert Morris (III.) 64

ı			Total	3-Ptr		Re	boun	ds							
22	Player		FG-FGA	FG-FGA	FT-FTA	Off	Def	Tot	PF	TP	Α	TO	Blk	StI	Min
12	SANE, Dema	f	0-1	0-0	0-0	2	1	3	1	0	0	5	1	2	11
32	MONTGOMERY, Sean	f	4-8	2-3	0-0	1	7	8	3	10	5	3	0	0	33
10	ANDERSON, Joshua	g	3-10	3-7	0-1	0	0	0	2	9	1	2	0	1	27
11	DUMAS, Larry	g	8-16	1-3	2-2	1	3	4	3	19	2	3	-1	5	34
22	BRADLEY, Brian	g	3-9	2-4	3-4	0	3	3	2	11	3	2	-1	1	29
14	PLUMMER II, Charles		1-1	0-0	0-0	0	0	0	1	2	3	3	0	0	16
24	McKINNEY, Kashaune		1-4	1-2	1-2	0	1	1	5	4	0	1	-1	1	16
30	COLLINS, Jonathan		0-1	0-0	0-0	0	0	0	1	0	0	0	0	1	4
31	GREENE, Christopher		1-2	0-0	1-2	0	0	0	0	3	0	0	0	0	6
34	WOODS, Ryan		0-0	0-0	0-0	0	0	0	0	0	0	0	0	0	4
44	WILLIAMS, Maurice		2-2	0-0	0-0	0	- 1	1	2	4	2	0	0	1	10
55	SAMBA, Baye		1-2	0-0	0-0	0	1	1	4	2	0	3	0	0	10
	Team					2	0	2							
Ι –	Totals		24-56	9-19	7-11	6	17	23	24	64	16	22	4	12	200
ı															

FG % 1st Half	14-29	48.3%	2nd half	10-27	37.0%	Game	24-56	42.9%	
FG % 1st Half	6-9	66.7%	2nd half	3-10	30.0%	Game	9-19	47.4%	
FT % 1st Half	3-4	75.0%	2nd half	4-7	57.1%	Game	7-11	63.6%	

		Total	3-Ptr		Re	boun	ıds							
22	Player	FG-FGA	FG-FGA	FT-FTA	Off	Def	Tot	PF	TP	Α	TO	Blk	Stl	Min
45	BROEKHOFF, Ryan f	4-10	2-5	5-6	1	6	7	1	15	3	1	0	1	22
55	VAN WIJK, Kevin f	5-6	0-0	4-6	2	4	6	0	14	1	0	0	2	15
03	BOGAN, Will g	2-8	1-7	0-0	0	2	2	0	5	1	6	0	2	29
15	BUGGS, Erik g	6-7	0-1	2-2	1	2	3	3	14	5	2	0	4	25
23	KENNEY, Matt g	3-7	0-3	3-4	0	4	4	3	9	3	1	- 1	3	27
02	COLEMAN, Jordan	0-3	0-2	7-8	3	4	7	0	7	0	2	- 1	1	26
05	CAPOBIANCO, Bobby	8-16	0-3	5-6	6	2	8	0	21	3	2	0	1	29
10	ROSSI, Alex	0-0	0-0	0-0	0	- 1	- 1	0	0	0	0	0	0	4
14	FERNANDEZ, Vashil	3-6	0-0	1-2	2	4	6	2	7	2	2	3	1	23
	Team				2	0	2							
	Table	04.00	0.04	07.04	47	00	40	_	00	40	40		45	000

FG % 1st Half	13-30	43.3%	2nd half	18-33	54.5%	Game	31-63	49.2%	
3FG % 1st Half	1-14	7.1%	2nd half	2-7	28.6%	Game	3-21	14.3%	
FT % 1st Half	12-14	85.7%	2nd half	15-20	75.0%	Game	27-34	79.4%	

-			
Score by periods	1st	2nd	Total
Robert Morris (III.)	37	27	64
Valparaiso	39	53	92

Game #1 Valpo 85, Georgia Southern 54

Official Basketball Box Score -- Game Totals -- Final Statistics Georgia Southern vs Valparaiso 11/09/12 7:30 p.m. at Valparaiso, Ind. (ARC)

Georgia Southern 54 • 0-1

ı			Total	3-Ptr		Re	boun	ds							
22	Player		FG-FGA	FG-FGA	FT-FTA	Off	Def	Tot	PF	TP	Α	TO	Blk	Stl	Min
03	FERGUSON, Eric	f	5-13	0-0	6-9	2	5	7	3	16	1	8	1	2	33
10	BAYNHAM, Marvin	f	2-2	0-0	2-2	4	3	7	4	6	2	- 1	0	0	18
00	ROBERTS, Cleon	g	4-7	1-3	9-12	0	0	0	3	18	0	2	1	2	25
11	BUSSEY, Tre	g	4-5	2-2	0-0	1	2	3	3	10	0	2	0	0	30
24	REED, C.J.	g	0-4	0-3	1-2	0	-1	- 1	3	- 1	2	3	0	- 1	27
01	PERNELL, Jessie		1-5	1-4	0-0	1	0	- 1	0	3	- 1	2	0	2	23
12	HOLMES, Brian		0-1	0-1	0-0	0	- 1	- 1	1	0	0	- 1	0	0	15
23	DANIELS, Chris		0-0	0-0	0-0	0	0	0	0	0	- 1	0	0	0	3
32	BASKERVILLE, Cameron		0-1	0-0	0-0	1	0	- 1	2	0	1	2	0	0	16
34	DUNNICAN, Kameron		0-1	0-0	0-0	0	- 1	- 1	1	0	0	0	0	0	10
	Team					1	0	- 1							
Ι_	Totals		16-39	4-13	18-25	10	13	23	20	54	8	21	2	7	200
;	FG % 1st Half: 7-21 33.3% FG % 1st Half: 1-5 20.0%			-18 50.0 3-8 37.5			16-39 4-13		1.0%						Deadbal Rebound

FT % 1st Half: 6-9 66.7% 2nd half: 12-16 75.0% Game: 18-25 72.0%

Valnaraiso 85 • 1-0

ı				Total	3-Ptr		Re	boun	ds							
ı	22	Player		FG-FGA	FG-FGA	FT-FTA	Off	Def	Tot	PF	TP	Α	TO	Blk	Sti	Min
ı	45	BROEKHOFF, Ryan	f	4-5	2-3	4-4	2	1	3	3	14	2	0	0	1	23
ı	55	VAN WIJK, Kevin	f	5-8	0-0	6-7	2	2	4	3	16	1	2	0	3	20
ı	63	BOGAN, Will	g	2-5	2-5	0-0	0	0	0	0	6	4	1	0	2	26
ı	12	BOGGS, Ben	g	3-8	1-3	0-0	4	3	7	0	7	0	2	0	-1	21
ı	15	BUGGS, Erik	g	2-6	0-1	2-2	2	- 1	3	3	6	9	4	0	2	30
ı	02	COLEMAN, Jordan		4-8	4-4	3-4	2	3	5	1	15	1	1	1	2	24
ı	10	ROSSI, Alex		3-3	3-3	0-0	0	1	- 1	1	9	0	1	0	0	11
ı	14	FERNANDEZ, Vashil		2-2	0-0	1-2	1	2	3	3	5	0	0	0	-1	20
ı	23	KENNEY, Matt		2-6	1-5	2-2	0	2	2	3	7	2	2	0	2	25
ı		Team					1	2	3				1			
ı		Totals		27-51	13-24	18-21	14	17	31	17	85	19	14	1	14	200
ı		FG % 1st Half: 13-28 46.4% FG % 1st Half: 6-13 46.2%			-23 60.9 -11 63.6			27-51 13-24		2.9% 4.2%						Deadball Sebounds

Score by periods	1st	2nd	Total
Georgia Southern	21	33	54
Valparaiso	40	45	85

ast FG - GSU 2nd-01:01, VALPO 2nd-01:51. argest lead - GSU None, VALPO by 42 2nd-04:40.

Points	Paint	T/O	Chance	Break	Bench
GSU	24	18	10	6	3
VALPO	24	36	11	4	36
		re tied -	0 times.		

Game #2

Valpo 69, Northern Illinois 46

Official Basketball Box Score – Game Totals – Final Statistics Northern Illinois vs Valparaiso 11/13/12 7:00 a.m. at Valparaiso, Ind. ARC)

Northern Illinois 46 • 0-2

au	Player				FG-FGA	FG-FGA	FT-FTA	Off	Def	Tot	PF	TP	Α	то	Blk	Stl	Min
13	GRAY, Kevi	n		f	0-2	0-0	0-0	1	3	4	4	0	1	1	0	0	17
21	GRAY, Keith	n		f	3-7	0-0	0-0	0	1	- 1	1	6	0	0	1	1	24
02	SPRINGS, A	Akeem		g	3-10	2-5	0-0	1	2	3	0	8	1	2	0	0	24
05	BAKER, Tra	von		g	1-7	0-3	1-3	0	0	0	1	3	3	1	0	4	24
32	BOLIN, Akse	el		g	4-8	1-2	1-2	4	5	9	3	10	0	1	1	0	27
03	CHRISTIAN	, Anton	е		0-0	0-0	0-0	0	1	- 1	2	0	0	1	0	0	4
10	BOWIE, Dar	rrell			0-4	0-0	0-0	1	2	3	1	0	0	3	0	1	14
11	BALLS, Dav	eon			4-10	1-4	0-0	2	1	3	0	9	2	2	0	2	26
14	MADER, Sa	m			2-6	0-1	0-0	2	2	4	0	4	0	2	3	1	21
15	CRAVATTA	, J.J.			1-4	0-2	0-0	2	0	2	0	2	0	0	0	0	4
24	DAVIS, Mike	e			1-7	0-1	2-2	0	2	2	0	4	0	0	0	1	15
	Team							3	1	4							
	Totals				19-65	4-18	4-7	16	20	36	12	46	7	13	5	10	200
	FG % 1st Half	6-32	18.8%				.4% Ga		19-6		29.2%						Deadball
	FG % 1st Half	2-9	22.2%				.2% Ga		4-18		22.2%					R	ebounds 1.1
	FT % 1st Half	3-4	75.0%	2n	id half	1-3 33	.3% Ga	me	4-7		57.1%						1,1

Valparaiso 69 • 2-0

						l otal	3-Ptr		, Ke	boun	as							
1	w	Player				FG-FGA	FG-FGA	FT-FTA	Off	Def	Tot	PF	TP	Α	то	Blk	Stl	Min
-4	15	BROEKHOF	F, Rya	an	f	6-12	4-8	4-4	2	11	13	0	20	1	2	1	2	30
5	i5	VAN WIJK,	Kevin		f	2-4	0-0	0-0	1	- 1	2	3	4	2	1	1	1	21
0	13	BOGAN, Wi	II		g	1-4	1-3	0-0	0	4	4	2	3	0	4	0	1	26
1	2	BOGGS, Be	n		g	4-7	3-5	0-0	0	3	3	0	11	0	2	0	0	24
1	15	BUGGS, Eri	k		g	2-4	0-1	0-0	0	3	3	1	4	7	2	0	2	29
0	12	COLEMAN,	Jordar	1		2-6	1-1	1-2	0	- 1	- 1	0	6	2	1	1	1	22
1	10	ROSSI, Alex	(2-2	1-1	0-0	0	- 1	- 1	0	5	1	1	0	0	7
1	4	FERNANDE	Z, Vas	hil		0-1	0-0	0-0	0	3	3	1	0	1	2	4	0	19
2	3	KENNEY, M	latt			6-8	3-5	1-3	0	- 1	- 1	2	16	2	1	0	1	22
		Team							1	3	4				1			
		Totals				25-48	13-24	6-9	4	31	35	9	69	16	17	7	8	200
	3	FG % 1st Half FG % 1st Half	8-23 5-13	34.8% 38.5%	21	id half	3-11 7	2.7% Ga	me me	25-4 13-2	4	52.1% 54.2%						Deadball Rebounds
		FT % 1st Half	2-2	100.0%	2r	id half	4-7 5	7.1% Ga	me	6-9		6.7%						1,1

Officials Jeff Spedoske, Brad Gaston, Mike Brya Technical fouls Northern Illinois-None. Valparaiso-None Attendance 2445 ESPN College Basketball Tip-Off Marathon

Score by periods	1st	2nd	Total
Northern Illinois	17	29	46
Valparaiso	23	46	69

Last FG - NIU 2nd-00	11, VALPO	2nd-01 (00.	
Largest lead - NIU by 2	1st-19 45,	VALPO E	y 25 2nd-05	58.

Points	In Paint	Off T/O	2nd Chance	Fast Break	Bench
NIU	26	13	10	10	19
VALPO	22	15	7	12	27

Game #3 Nebraska 50, Valpo 48

Official Basketball Box Score -- Game Totals -- Final Statistics Valparaiso vs Nebraska 11/15/12 8:06 p.m. at Devaney Center Lincoln, Neb.)

uu	Player		FG-FGA	FG-FGA	FT-FTA	Off	Def	Tot	PF	TP	Α	то	Blk	Sti	Min	×
45	BROEKHOFF, Ryan	f	2-11	0-5	4-4	0	10	10	4	8	1	3	0	0	27	4
55	VAN WIJK, Kevin	f	6-12	0-0	8-12	2	4	6	1	20	0	1	0	1	27	5
03	BOGAN, Will	g	1-4	1-3	0-0	0	0	0	1	3	1	1	0	0	33	0
12	BOGGS, Ben	g	2-5	0-3	1-2	0	0	0	5	5	1	1	0	1	24	1
15	BUGGS, Erik	g	1-2	0-0	1-3	0	1	- 1	2	3	0	0	0	0	20	1
02	COLEMAN, Jordan		3-7	0-1	0-0	2	4	6	1	6	0	0	0	0	27	0
10	ROSSI, Alex		0-1	0-1	0-0	0	0	0	0	0	0	1	0	0	4	1
14	FERNANDEZ, Vashil		0-0	0-0	0-0	0	1	- 1	1	0	1	1	0	0	13	2
23	KENNEY, Matt		1-5	1-2	0-0	0	6	6	0	3	3	3	0	1	25	۱.
	Team					4	2	6								ı
	Totals		16-47	2-15	14-21	8	28	36	15	48	7	11	0	3	200	
;	FG % 1st Half: 8-23 34.8% 3FG % 1st Half: 1-6 16.7%			-24 33.: I-9 11.		me:	16-47 2-15	1	4.0% 3.3%						Deadball lebounds	

Nebraska 50 • 2-0

22	Player		FG-FGA	FG-FGA	FT-FTA	Off	Def	Tot	PF	TP	Α	TO	Blk	Sti	Min
13	Ubel, Brandon	f	6-12	0-1	5-6	0	5	5	4	17	0	5	0	0	33
32	Almeida, Andre	С	2-8	0-0	0-1	2	3	5	4	4	-1	1	3	0	18
03	Parker, Benny	g	3-5	1-2	0-0	0	3	3	2	7	3	1	0	0	27
15	Gallegos, Ray	g	5-11	4-6	0-0	0	3	3	1	14	0	1	0	1	33
24	Talley, Dylan	g	0-5	0-0	1-2	-1	5	6	3	- 1	4	2	0	0	35
02	Rivers, David		3-8	0-2	1-2	1	3	4	4	7	-1	0	2	0	27
10	Menke, Trevor		0-1	0-1	0-0	-1	1	2	0	0	0	0	0	0	7
11	Tyrance, Jordan		0-1	0-0	0-0	0	0	0	0	0	0	2	0	0	4
12	Peltz, Mike		0-0	0-0	0-0	0	1	- 1	2	0	3	0	0	0	16
14	Vucetic, Sergej		0-0	0-0	0-0	0	0	0	0	0	0	0	0	0	0+
	Team					2	1	3							
	Totals		19-51	5-12	7-11	7	25	32	20	50	12	12	5	1	200
3	FG % 1st Half: 11-23 FG % 1st Half: 3-5 FT % 1st Half: 3-6	60.0% 2r	nd half: 2	-28 28.6 1-7 28.6 1-5 80.6	5% Gar	me:	19-51 5-12 7-11	4	7.3% 1.7% 3.6%						Deadball Sebounds

endance: 8526 tual Attendance: 6,324

Score by periods

1
Last FG - VALPO 2nd-03:42, NEB 2nd-07:21.
Lorenzet local MALDO by E feet 11:07 NED by 14 2nd 14:59

Game #4

Valpo 88, Kent State 83 (ot)

Official Basketball Box Score -- Game Totals -- Final Statistics Valparaiso vs Kent State 11/18/12 2:00 pm at Kent, Ohio - M.A.C. Center

au	Player		FG-FGA	FG-FGA	FT-FTA	Off	Def	Tot	PF	TP	Α	TO	Blk	Stl	Min
45	BROEKHOFF, Ryan	f	5-10	1-3	4-5	1	4	5	1	15	2	3	2	0	39
55	VAN WIJK, Kevin	f	6-8	0-0	13-14	3	2	5	4	25	0	5	0	0	32
03	BOGAN, Will	g	2-4	1-2	0-0	1	1	2	2	5	2	3	0	2	33
12	BOGGS, Ben	g	0-4	0-2	4-4	0	0	0	4	4	-1	1	0	1	27
15	BUGGS, Erik	g	4-4	0-0	7-9	0	2	2	3	15	2	2	1	1	28
02	COLEMAN, Jordan		2-4	0-1	4-6	1	1	2	5	8	0	1	0	1	23
14	FERNANDEZ, Vashil		0-0	0-0	0-0	0	0	0	4	0	0	0	2	1	10
23	KENNEY, Matt		6-9	2-4	2-3	0	6	6	4	16	5	5	1	0	33
	Team					1	3	4							
	Totals		25-43	4-12	34-41	7	19	26	27	88	12	20	6	6	225
	FG % 1st Half: 12-19 63.2% FG % 1st Half: 3-7 42.9%			-19 52.6 -4 25.0		3-5 0-1		60.09		Game: Game:			58.1% 33.3%		Deadball Rebound:
	FT % 1st Half: 9-13 69.2%	21	nd half: 18	-20 90.0	0% OT:	7-8	1	87.59	6	Game:	34-	41	82.9%		4

Kent State 83 • 2-2

aa	Player		FG-FGA	FG-FGA	FT-FTA	Off	Def	Tot	PF	TP	Α	TO	Blk	Stl	Min
05	EVANS, Chris	f	4-7	1-1	9-11	2	1	3	4	18	1	4	1	4	33
13	HENNIGER, Mark	f	2-5	0-0	4-4	0	2	2	5	8	0	2	0	0	20
42	GOODSON, Darren	f	0-3	0-1	0-0	0	1	1	3	0	2	2	1	0	16
01	BREWER, Kris	g	3-6	0-0	5-7	0	3	3	4	11	- 1	4	- 1	0	41
03	HOLT, Randal	g	6-14	3-5	5-6	3	1	4	3	20	1	3	0	5	39
00	POPE, Bryson		5-12	1-2	2-4	3	0	3	4	13	-1	2	0	0	34
02	THOMAS, Kellon		0-1	0-0	1-2	0	0	0	-1	- 1	0	0	0	1	9
84	ORTIZ, Chris		1-2	0-0	1-2	3	1	4	1	3	0	1	0	0	8
11	MANLEY, Devareaux		0-1	0-1	0-0	0	0	0	2	0	0	0	0	0	3
21	SPICER, Khaliq		0-0	0-0	0-0	0	0	0	0	0	0	0	0	0	2
23	MORRIS, Jr. Earvin		0-0	0-0	0-0	0	2	2	0	0	0	0	0	0	7
32	TABB, Melvin		3-4	0-0	3-4	2	1	3	5	9	0	0	0	0	13
	Team					2	- 1	3							
ΙΤ	Totals		24-55	5-10	30-40	15	13	28	32	83	6	18	3	10	225
	FG % 1st Half: 8-22 36.4%	2r	nd half: 13	3-26 50.	0% OT:	3-7	,	42.99	6	Game:	24-	55	43.69	6	Deadba

Total 3-Ptr

3FG % 1st Half: 9-10 90.0% 2nd half: 19-28 67.9% OT: 2-2 100.0% Game: 5-10 50.0% Reboun

Officials: Bill Covington, Keith Fogleman, Sean Casady Fechnical fouls: Valparaiso-TEAM. Kent State-None.

Score by periods 36 39 13 **88** 28 47 8 **83**

Off 2nd Fast T/O Chance Break 21 10 8 22 21 3 Points Paint VALPO 36 KENTST 30



Contact: AARON LEAVITT Aaron.Leavitt@valpo.edu

Office: 219.464.6953 Cell: 219.476.6680 www.valpoathletics.com Valpo Sports Media Relations Athletics-Recreation Center 1009 Union Street Valparaiso IN 46383

Game #7

Saint Louis 62, Valpo 49

FG-FGA FG-FGA FT-FTA Off Def Tot PF

15-46 5-21 14-20 10 16 26 24 49 6 18

Total 3-Ptr Rebounds | Rebounds | Rebounds | Reference | Rebounds | Reference | Reference

2nd half: 7-25 28.0% Game: 15-46 32.6% 2nd half: 3-11 27.3% Game: 5-21 23.8% 2nd half: 8-12 66.7% Game: 14-20 70.0%

Official Basketball Box Score -- Game Totals -- Final Statistics

0-0 1-1 3-6

Valparaiso vs Saint Louis 12/02/12 3:30 p.m. at St. Louis, MO (Chaifetz Arena)

Valparaiso 49 • 5-2

Player

45 BROEKHOFF, Ryan

55 VAN WIJK, Kevin

03 BOGAN, Will

12 BOGGS, Ben 15 BUGGS, Erik 02 COLEMAN, Jordan os CAPOBIANCO, Bobb no ROSSI, Alex FERNANDEZ, Vashil KENNEY, Matt CAPOBIANCO, Bobby

FG % 1st Half: 8-21 38.1% 3FG % 1st Half: 2-10 20.0% FT % 1st Half: 6-8 75.0%

Saint Louis 62 • 4-3

21 EVANS, Dwayne 32 REMEKUN, Cory

32 REMEKUN, Cory 51 LOE, Rob 05 JETT, Jordair 11 MCCALL JR, Mike 24 ELLIS, Cody 30 BARNETT, Jake 54 MANNING, John Team

Game #5 Valpo 67, Chicago State 46

Official Basketball Box Score -- Game Totals -- Final Statistics Chicago State vs Valparaiso 11/23/12 7:05 p.m. at Valparaiso, Ind. (ARC)

Chicago State 46 • 1-4

			Total	3-Ptr		Re	boun	ds							
au	Player		FG-FGA	FG-FGA	FT-FTA	Off	Def	Tot	PF	TP	Α	TO	Blk	Sti	Min
10	CHAMBERLAIN, Mashawn	f	0-1	0-1	0-0	1	5	6	3	0	0	1	0	2	30
31	ROBINSON, Jeremy	f	4-13	0-0	2-2	1	3	4	4	10	3	1	1	0	27
42	ROSS, Matt	f	2-5	1-2	0-0	1	3	4	2	5	0	3	1	1	25
00	GRAY, Corey	g l	4-8	1-3	0-0	0	2	2	2	9	0	2	0	3	23
35	ROSENBERG, Clarke	g	3-5	1-2	2-6	1	2	3	2	9	2	1	1	0	29
01	TUCKER, Greg		2-8	1-5	0-0	1	1	2	2	5	3	4	0	0	23
32	DUHON, Nate		3-8	0-0	2-4	0	2	2	1	8	1	1	0	2	25
54	STARKS, Markus		0-2	0-0	0-0	0	4	4	2	0	0	0	0	0	18
	Team					2	1	3							
	Totals	٦	18-50	4-13	6-12	7	23	30	18	46	9	13	3	8	200
	3FG % 1st Half: 2-4 50.0%	2n	d half: 2	1-26 38.1 1-9 22.1 1-6 33.1	2% Gar	ne:	18-50 4-13 6-12	3	6.0% 0.8% 0.0%						Deadball lebounds 4

Valparaiso 67 • 4-1

		Total	3-Ptr		Re	boun	ds							
au	Player	FG-FGA	FG-FGA	FT-FTA	Off	Def	Tot	PF	TP	Α	TO	Blk	Stl	Min
45	BROEKHOFF, Ryan f	5-12	3-8	2-2	0	5	5	1	15	1	2	0	2	26
55	VAN WIJK, Kevin f	5-13	0-0	2-2	4	4	8	0	12	0	0	0	0	16
03	BOGAN, Will g	1-6	1-3	0-0	0	2	2	0	3	0	0	0	0	23
12	BOGGS, Ben g	3-9	1-3	2-2	4	4	8	1	9	0	2	0	1	26
15	BUGGS, Erik g	1-1	0-0	2-2	2	2	4	3	4	6	2	0	0	26
02	COLEMAN, Jordan	4-6	0-2	0-0	0	1	1	1	8	0	1	1	1	23
05	CAPOBIANCO, Bobby	4-8	0-1	2-3	6	5	11	3	10	0	1	1	1	17
10	ROSSI, Alex	0-1	0-1	0-0	0	0	0	1	0	0	1	0	0	7
14	FERNANDEZ, Vashil	1-3	0-0	0-1	0	2	2	2	2	0	2	0	0	14
23	KENNEY, Matt	1-4	1-3	1-2	0	2	2	1	4	7	0	0	0	22
	Team				1	0	1				1			
	Totals	25-63	6-21	11-14	17	27	44	13	67	14	12	2	5	200

FG % 1st Half: 12-34 35.3% 2nd half: 13-29 44.8% Game: 25-83 39.7% 3FG % 1st Half: 4-12 33.3% 2nd half: 2-9 22.2% Game: 6-21 28.6% FT % 1st Half: 6-7 85.7% 2nd half: 5-7 71.4% Game: 11-14 78.6% Officials: Tim Ebersole, Douglas Hopper, Scott Arbogast

Lechnical touls: Chicago State-None, Valparaiso-None,	
Attendance: 2477	
Ino Cinriano Mohraeka Classic	

Score by periods	1st	2nd	Total
Chicago State	22	24	46
Valparaiso	34	33	67

Last FG	- CHIST	2nd-01:00,	VALPO	2nd-01:13.
Largest	lead - Ch	HST None.	VALPO	by 25 2nd-04:54.

Game #6 Valpo 77, Bethune-Cookman 64

Official Basketball Box Score - Game Totals -- Final Statistics Bethune-Cookman vs Valparaiso 11/24/12 7:05 p.m. at Valparaiso, Ind. (ARC)

Bethune-Cookman 64 • 2-4

- 1				Total	3-Ptr		Rel	boun	ds							
	88	Player		FG-FGA	FG-FGA	FT-FTA	Off	Def	Tot	PF	TP	Α	TO	Blk	Stl	Min
1	01	COLEMAN, Adrien	f	7-13	0-0	5-12	0	1	- 1	3	19	4	0	0	3	38
	02	SMITH,Alex	f	8-11	0-0	1-1	2	3	5	4	17	0	1	3	1	33
	15	MACK,Marc	f	1-3	0-1	0-1	1	3	4	3	2	2	0	0	1	28
	12	TRAPP,Mikel	g	1-5	0-3	0-0	1	2	3	1	2	3	2	0	0	28
	21	DUKES,Kevin	g	5-8	4-6	2-2	0	2	2	2	16	2	5	0	2	40
	03	SCOTLAND,Paul		0-3	0-0	4-6	0	0	0	2	4	1	2	0	1	12
	05	RESPRESS, Myron		0-1	0-0	0-0	0	1	- 1	4	0	0	0	0	0	7
	10	JACKSON, Malik		2-4	0-1	0-0	0	2	2	3	4	0	1	0	0	14
		Team					1	0	- 1	1						
1		Totals		24-48	4-11	12-22	5	14	19	23	64	12	11	3	8	200
s	3	FG % 1st Half: 2-4 5	i0.0% 2r	nd half: 2	i-23 60. i-7 28. i-8 75.	6% Gar	me:	24-48 4-11 12-22	3	0.0% 6.4% 4.5%						Deadball debounds 4,1

/alparaiso 77 • 5-1

nn	Player		FG-FGA	FG-FGA	FT-FTA	Off	Def	Tot	PF	TP	Α	TO	Blk	Stl	Min
45	BROEKHOFF, Ryan	f	8-11	3-5	11-11	1	6	7	1	30	1	3	0	1	33
55	VAN WIJK, Kevin	f	5-8	0-0	9-12	3	5	8	2	19	1	- 1	- 1	0	24
03	BOGAN, Will	9	3-5	3-4	2-2	1	0	- 1	2	11	1	2	0	1	29
12	BOGGS, Ben	9	3-6	2-4	0-0	1	2	3	4	8	1	1	0	0	25
15	BUGGS, Erik	9	2-7	0-1	0-0	0	0	0	2	4	3	5	0	2	35
02	COLEMAN, Jordan		0-1	0-0	1-2	0	3	3	2	- 1	1	0	0	1	13
05	CAPOBIANCO, Bobby	1	2-3	0-0	0-2	1	0	- 1	2	4	1	- 1	0	1	11
10	ROSSI, Alex		0-0	0-0	0-0	0	0	0	0	0	0	0	0	0	1
14	FERNANDEZ, Vashil	1	0-0	0-0	0-0	0	1	- 1	0	0	1	0	0	0	6
23	KENNEY, Matt		0-1	0-1	0-2	0	6	6	2	0	3	3	0	0	23
	Team	1				1	2	3				2			
	Totals	Ī	23-42	8-15	23-31	8	25	33	17	77	13	18	1	6	200
FG % 1st Half: 13-21 61.9% 2nd half: 10-21 47.6% Game: 23-42 54.8% Deadba										Deadball					

3FG % 1st Half: 6-9 66.7% 2nd half: 2-6 33.3% Game: 8-15 53.3% FT % 1st Half: 12-17 70.6% 2nd half: 11-14 78.6% Game: 23-31 74.2%

Officials: Dwayne Gladden, Douglas Hopper, Tim Ebersole Technical fouls: Bethune-Cookman-JACKSON Malik: COLEMAN Adrien: TEAM araiso-None. ndance: 2088 -----nionshin Game - Valparaiso Round of the Joe Cipriano Nebraska Classi

Score by periods	1st	2nd	Total
Bethune-Cookman	28	36	64

Last FG - BCU 2nd-00:05, VALPO 2nd-04:25.
Largest lead - BCU by 1 1st-18:38, VALPO by 22 2nd-18:57.

Score by periods	1st	2nd	Total
Valparaiso	24	25	49
Saint Louis	31	31	62

| In Off 2nd Fast | Paint T/O Chance Break Bend 36 26 7 6 8 8 26 17 11 10 5

Score tied - 2 times. Lead changed - 2 times.

Points	Paint	T/O	Chance	Break	Bench	
VALPO	18	13	10	5	16	
SLU	30	20	0	8	17	
			4 times.			

6 200

Game #8 Valpo 63, IPFW 52

Score tied - 0 times. Lead changed - 0 times.

Official Basketball Box Score -- Game Totals -- Final Statistics

IPFW vs Valparaiso 12/5/12 7:05 p.m. at Valparaiso, Ind. ARC)

IPFW 52 • 5-5

		Total	3-Ptr		Re	boun	ds							
au	Player	FG-FGA	FG-FGA	FT-FTA	Off	Def	Tot	PF	TP	Α	TO	Blk	Stl	Min
13	JACOBO, Luis f	4-7	0-1	0-0	0	3	3	5	8	1	6	0	1	23
15	HINES, Mario f	0-8	0-0	4-4	-1	2	3	3	4	1	- 1	0	0	18
04	GAINES, Frank g	5-14	4-5	5-6	1	4	5	2	19	0	2	0	4	34
11	McCRAY, Isaiah g	0-1	0-1	4-4	0	- 1	1	5	4	-1	- 1	0	0	14
23	HARDEN, Kevin g	2-6	0-0	0-1	3	3	6	2	4	2	- 1	0	- 1	32
02	BLAND, Pierre	1-1	0-0	1-3	0	6	6	1	3	-1	3	0	-1	27
20	KIBILOSKI, Michael	1-6	0-2	0-0	3	0	3	-1	2	2	0	0	0	16
44	REED, Joe	2-6	0-2	1-2	2	3	5	3	5	0	- 1	0	0	19
53	EDWARDS, Joe	1-2	1-1	0-0	-1	- 1	2	2	3	1	- 1	0	0	17
	Team				-1	2	3							
	Totals	16-51	5-12	15-20	12	25	37	24	52	9	16	0	7	200

FG % 1st Half: 12-31 38.7% 2nd half: 4-20 20.0% Game: 16-51 31.4% 3FG % 1st Half: 5-9 55.6% 2nd half: 0-3 0.0% Game: 5-12 41.7% FT% 1st Half: 3-5 80.0% 2nd half: 12-15 80.0% Game: 15-20 75.0% 2nd half: 12-15 80.0% 2nd half: 12

Valparaiso 63 • 6-2

		. I Otal	. 0-1 11		1/01	Journ	uo .							
au	Player	FG-FGA	FG-FGA	FT-FTA	Off	Def	Tot	PF	TP	Α	TO	Blk	Stl	Min
45	BROEKHOFF, Ryan f	7-13	4-8	3-4	3	6	9	0	21	4	3	0	2	31
55	VAN WIJK, Kevin f	4-7	0-0	4-6	1	5	6	5	12	1	- 1	1	-1	22
03	BOGAN, Will g	0-3	0-2	2-2	0	0	0	2	2	1	2	0	-1	29
12	BOGGS, Ben g	2-5	0-1	2-2	1	2	3	0	6	0	- 1	0	-1	28
15	BUGGS, Erik g	2-3	1-1	2-3	1	0	- 1	3	7	3	0	0	0	32
02	COLEMAN, Jordan	2-5	0-1	0-2	2	1	3	4	4	0	- 1	2	-1	17
05	CAPOBIANCO, Bobby	3-7	0-1	3-4	0	4	4	1	9	1	3	0	0	17
14	FERNANDEZ, Vashil	0-1	0-0	2-2	1	2	3	1	2	1	- 1	1	0	6
23	KENNEY, Matt	0-5	0-3	0-0	0	3	3	0	0	3	- 1	0	0	18
	Team				0	3	3							
	Totals	20-49	5-17	18-25	9	26	35	16	63	14	13	4	6	200
			-24 37.			0-49		0.8%						Deadball
			2-9 22.			5-17		9.4%					F	lebounds
	FT % 1st Half: 10-15 66.7% 2	nd half: 8	-10 80.	0% Gar	me: 1	8-25	7.	2.0%						4

Officials: Todd Williams, Kevin Mathis, Alfred Smith Technical fouls: IPFW-JACOBO, Luis. Valparaiso-None Altendance: 2179

Score by periods	1st	2nd	Total
IPFW	32	20	52
Valparaiso	35	28	63

Points	In Paint	Off T/O	2nd Chance	Fast Break	Bench
IPFW	18	7	10	4	13
VALPO	28	14	9	4	15

Game #9

#18/20 New Mexico 65, Valpo 52

Official Basketball Box Score -- Game Totals -- Final Statistics Valparaiso vs #18/20 New Mexico 12-08-12 7:05 p.m. at The Pit/Bob King Court

Valparaiso 52 • 6-3

			IOtal	J-1 ti		110	DOUII	uo							
**	Player		FG-FGA	FG-FGA	FT-FTA	Off	Def	Tot	PF	TP	Α	TO	Blk	Stl	Min
45	BROEKHOFF, Ryan	f	8-14	5-10	3-3	0	7	7	1	24	2	1	0	2	35
55	VAN WIJK, Kevin	f	3-5	0-0	1-2	0	2	2	5	7	0	3	0	0	22
03	BOGAN, Will	9	2-5	2-4	0-0	0	2	2	1	6	2	-1	0	0	26
12	BOGGS, Ben	3	0-3	0-1	0-0	0	1	- 1	3	0	0	2	0	0	17
15	BUGGS, Erik	9	1-3	0-0	1-2	0	3	3	3	3	6	6	1	1	35
02	COLEMAN, Jordan		1-1	0-0	2-4	0	2	2	1	4	0	0	0	0	21
05	CAPOBIANCO, Bobby		2-2	0-0	0-0	1	3	4	5	4	1	3	0	1	14
10	ROSSI, Alex		0-0	0-0	0-0	0	0	0	0	0	0	0	0	0	0+
14	FERNANDEZ, Vashil		0-0	0-0	0-0	0	0	0	2	0	0	2	0	0	
23	KENNEY, Matt		1-4	1-3	1-2	0	1	- 1	2	4	1	4	0	0	21
	Team					0	0	0				1			
	Totals	T	18-37	8-18	8-13	1	21	22	23	52	12	23	1	4	200

#18/20 New Mexico 65 • 10-0

##	Player		FG-FGA	FG-FGA	FT-FTA	Off	Def	Tot	PF	TP	Α	TO	Blk	Stl	Min
04	ADAMS, Chad	f	4-8	1-1	3-3	1	0	1	4	12	1	0	0	0	26
53	KIRK, Alex	С	4-7	0-1	4-7	2	1	3	1	12	0	0	0	1	24
03	GREENWOOD, Hugh	g	2-4	0-1	2-2	1	5	6	4	6	3	-1	0	2	28
10	WILLIAMS, Kendall	g	0-5	0-3	5-6	0	4	4	1	5	6	2	0	3	36
21	SNELL, Tony	g	3-7	1-2	0-1	1	0	- 1	2	7	3	4	1	1	2
01	THOMAS, Cleveland		0-0	0-0	1-2	0	0	0	0	1	0	0	0	0	1
13	FENTON, Jamal		0-2	0-1	0-0	0	1	- 1	2	0	1	-1	0	1	10
23	BANYARD, Nick		1-2	1-1	0-0	0	1	- 1	0	3	0	0	0	0	8
40	WALKER, Demetrius		4-8	2-3	2-4	0	1	- 1	0	12	1	0	0	0	21
41	BAIRSTOW, Cameron		2-4	0-0	3-6	1	4	5	1	7	1	2	1	1	17
	Team					0	2	2							
	Totals		20-47	5-13	20-31	6	1	25	15	65	16	10	2		200
	FG % 1st Half: 8-25 32.0%	21	nd half: 12	-22 54.		ne:	20-47	4	2.6%						Deadball

FT % 1st Half: 11-16 68.8% 2nd half: 3-5 60.0% Game: 5-13 38.5% FT % 1st Half: 11-16 68.8% 2nd half: -15 60.0% Game: 20-31 64.5% Officials: Scott Thornley, Bob Staffen, Darron George Technical fouls: Valparaiso-None. #18/20 New Mexico-None Attendance: 15244

Score by periods

Last FG - VALPO 2nd-00:24, UNM 2nd-00:41.

Game #10 Valpo 62, Missouri State 54

Official Basketball Box Score -- Game Totals -- Final Statistics Valparaiso vs Missouri State 12/15/12 7:05 p.m. at JQH Arena, Springfield, Mo.

FG % 1st Half: 10-19 52.6% 2nd half: 10-17 58.8% Game: 20-36 3FG % 1st Half: 3-5 60.0% 2nd half: 1-4 25.0% Game: 4-9 FT % 1st Half: 8-11 72.7% 2nd half: 10-16 62.5% Game: 18-27

			Total	3-Ptr		Re	boun	ds							
Y#	Player		FG-FGA	FG-FGA	FT-FTA	Off	Def	Tot	PF	TP	A	TO	Blk	Sti	Min
45	BROEKHOFF, Ryan	f	3-7	3-5	6-6	1	8	9	2	15	3	2	3	1	37
55	VAN WIJK, Kevin	f	2-4	0-0	5-6	3	6	9	4	9	1	2	1	0	25
33	BOGAN, Will	g	0-4	0-3	1-2	0	0	0	0	1	0	1	0	0	10
12	BOGGS, Ben	g	1-3	1-3	0-1	1	3	4	0	3	1	0	0	1	24
15	BUGGS, Erik	g	0-3	0-2	2-6	1	3	4	3	2	3	5	0	-1	29
12	COLEMAN, Jordan		1-2	0-1	0-0	1	0	1	0	2	0	0	0	0	13
94	DORITY, LaVonte		4-7	3-6	9-10	1	1	2	4	20	2	3	0	2	24
35	CAPOBIANCO, Bobby		4-7	0-1	2-5	1	2	3	3	10	2	2	0	0	27
14	FERNANDEZ, Vashil		0-0	0-0	0-0	0	0	0	0	0	0	1	0	0	1
23	KENNEY, Matt		0-0	0-0	0-0	0	0	0	0	0	1	0	0	1	10
	Team					2	3	5							
	Totals		15-37	7-21	25-36	11	26	37	16	62	13	16	4	6	200
,	FG % 1st Half: 8-20 40.0%	2п	d half: 7-	-17 41.3		ne:	15-37	4	0.5%						Deadball

3FG % 1st Half: 3-11 27.3% 2nd half: 4-10 40.0% Game: 7-21 33.3% FT % 1st Half: 5-6 83.3% 2nd half: 20-30 66.7% Game: 25-36 69.4%

ssouri State 54 • 2-8

			Total	3-Ptr		Re	boun	ds							
m	Player		FG-FGA	FG-FGA	FT-FTA	Off	Def	Tot	PF	TP	Α	TO	Blk	Sti	Min
1	Keith Pickens	f	0-1	0-0	2-2	1	2	3	4	2	2	5	0	0	22
12	Christian Kirk	f	6-16	0-0	1-3	2	3	5	5	13	0	0	0	-1	30
00	Anthony Downing	g	6-13	1-1	0-1	0	3	3	2	13	1	3	0	0	38
11	Marcus Marshall	g	6-10	2-2	0-0	1	1	2	3	14	4	0	0	-1	34
80	Nathan Scheer	ġ	3-3	1-1	1-2	0	2	2	5	8	1	1	0	0	23
10	Tomie Aromona		1-2	0-1	2-4	0	0	0	3	4	2	0	0	-1	14
15	Drew Wilson		0-1	0-0	0-0	0	0	0	1	0	0	0	0	0	2
23	Dorrian Williams		0-3	0-1	0-0	0	3	3	3	0	3	-1	0	3	26
35	Bruce Marshall		0-1	0-0	0-0	0	0	0	2	0	0	1	0	0	11
	Team					1	0	1	1						
	Totals		22-50	4-6	6-12	5	14	19	29	54	13	11	0	6	200
	FG % 1st Half: 11-23 47.8%	2п	d half: 11	-27 40.7	7% Gar	ne:	22-50	4	4.0%					-	Deadball

3FG % 1st Half: 1-3 33.3% 2nd half: 3-3 100.0% Game: 4-6 66.7% FT % 1st Half: 3-6 50.0% 2nd half: 3-6 50.0% Game: 6-12 50.0% ficials: Jeff Spedoske, Gene Grimshaw, Toby Martinez chnical fouls: Valparaiso-None. Missouri State-TEAM. tendance: 5465 theer (MSU) fouls out at 0:51.

Score by periods	1st	2nd	Total
Valparaiso	24	38	62
Missouri State	26	28	54

Last FG - VALPO 2nd-03:21, MSU 2nd-00:30. Largest lead - VALPO by 12 2nd-06:34, MSU by 2 1st-02:39.



Game #12

Valpo 89, IUPUI 69

| FGFGA FGFGA FT-FTA | Off Def Tot | FF | TP | A TO Bik Sti Min | Tot |

Total 3-Per Rebounds | Rebounds | Rebounds | Republic | Rebounds | Rebounds | Republic | Rebounds |

IUPUI vs Valparaiso 12/20/12 7:05 p.m. at Valparaiso, Ind. ARC)

3-6 2-5 8-12 3-4 2-5 0-0 0-2 2-4 0-0 2-3 0-0 0-2

FG % 1st Half: 13-26 50.0% 2nd half: 11-27 40.7% Game: 24-53 45.3% 3FG % 1st Half: 6-9 66.7% 2nd half: 1-5 20.0% Game: 7-14 50.0% FT % 1st Half: 6-6 100.0% 2nd half: 8-8 100.0% Game: 14-14 100.0%

IIIPIII 69 • 4-10

B Player

30 Donovan GIBBS

41 Ian CHILES

52 Greg RICE

52 Sean ESPOSITO

54 John HART

11 Lyonell GAINES

15 Jordan SHANKLIN

16 Cameron LOEPKER

27 P.J. HUBERT

Team

Team Totals

Valparaiso 89 • 8-4

Player
BROEKHOFF, Ryan
VAN WILK, Kevin
DORITY, LaVonte
BOGGS, Ben
KENNEY, Matt
BOGAN, Will
CAPOBIANCO, Bobby
ROSSI, Alex
FERNANDEZ, Vashil
BUGGS, Erik

BUGGS. Erik

Score by periods

Contact: AARON LEAVITT Aaron.Leavitt@valpo.edu

Office: 219.464.6953 Cell: 219.476.6680 www.valpoathletics.com

Valpo Sports Media Relations Athletics-Recreation Center 1009 Union Street Valparaiso IN 46383

Game #11 Oakland 70, Valpo 68

Official Basketball Box Score — Game Totals — Final Statistics Valparaiso vs Oakland 12/17/12 7:00 p.m. at Rochester, Mich. (O'rena

Valparaiso 68 • 7-4

		Total	3-Ptr		Re	boun	ds							
£	Player	FG-FGA	FG-FGA	FT-FTA	Off	Def	Tot	PF	TP	Α	TO	Blk	Stl	Min
4	BROEKHOFF, Ryan f	4-10	2-8	0-0	1	9	10	1	10	1	1	0	2	32
5	5 VAN WIJK, Kevin f	4-6	0-0	3-3	0	3	3	5	11	0	3	1	0	23
0	BOGAN, Will g	0-0	0-0	0-0	0	1	1	0	0	0	- 1	0	0	7
1	2 BOGGS, Ben g	5-5	1-1	0-0	0	-1	1	2	11	0	-1	0	0	22
1	s BUGGS, Erik g	2-2	0-0	0-0	1	3	4	4	4	3	4	0	2	26
0.	2 COLEMAN, Jordan	3-7	0-3	0-2	3	-1	4	0	6	2	2	0	1	16
0	DORITY, LaVonte	5-14	1-6	3-4	0	1	1	2	14	3	4	1	0	30
0	s CAPOBIANCO, Bobby	3-6	2-2	1-1	0	9	9	3	9	0	-1	1	0	23
1	FERNANDEZ, Vashil	0-0	0-0	0-0	0	0	0	0	0	0	0	0	0	0+
2	3 KENNEY, Matt	1-3	1-3	0-0	0	-1	1	2	3	3	2	0	0	21
	Team				1	3	4							
	Totals	27-53	7-23	7-10	6	32	38	19	68	12	19	3	5	200
			-30 50.0			27-53		0.9%						Deadball
			13 23.			7-23		0.4%					F	bebounds
	FT % 1st Half: 4-5 80.0% 2r	nd half: 3	-5 60.0	0% Gar	ne:	7-10	7	0.0%						0

Oakland 70 • 4-7

		Total	3-Ptr		Re	boun	ds .							
au	Player	FG-FGA	FG-FGA	FT-FTA	Off	Def	Tot	PF	TP	Α	TO	Blk	Stl	Min
15	Drew Valentine f	1-4	0-1	2-3	2	4	6	2	4	1	2	1	2	37
42	Corey Petros f	4-12	0-0	4-6	1	5	6	1	12	0	0	-1	0	33
03	Travis Bader g	3-12	2-8	8-9	1	2	3	3	16	1	- 1	0	0	38
10	Duke Mondy g	6-15	1-3	3-5	2	3	5	2	16	4	3	-1	3	36
33	Ryan Bass g	7-13	2-3	0-0	0	3	3	5	16	2	2	0	2	27
02	Dante Williams	1-1	0-0	0-0	0	- 1	1	0	2	0	0	0	0	7
21	Raphael Carter	0-0	0-0	0-0	0	0	0	2	0	0	0	2	0	7
22	Mitch Baenziger	0-0	0-0	0-0	0	0	0	0	0	0	0	0	0	0+
24	Matt Poches	1-3	0-0	2-2	0	3	3	0	4	0	0	0	2	15
	Team				3	2	5				_1			
	Totals	23-60	5-15	19-25	9	23	32	15	70	8	9	5	9	200

Score by periods	1st	2nd	Total
Valparaiso	32	36	68
Ookland	3.4	36	70

Last FG - VALPO 2nd-04:51, OU 2nd-00:20.	

Points VALPO OU	In Paint 38 28	Off T/O 8 14	2nd Chance 9 7	Fast Break 4 3	Bench 32 6
			6 times. jed - 9 time	s.	

Last FG - VALPO 2nd-04:51, OU 2nd-00:20. Largest lead - VALPO by 9 2nd-04:51, OU by 10 2nd-17:15.

st FG - IUPUI 2nd-01:10, VALPO 2nd-00:21. irgest lead - IUPUI by 7 1st-16:03, VALPO by 21 2nd-11:08 Score tied - 8 times. Lead changed - 4 times. **Game #15**

Loyola 63, Valpo 54

Total 3-Ptr Rebounds

32-64 4-21 21-26 17 24 41 16

Official Basketball Box Score - Game Totals - Final Statistics

FG % 1st Half: 15-28 53.6% 2nd half: 17-36 47.2% Game: 32-64 3FG % 1st Half: 3-11 27.3% 2nd half: 1-10 10.0% Game: 4-21 FT % 1st Half: 7-11 63.6% 2nd half: 14-15 93.3% Game: 21-26

Loyola vs Valparaiso 01/02/13 7:05 p.m. at Valparaiso, Ind. (ARC)

fficials: Jamie Luckie, Rob Kruger, Paul Szelc achnical fouls: IUPUI-TEAM. Valparaiso-None. tendance: 1644

Lovola 63 • 10-3 (1-0)

aa	Player		FG-FGA	FG-FGA	FT-FTA	Off	Def	Tot	PF	TP	Α	TO	Blk	Stl	Min
02	HICKS, Jordan	f	2-3	0-0	0-0	1	5	6	1	4	3	2	0	4	32
24	AVERKAMP, Ben	f	4-10	0-1	8-9	0	5	5	2	16	5	3	4	1	36
01	PAYNE, Cully	g	4-9	3-6	2-3	1	- 1	2	2	13	7	5	0	2	33
05		g	2-4	1-2	0-0	1	3	4	0	5	0	0	0	0	27
32	THOMAS, Christian	g	6-10	0-0	2-4	2	4	6	4	14	0	2	1	1	28
04	TURK, Devon		3-6	2-5	1-2	0	- 1	- 1	1	9	0	0	0	0	22
22			0-2	0-1	0-0	1	- 1	2	1	0	- 1	- 1	0	0	5
23			1-3	0-0	0-0	1	3	4	1	2	- 1	1	0	0	11
25	OSBORNE, Nick		0-0	0-0	0-0	1	0	1	2	0	0	0	0	0	6
	Team					0	3	3							
	Totals		22-47	6-15	13-18	8	26	34	14	63	17	14	5	8	200
	FG % 1st Half: 10-24 41.7% 3FG % 1st Half: 5-10 50.0%	21	nd half: 1	-23 52.: -5 20.:	0% Gar	ne:	22-47 6-15	4	6.8%						Deadball Debounds
	FT % 1st Half: 1-3 33.3%	21	nd half: 12	-15 80.0	0% Gar	me:	13-18	7.	2.2%						

aa	Player		FG-FGA	FG-FGA	FT-FTA	Off	Def	Tot	PF	TP	Α	TO	Blk	Stl	Min
45	BROEKHOFF, Ryan	f	6-12	3-5	0-0	0	7	7	2	15	4	2	0	0	36
55	VAN WIJK, Kevin	f	4-8	0-0	2-4	4	3	7	3	10	0	2	1	2	25
04	DORITY, LaVonte	g	1-7	0-2	8-8	1	- 1	2	1	10	0	3	1	1	23
12	BOGGS, Ben	g	2-6	0-3	0-0	1	2	3	2	4	1	- 1	0	2	25
23	KENNEY, Matt	g	1-3	0-0	0-0	0	2	2	0	2	2	0	0	0	21
02	COLEMAN, Jordan		1-4	0-0	0-0	3	0	3	2	2	0	0	1	1	18
03	BOGAN, Will		0-3	0-3	0-0	0	1	- 1	0	0	0	3	0	1	13
05	CAPOBIANCO, Bobby		1-5	0-0	0-0	0	3	3	3	2	0	- 1	1	0	15
14	FERNANDEZ, Vashil		0-0	0-0	0-0	0	0	0	0	0	0	0	0	0	0+
15	BUGGS, Erik		4-8	1-2	0-0	0	2	2	4	9	1	1	0	2	24
	Team					1	- 1	2							
	Totals		20-56	4-15	10-12	10	22	32	17	54	8	13	4	9	200
FG % 1st Half: 10-34 29.4% 2nd half: 10-22 45.5% Game: 20-56 35.7%											Deadball Debounds				

Total 3-Ptr

Score by periods	1st	2nd	Total
Loyola	26	37	63
Valparaiso	24	30	54

Game #13 Valpo 79, Purdue Calumet 51

Official Basketball Box Score -- Game Totals -- Final Statistics Purdue Calumet vs Valparaiso 12/22/12 1:35 p.m. at Valparaiso, Ind. ARC)

Purdue Calumet 51

			TULA	3-FU		Rθ	DUUII	us							
	øø	Player	FG-FGA	FG-FGA	FT-FTA	Off	Def	Tot	PF	TP	Α	то	Blk	Sti	Mir
ı	30	Tucker, Trent f	0-0	0-0	0-0	0	1	1	3	0	2	0	0	0	10
١ ا	03	Gordon, Warren g	6-9	1-1	3-3	0	2	2	0	16	2	2	0	- 1	24
.	05	Jackson, Martel g	2-8	1-2	0-1	1	5	6	4	5	- 1	4	0	- 1	2
)	10	Allen, Noah g	0-1	0-0	1-2	1	0	- 1	2	- 1	- 1	- 1	0	4	16
	24	Richardson, Roddy g	1-5	0-2	0-0	1	0	1	3	2	1	1	0	0	20
П	00	Hensen, Ryan	0-0	0-0	0-0	0	0	0	0	0	0	- 1	0	0	- 4
	02	McGee, Daniel	1-3	1-2	0-0	2	0	2	0	3	0	1	0	0	8
)	11	Williams, Kedric	3-7	1-2	0-0	2	3	5	2	7	0	3	0	0	23
	12	Ridlen, Drew	2-6	1-4	0-0	0	1	1	3	5	1	0	0	0	12
П	22	Davis, Aaron	2-3	0-0	1-2	0	0	0	1	5	0	- 1	0	0	- 11
	23	Anderson, Andrew	0-2	0-0	0-2	0	1	1	2	0	2	1	0	0	8
1	25	Tolliver, Antonio	0-3	0-0	1-2	3	0	3	2	- 1	0	2	- 1	- 1	- 6
	34	Cooper, Leroy	0-3	0-1	0-0	0	1	1	0	0	2	2	0	0	13
	40	Burkhard, Jaime	3-8	0-1	0-0	3	4	7	5	6	0	3	0	- 1	24
s		Team				2	1_	3							
		Totals	20-58	5-15	6-12	15	19	34	27	51	12	22	1	8	200

FG % 1st Half: 10-26 38.5% 2nd half: 10-32 31.3% Game: 20-58 34.5% 3FG % 1st Half: 1-7 14.3% 2nd half: 4-8 50.0% Game: 5-15 33.3% FT % 1st Half: 4-7 57.1% 2nd half: 2-5 40.0% Game: 6-12 50.0%

6 200

In Off 2nd Fast
Paint T/O Chance Break Bench
22 2 12 4 12
52 16 23 18 23

			I otal	3-Ptr		Re	bour	ıds							
aa	Player		FG-FGA	FG-FGA	FT-FTA	Off	Def	Tot	PF	TP	Α	TO	Blk	Stl	Min
05	CAPOBIANCO, Bobby	f	2-3	0-1	0-0	1	6	7	1	4	1	4	2	- 1	23
55	VAN WIJK, Kevin	f	5-7	0-0	0-2	3	4	7	2	10	1	3	- 1	2	17
04	DORITY, LaVonte	g	4-8	1-3	10-12	0	3	3	2	19	4	4	0	2	29
12	BOGGS, Ben	g	4-6	1-2	3-3	1	3	4	0	12	0	- 1	0	0	20
23	KENNEY, Matt	g	2-7	0-3	0-0	0	0	0	1	4	3	0	0	2	20
02	COLEMAN, Jordan		3-8	1-3	1-2	1	2	3	4	8	- 1	2	0	4	20
03	BOGAN, Will		5-7	4-6	0-0	0	- 1	1	2	14	0	0	0	2	21
10	ROSSI, Alex		2-3	1-2	0-0	0	2	2	0	5	0	0	0	- 1	14
14	FERNANDEZ, Vashil		1-2	0-0	1-6	2	4	6	1	3	0	3	2	0	17
15	BUGGS, Erik		0-0	0-0	0-0	1	0	- 1	1	0	3	- 1	0	2	19
	Team					0	_ 1	_ 1							
I –	Totals		28-51	8-20	15-25	9	26	35	14	79	13	18	5	16	200
	FG % 1st Half: 18-32 56.3%			-19 52			28-51		4.9%						Deadba

3FG % 1st Halft: 4-12 33.3% 2nd halft: 4-8 50.0% Game: 8-20 40.0% FT % 1st Halft: 9-12 75.0% 2nd halft: 6-13 46.2% Game: 15-25 60.0% cials: Steven Skiles, Tyler Kumpf, Nathan Bemis hnical fouls: Purdue Calumet-None. Valparaiso-None

st FG - PUC 2nd-03:47, VALPO 2nd-04:10. rgest lead - PUC by 2 1st-19:38, VALPO by 28 2nd-05:49.

Score tied - 1 time. Lead changed - 1 time.

Game #16 Valpo 74, Cleveland State 50

Official Basketball Box Score -- Game Totals -- Final Statistics
Cleveland State vs Valparaiso
01/04/13 6:00 p.m. at Valparaiso, Ind. (ARC)

leveland State 50 • 8-7 (0-1)

			Total	3-Ptr		Re	boun	ds							
aα	Player		FG-FGA	FG-FGA	FT-FTA	Off	Def	Tot	PF	TP	Α	TO	Blk	Stl	Min
33	KAMCZYC, Tim	f	0-7	0-4	0-0	1	3	4	1	0	2	0	0	0	23
04	LONG, Devon	С	0-2	0-0	0-0	0	0	0	5	0	0	- 1	0	0	10
01	DOUGLAS, Sebastia	an g	1-3	0-1	1-2	0	2	2	2	3	0	- 1	0	-1	20
11	LOMOMBA, Junior	g	1-3	0-0	5-6	0	0	0	5	7	0	2	0	2	18
31	LEE, Charlie	g	2-8	1-4	0-0	1	3	4	2	5	3	4	0	-1	35
00	IVORY, Josh		0-2	0-1	0-0	0	0	0	1	0	0	0	0	0	6
02	FORBES, Bryn		3-9	0-5	6-6	0	1	1	0	12	0	- 1	0	0	27
20	VEIRA, Raphael		0-1	0-0	0-0	0	0	0	0	0	0	0	0	0	2
21	MASON, Marlin		0-2	0-2	6-6	0	8	8	3	6	1	3	1	-1	29
24	NDAYE, Luda		7-12	0-1	1-3	2	4	6	2	15	0	0	1	3	26
32	SCALES, Aaron		1-1	0-0	0-0	0	0	0	0	2	0	- 1	1	0	4
	Team					1	1	2							
	Totals		15-50	1-18	19-23	5	22	27	21	50	6	13	3	8	200
3	FG % 1st Half: 1-10	10.0% 2	nd half: (-24 37.9 0-8 0.9 1-16 87.9	0% Gar	ne:	15-50 1-18 19-23		0.0% 5.6% 2.6%						Deadta tebouni 3.1
	гі 76 ізіпанГ. 5-7 .	/1.976 ZI	ru nart: 14	FID 87.3	276 GBI	me:	18-23	. 8	2.0%						-, -

ı			Total	3-Ptr		Re	boun	ds							
Ŀ	# Player		FG-FGA	FG-FGA	FT-FTA	Off	Def	Tot	PF	TP	Α	TO	Blk	Stl	Min
4	s BROEKHOFF, Ryan	f	3-7	1-3	3-3	2	10	12	2	10	2	0	0	0	30
5	is VAN WIJK, Kevin	f	2-4	0-0	2-2	2	4	6	3	6	2	- 1	0	0	20
0	BOGAN, Will	g	5-6	3-4	0-0	0	2	2	1	13	3	3	0	-1	33
ŀ	5 BUGGS, Erik	g	2-2	0-0	1-3	0	2	2	4	5	3	5	- 1	4	25
12	3 KENNEY, Matt	g	5-14	3-10	1-4	2	1	3	1	14	3	1	- 1	0	25
0	2 COLEMAN, Jordan		3-9	1-5	2-2	2	6	8	3	9	-1	4	0	2	23
0	DORITY, LaVonte		3-7	1-3	2-3	1	1	2	4	9	-1	2	0	0	22
0	is CAPOBIANCO, Bobby		2-5	1-1	1-2	0	0	0	1	6	0	2	- 1	0	12
Ь	4 FERNANDEZ, Vashil		1-2	0-0	0-0	0	2	2	1	2	0	0	0	0	10
ı	Team					4	2	6							
Γ	Totals		26-56	10-26	12-19	13	30	43	20	74	15	18	3	7	200
ı	FG % 1st Half: 12-26 46.2%	2r	d half: 14	-30 46.	7% Gar	ne:	26-56	- 4	6.4%						Deadbal
ı				-13 38.			10-26		8.5%					F	lebound
1	FT % 1st Half: 6-10 60.0%	2r	d half: 6	-9 66.	7% Gar	me:	12-19	6	3.2%						1,1

Score by periods

Last FG - CSU 2nd-00:26, VALPO 2nd-00:43. Largest lead - CSU None, VALPO by 26 2nd-00:47

Official Basketball Box Score -- Game Totals -- Final Statistics Valparaiso vs Murray State 12/29/12 2 p.m. at Murray, Ky.

au	Player		FG-FGA	FG-FGA	FT-FTA	Off	Def	Tot	PF	TP	Α	то	Blk	Stl	Min
04	DORITY, LaVonte	*	3-14	1-4	1-2	1	1	2	2	8	1	2	0	2	28
12	BOGGS, Ben	*	1-4	1-4	4-4	0	2	2	2	7	0	0	0	0	23
23	KENNEY, Matt	*	2-2	0-0	0-0	0	3	3	1	4	4	3	- 1	0	22
45	BROEKHOFF, Ryan	*	6-12	3-6	3-4	2	6	8	2	18	0	2	0	-1	35
55	VAN WIJK, Kevin	*	4-8	0-0	0-0	5	4	9	5	8	1	3	0	2	22
02	COLEMAN, Jordan		3-6	1-1	3-5	0	4	4	1	10	0	3	0	2	16
03	BOGAN, Will		0-1	0-1	0-0	0	1	1	0	0	2	- 1	0	0	14
05	CAPOBIANCO, Bobby		3-4	0-0	1-1	4	2	6	2	7	0	- 1	- 1	0	18
15	BUGGS, Erik		2-3	0-0	0-2	0	3	3	4	4	2	2	0	2	22
	Team					3	1	4							
_	Totals		24-54	6-16	12-18	15	27	42	19	66	10	17	2	9	200
	FG % 1st Half: 11-25 44.0% 3FG % 1st Half: 1-6 16.7%	2r	nd half: 5	3-29 44. -10 50.	0% Gar		24-54 6-16	3	4.4% 7.5%						Deadball lebounds

Game #14

Valpo 66, Murray State 64

Murray State 64 • 9-3

g			FG-FGA	FG-FGA	FT-FTA	Off	Def	Tot	PF	TP	Α	TO	Blk	Stl	Min
0.	1 WILSON, Stacy	*	2-10	2-7	0-1	1	6	7	3	6	1	0	1	0	31
02	2 DANIEL, Ed	*	6-9	0-0	2-3	3	3	6	2	14	0	3	2	0	24
00	3 CANAAN, Isaiah	*	8-21	3-9	5-7	0	3	3	1	24	6	3	0	-1	39
13	GARRETT, Brandon	*	1-3	0-0	0-0	2	0	2	4	2	0	2	0	3	22
23	3 FIELDS, Dexter	*	4-6	4-6	0-0	0	2	2	2	12	2	0	0	- 1	34
11	1 FORD, CJ		0-1	0-0	1-2	0	0	0	0	1	0	- 1	0	0	6
12	2 RAMBO, Tyler		0-0	0-0	0-0	0	0	0	1	0	0	0	0	0	2
14	4 MCCREE, Erik		0-1	0-1	0-0	0	2	2	3	0	0	0	0	0	4
3	1 MOSS, Jeffery		0-1	0-0	2-2	0	1	1	1	2	1	3	0	0	21
34	GILMORE, Terron		1-1	0-0	1-1	0	1	1	0	3	0	- 1	0	0	12
35	5 HENDERSON, Zay		0-0	0-0	0-0	0	1	1	1	0	0	0	0	0	5
	Team					-1	0	1							
	Totals		22-53	9-23	11-16	7	19	26	18	64	10	13	3	5	200
	FG % 1st Half: 11-29 37.9% 3FG % 1st Half: 4-12 33.3%			I-24 45.1 -11 45.5			22-53 9-23		1.5% 9.1%						Deadbal Rebound
	FT % 1st Half: 5-8 62.5%	2r	nd half: 6	8-8 75.0	0% Gar	ne:	11-16	6	8.8%						2

Score by periods



Game #18

Valpo 76, Milwaukee 52

Total 3-Ptr Rebounds
FOFCAS | FOFCAS |

G-FGA FG-FGA FT-FTA Off Def Tot PF

Game: 29-59 Game: 12-31 Game: 6-11

29-59 12-31 6-11 11 27

2nd half: 16-26 2nd half: 5-13 2nd half: 6-11

0-3 4-9 1-4

1-4 4-12 6-16 0-0 0-1 2-5

17-50 2-12

FG % 1st Half: 7-24 29.2% 2nd half: 10-26 38.5% Game: 17-50 34.0% 3FG % 1st Half: 1-6 16.7% 2nd half: 1-6 16.7% Game: 2-12 16.7% FT% 1st Half: 5-8 62.5% 2nd half: 11-13 46.6% Game: 16-21 76.7%

Official Basketball Box Score -- Game Totals -- Final Statistics

Valparaiso 76 • 13-5, 3-1 HL

Player BROEKHOFF, Ryan VAN WIJK, Kevin BOGAN, Will

BUGGS, Erik

KENNEY, Matt COLEMAN, Jordan DORITY, LaVonte CAPOBIANCO, Bobby BOGGS, Ben FERNANDEZ, Vashil

FG % 1st Half: 13-33 39.4% 3FG % 1st Half: 7-18 38.9% FT % 1st Half: 0-0 0.0%

Milwaukee 52 • 4-13, 0-3 HL

Player

RELM, Kyle

HARRIS, Demetriu

HARRIS, Demetriu

AARON, Jordan

GULLEY, Paris

ROELKE, Mitch RICHARD, Evan PANOSKE, J.J. ARIANS, Austin HAGGERTY, Ryan WOLF, Christian

Contact: AARON LEAVITT Aaron.Leavitt@valpo.edu

Office: 219.464.6953 Cell: 219.476.6680 www.valpoathletics.com

25 25 15

7 200

12

5 200

In Off 2nd Fast
Paint T/O Chance Break Bench
32 8 15 14 17
24 13 6 2 5

Score tied - 0 times. Lead changed - 0 times

Valpo Sports Media Relations Athletics-Recreation Center 1009 Union Street Valparaiso IN 46383

Game #17 Valpo 75, UIC 70

Official Basketball Box Score – Game Totals – Final Statistics Valparaiso vs UIC Flames 1-9-13 7:10 p.m. at Chicago, III. UIC Pavilion)

Valparaiso 75 • 12-5 2-1 HL)

au	Player		FG-FGA	FG-FGA	FT-FTA	Off	Def	Tot	PF	TP	Α	TO	Blk	Stl	Min
45	BROEKHOFF, Ryan	f	7-13	3-6	4-5	2	8	10	0	21	1	4	0	0	31
55	VAN WIJK, Kevin	f	4-5	0-0	8-8	0	3	3	5	16	0	4	0	0	23
03	BOGAN, Will	g	0-5	0-5	2-2	1	0	- 1	1	2	0	0	0	0	29
15	BUGGS, Erik	g	2-3	0-0	0-1	1	2	3	3	4	2	2	0	1	25
23	KENNEY, Matt	g	0-2	0-1	4-4	0	3	3	1	4	3	2	1	0	28
02	COLEMAN, Jordan		0-1	0-1	2-2	0	3	3	1	2	0	0	0	0	16
04	DORITY, LaVonte		6-11	3-5	3-4	0	- 1	- 1	0	18	4	2	0	1	25
05	CAPOBIANCO, Bobby		2-3	0-0	2-4	1	5	6	5	6	0	- 1	0	1	16
12	BOGGS, Ben		1-1	0-0	0-0	0	0	0	0	2	1	0	0	0	7
	Team					1	0	- 1							
	Totals		22-44	6-18	25-30	6	25	31	16	75	11	15	1	3	200

FG % 1st Half: 9-21 42.9% 2nd half: 13-23 56.5% Game: 22-44 50.0% 3FG % 1st Half: 2-11 18.2% 2nd half: 4-7 57.1% Game: 6-18 33.3% FT % 1st Half: 13-14 92.9% 2nd half: 12-16 75.0% Game: 25-30 83.3%

UIC Flames 70 • 10-6 1-2 HL)

		. I Utal	J*FU		ne.	DOUII	us .							
au	Player	FG-FGA	FG-FGA	FT-FTA	Off	Def	Tot	PF	TP	Α	TO	Blk	Stl	Min
10	Brown,Marc f	0-3	0-0	0-0	1	- 1	2	0	0	1	2	0	1	30
13	Humes, Hayden f	5-10	2-3	0-0	1	0	- 1	5	12	-1	-1	0	1	29
34	Crittle, Josh	6-14	0-0	4-4	2	5	7	4	16	2	0	1	0	30
01	Barnes, Daniel g	3-9	0-4	0-0	1	7	8	2	6	2	2	0	8	36
84	Talton,Gary g	6-8	2-2	11-11	0	3	3	4	25	4	2	0	1	32
03	Miller, Joey	1-2	0-0	1-1	0	0	0	1	3	0	1	1	0	14
23	Parker, Jay	2-5	0-0	2-2	0	- 1	- 1	0	6	1	0	0	0	12
33	Fells,Ahman	0-1	0-0	0-0	0	0	0	2	0	0	0	0	1	8
40	Wiegand, Jake	1-1	0-0	0-0	1	0	- 1	1	2	0	0	0	0	3
44	Simonton,Will	0-3	0-0	0-0	1	2	3	3	0	0	0	0	0	6
	Team				0	0	0				1			
	Totals	24-56	4-9	18-18	7	19	26	22	70	11	9	2	12	200

FG % 1st Half: 11-28 39.3% 2nd half: 13-28 46.4% Game: 24-56 42.9% 3FG % 1st Half: 0-1 0.0% 2nd half: 4-8 50.0% Game: 4-9 44.4% FT % 1st Half: 8-8 100.0% 2nd half: 10-10 100.0% Game: 18-18 100.0%

Officials: Brad Gaston, Jerry Heater, Rob Kruger Technical fouls: Valparaiso-None. UIC Flames-None Attendance: 3040

Score by periods	1st	2nd	Total
Valparaiso	33	42	75
UIC Flames	30	40	70

Official Basketball Box Score -- Game Totals -- Final Statistics Wright State vs Valparaiso 01/19/13 7:05 p.m. at Valparaiso, Ind. (ARC)

Last FG - VALPO 2nd-00:24, UIC 2nd-00:01.
Larnest lead - VALPO by 7 1st-11:22 LHC by 9 2nd-15:20

Wright State 63 • 13-5 (4-1)

BW Player

22 DARLING, Cole

43 SLEDGE, Tavares

44 SRIFFIN, Kendall

45 VEST, Matt

46 YOUNG, Jerran

BRAMANTI, Joe

Valparaiso 69 • 15-5 (5-1)

Player BROEKHOFF, Ryan VAN WIJK, Kevin BOGAN, Will BUGGS, Erik KENNEY, Matt COLEMAN, Jordan DORITY, LaVonte CAPOBIANCO, Bobby BOGGS, Ben

BOGGS, Ben FERNANDEZ, Vashil

Points VALPO	In Paint 30	Off T/O	2nd Chance 7	Fast Break 0	Bench 28
UIC	26	23	4	4	11

Score tied - 13 times. Lead changed - 5 times.

Game #20

Valpo 69, Wright State 63

Total 3-Ptr Rebounds | Rebounds | Rebounds | Ref-Ged | Re-Freta | Fter | Rebounds | Ref-Ged | Re-Freta | Fter | Rebounds | Ref-Ged | Re-Freta | Ref-Ged | Re-Freta | Ref-Ged | Re-Freta | Ref-Ged |

21-49 3-11 18-25 7 25 32 21 63 13 9 0

| Total | 3-Pir | Rebounds | FG-FGA | F

2nd half: 9-24 37.5% Game: 21-49 42.9% 2nd half: 0-2 0.0% Game: 3-11 27.3% 2nd half: 11-16 68.8% Game: 18-25 72.0%

Game #21 Valpo 73, Green Bay 61

Official Basketball Box Score -- Game Totals -- Final Statistics Green Bay vs Valparaiso 01/23/13 7:05 p.m. at Valparaiso, Ind. ARC)

Fechnical touis: Valiparaiso-ivorie, intrivauxee-ivorie, Attendance: 3048 VALPO #55 Kevin Van Wijk fouled out with 4:44 remaining

ast FG - VALPO 2nd-00:45, UWM 2nd-02:47. argest lead - VALPO by 26 2nd-06:59, UWM None

Green Bay 61 • 10-10 4-3)

6 200

ь	σσ	Player		FG-FGA	FG-FGA	FT-FTA	Off	Def	Tot	PF	TP	Α	TO	Blk	Stl	Min
Г	04	FOUSE, Jordan	f	2-3	0-0	1-2	2	7	9	5	5	0	2	1	0	28
п	22	TURNER, Daniel	f	2-3	1-1	0-0	1	- 1	2	5	5	0	- 1	0	0	14
П	21	BROWN, Alec	С	6-13	1-3	5-6	3	3	6	3	18	2	3	2	1	33
ь	01	MUHAMMAD, Sulta	n g	0-0	0-0	0-0	0	0	0	0	0	0	- 1	0	0	6
П	24	SYKES, Keifer	g	5-14	1-4	4-5	0	3	3	3	15	4	4	0	1	39
ь	02	STEFAN, Cole		1-4	1-2	1-2	0	- 1	- 1	4	4	- 1	0	0	4	18
L	12	LOVE, Carrington		0-4	0-1	0-0	2	- 1	3	2	0	4	- 1	0	0	21
ı	13	CERRONI, Kam		0-3	0-3	2-2	0	0	0	2	2	0	0	0	0	15
ŀ	44	COUGILL, Brennan		4-7	0-3	4-4	1	6	7	2	12	1	4	0	0	26
I.		Team					1	_ 1	2							
Г		Totals		20-51	4-17	17-21	10	23	33	26	61	12	16	3	6	200
	31	FG % 1st Half: 2-8	25.0% 2	nd half: 2	1-26 42. 2-9 22. 3-9 66.	2% Gar	ne:	20-51 4-17 17-21	2	9.2% 3.5% 1.0%						Deadball Debounds

aa	Player		FG-FGA	FG-FGA	FT-FTA	Off	Def	Tot	PF	TP	Α	TO	Blk	Stl	Min
45	BROEKHOFF, Ryan	f	2-7	1-5	14-15	1	8	9	0	19	1	2	2	0	35
55	VAN WIJK, Kevin	f	4-7	0-0	4-5	1	2	3	3	12	2	0	1	1	24
03	BOGAN, Will	g	1-4	1-3	4-4	0	0	0	1	7	1	0	0	1	30
15	BUGGS, Erik	g	4-8	1-3	0-0	0	0	0	3	9	5	- 1	0	6	33
23	KENNEY, Matt	g	3-9	1-4	3-4	2	7	9	3	10	3	- 1	2	0	29
02	COLEMAN, Jordan		2-4	1-2	0-0	0	1	- 1	1	5	0	1	0	0	16
04	DORITY, LaVonte		1-5	0-3	2-4	0	1	1	1	4	1	2	0	1	16
05	CAPOBIANCO, Bobby		3-5	1-1	0-1	3	2	5	4	7	0	0	0	0	16
12	BOGGS, Ben		0-0	0-0	0-0	0	0	0	1	0	0	- 1	0	0	1
14	FERNANDEZ, Vashil		0-0	0-0	0-0	0	0	0	0	0	0	0	0	0	0+
	Team					0	3	3							
Γ	Totals		20-49	6-21	27-33	7	24	31	17	73	13	8	5	9	200
	FG % 1st Half: 11-28 39.3% 3FG % 1st Half: 4-14 28.6% FT % 1st Half: 8-11 72.7%	2r	d half: 2	21 42.9 -7 28.6	5% Gar	ne:	20-49 6-21 27-33	2	0.8% 8.6%						Deadball Rebounds 4

Total 3-Ptr

Score by periods

ist FG - GB 2nd-00:20, VALPO 2nd-01:40. iroest lead - GB None, VALPO by 16 1st-08:41

Off T/O 9 14 Chance 11 5

Game #19 Valpo 89, Detroit 88

Official Basketball Box Score – Game Totals – Final Statistics Valparaiso vs Detroit 1/17/13 7:00 p.m. at Calihan Hall (Detroit, Mich.

Valparaiso 89 • 14-5 (4-1

ı				Total	3-Ptr		Re	boun	ds							
ı	ma	Player		FG-FGA	FG-FGA	FT-FTA	Off	Def	Tot	PF	TP	Α	TO	Blk	Stl	Min
ı	45	BROEKHOFF, Ryan	f	4-10	2-3	8-8	3	6	9	2	18	5	2	2	3	35
ı	55	VAN WIJK, Kevin	f	13-15	0-0	5-7	3	2	5	0	31	1	2	- 1	0	30
ı	03	BOGAN, Will	g	1-5	1-3	0-0	0	0	0	1	3	1	2	0	0	28
ı	15	BUGGS, Erik	g	3-11	0-3	2-3	3	2	5	4	8	6	3	0	2	28
ı	23	KENNEY, Matt	g	4-5	4-5	0-0	0	4	4	2	12	4	1	1	0	30
ı	02	COLEMAN, Jordan		0-1	0-1	0-0	0	3	3	4	0	0	- 1	0	0	13
ı	04	DORITY, LaVonte		4-10	0-2	1-2	0	2	2	1	9	4	4	0	0	20
ı	05	CAPOBIANCO, Bobby		3-6	0-0	0-0	4	1	5	3	6	0	0	0	-1	9
ı	12	BOGGS, Ben		0-1	0-1	2-2	0	1	- 1	1	2	1	0	0	0	6
ı	14	FERNANDEZ, Vashil		0-0	0-0	0-0	0	0	0	0	0	0	0	0	0	- 1
ı		Team					4	0	4							
ı		Totals		32-64	7-18	18-22	17	21	38	18	89	22	15	4	6	200
	3	FG % 1st Half: 12-32 37.5% FG % 1st Half: 1-8 12.5% FT % 1st Half: 7-7 100.0%	21	nd half: 6)-32 62 -10 60 -15 73	0% Ga	me:	32-64 7-18 18-22	3	0.0% 8.9% 1.8%						Deadba tebound 3.1

am HOWARD, JR., Juwan f 3.9 0.2 0.0 3 2.5 5 6 3 1 0 3 ANDERSON Doug f 8.41 0.91 1.42 2 2.41 1.71 0.1 1.23 MMINERATH, Nick f 12-17 4.7 8.8 0.4 4.3 3.6 1.0 0.3 3.2 5.5 3.4 7.4 6.8 5.2 1.3 0.0 0.2 2.2 1.0 3.2 5.5 3.4 7.4 6.8 5.2 1.3 0.0 0.4 4.4 3.36 1.0 0.0 3.2 5.5 3.4 7.4 6.8 5.2 1.3 0.0 0.4 4.4 3.36 1.0 0.0 3.2 5.5 3.4 7.4 6.8 5.2 1.3 0.0 0.0 1.1 1.2 2.4 0.2 2.0 0.0 0.0 1.1 1.0 1.2 2.0 0.0 1.1 1.0 1.1<																
© HOWARD, JR., Juwan f 3.9 0.2 0.0 3 2 5 5 6 3 1 0 3 2 ANDERSON, Doug f 8-11 0-1 1-4 2 2 4 1 17 0 1 2 3M MNERATH, Nick f 12-17 4-7 8-8 0 4 4 3 6 1 0 0 3 3 5 6 8 5 2 1 3 6 8 5 2 1 3 0 0 0 3 3 5 6 8 5 2 1 3 4 7 4 8 5 2 1 3 0	ı			Total	3-Ptr		Re	boun	ds							
22 ANDERSON Doug	aa	Player		FG-FGA	FG-FGA	FT-FTA	Off	Def	Tot	PF	TP	Α	TO	Blk	Stl	Min
3M MINDERATH, NICK f 12-17 4-7 8-8 0 4 4 3 36 1 0 0 3 3M MCCALLUM, Ray g 2-11 0-3 2-5 3 4 7 6 8 2 1 10 CALLISTE, Jasson g 6-10 1-2 1-1 1 1 2 2 14 2 2 0 0 3 11 BOUTTE, P.J. 1-3 0-0 0-0 1 1 2 2 4 2 2 0 0 2 0 2 0 0 2 0 0 0 0 1 1 2 2 4 0 2 0 0 0 0 1 1 0 0 0 0 0 1 1 0 0 0 0 0 1 1 0 0 0 0 1 1 1 0 0 0 0 1 1 1 0 0 0 0 1 1 1 0 0 0 0 1 1 1 0 0 0 0 1 1 1	02	HOWARD, JR., Juwan	f	3-9	0-2	0-0	3	2	5	5	6	3	1	0	0	35
am McCALLUM, Ray g 2-11 0-3 2-5 3 4 7 4 6 8 5 2 1 CALLISTE, Lasson g 6-10 1-2 1-11 1 1 2 14 2 0 0 0 II BOUTTE, P.J. 1-3 0-0 0-0 1 1 2 0 2 0 2 0 0 0 1 1 2 0 0 0 1 1 2 2 0 0 0 1 1 0 1 1 3 0 0 0 0 1 1 2 2 4 0 0 0 1 1 0 0 0 0 0 1 1 2 0 0 0 1 1 0 0 0 0 0 0 1 1 0 0 0 0 0 1	23	ANDERSON, Doug	f	8-11	0-1	1-4	2	2	4	1		0	- 1	- 1		31
0 CALLISTE, Jason 9 6-10 1-2 1-1 1 1 2 2 14 2 2 0 0 3 1 1 1 1 2 2 14 2 2 0 0 3 1 1 1 1 1 2 2 14 2 2 0 0 3 1 1 1 1 1 2 2 1 1 1	34	MINNERATH, Nick	f	12-17	4-7	8-8	0	4	4	3	36	1	0	0	3	33
BOUTTE P.L. 1-3 0-0 0-0 1 1 2 0 2 0 2 0 0 0 1 1 2 0 2 0 2 0 0 0 0 1 0 0 0 0 0	03	McCALLUM, Ray	g	2-11	0-3	2-5	3	4	7		6		5	2	- 1	35
1s NJOKI, Úgochukwu 2-2 0-0 0-1 1 1 2 2 4 0 0 2 0 2s LIPPERT, Jermaine 1-2 0-0 1-1 1 0 1 1 0 0 0 0 0 3 BRUINSMA, Evan 0-1 0-0 0-0 1 0 1 1 0 0 0 0 1 1 Team 1 35-66 5-15 13-20 13 16 29 19 88 14 11 5 7 20 F0% fat Half, 21-31 6.7.% 2nd half 14-35 400% Game: 35-66 50.0% 50.0% Death	10	CALLISTE, Jason	g	6-10	1-2	1-1	1	1	2	2	14	2	2	0	0	38
24 LIPPERT Jermaine 1-2 Q-0 1-1 1 0 1 1 3 0 0 0 0 1 1 1 8 BRUINSMA, Evan 0-1 0-0 0-0 1 0 1 0 0 0 0 1 1 1 1 0 0 0 0	11			1-3	0-0	0-0	1	- 1			2	0	2	0	0	6
33 BRUINSMA, Evan 0-1 0-0 0-0 1 0 1 0 0 0 0 1 1- Team 0-1 Totals 35-66 5-15 13-20 13 16 29 19 88 14 11 5 7 20 F6% 1st Half: 21-31 67.7% 2nd half 14-35 40.0% Game: 35-66 53.0% Dest	15	NJOKU, Ugochukwu		2-2	0-0	0-1	1	1	2	2		0	0	2	0	6
Team 0 1 1 8 1 1 5 7 20 Totals 35-66 5-15 13-20 13 16 29 19 88 14 11 5 7 20 F 0 % 1st Halt. 21-31 67.7% 2nd halt: 14-33 40.0% Game: 35-66 53.0% - 20 </td <td>21</td> <td>LIPPERT, Jermaine</td> <td></td> <td>1-2</td> <td>0-0</td> <td>1-1</td> <td>1</td> <td>0</td> <td>- 1</td> <td>1</td> <td>3</td> <td>0</td> <td>0</td> <td>0</td> <td>0</td> <td>2</td>	21	LIPPERT, Jermaine		1-2	0-0	1-1	1	0	- 1	1	3	0	0	0	0	2
Totals 35-66 5-15 13-20 13 16 29 19 88 14 11 5 7 20 FG % 1st Half: 21-31 67.7% 2nd half: 14-35 40.0% Game: 35-66 53.0% Deads	33	BRUINSMA, Evan		0-1	0-0	0-0	1	0	- 1	1	0	0	0	0	- 1	14
FG % 1st Half: 21-31 67.7% 2nd half: 14-35 40.0% Game: 35-66 53.0% Deadt		Team					0	- 1	- 1							
	Ι	Totals		35-66	5-15	13-20	13	16	29	19	88	14	11	5	7	200
																Deadba

3FG % 18t Halif: 4-6 65.7% 2nd nair: 1-9 11.1% Game: 5-15 33.3% FT % 1st Halif: 4-9 44.4% 2nd halif: 9-11 81.8% Game: 13-20 65.0%

ficials: Joseph DeRosa, Jeb Hartness, Chris Beaver chnical fouls: Valparaiso-None. Detroit-McCALLUM, Ray; CALLISTE, Jason tendance: 3418 mancht of the Horizon League Championship game from 2012 spoblanco was ejected with a flagrant 2 in the 2nd half

VALPO 50 14 17 9 17 UDM 50 23 6 10 9							
---	--	--	--	--	--	--	--

ist FG - VALPO 2nd-01:23, UDM 2nd-03:01. irgest lead - VALPO by 1 2nd-00:17, UDM by 22 2nd-17:08.

Score fied - 3 times. Lead changed - 1 time

Game #22

Youngstown State 80, Valpo 68

Official Basketball Box Score – Game Totals – Final Statistics Valparaiso vs Youngstown State 01/30/13 7:05 p.m. at Youngstown, Ohio (Beeghly Center)

Valparaiso 68 • 16-6, 6-2 HL

			rotai	3-Ptr		Re	Doun	us							
aa	Player		FG-FGA	FG-FGA	FT-FTA	Off	Def	Tot	PF	TP	Α	TO	Blk	Stl	Min
45	BROEKHOFF, Ryan	f	3-13	2-7	2-4	2	6	8	2	10	0	4	0	2	32
55	VAN WIJK, Kevin	f	4-8	0-0	6-8	3	1	4	2	14	0	2	1	0	28
03	BOGAN, Will	g	2-7	0-5	0-0	0	1	1	2	4	3	0	0	3	29
15	BUGGS, Erik	g	5-9	0-2	0-0	1	3	4	5	10	1	0	0	1	29
23	KENNEY, Matt	g	0-0	0-0	0-0	0	0	0	1	0	0	0	0	0	6
02	COLEMAN, Jordan		2-4	0-1	4-7	1	1	2	0	8	0	1	0	0	22
04	DORITY, LaVonte		4-10	1-3	4-5	2	1	3	4	13	1	3	0	1	25
05	CAPOBIANCO, Bobby		1-1	0-0	1-3	2	2	4	0	3	0	0	0	0	11
12	BOGGS, Ben		2-4	0-2	2-4	1	3	4	2	6	0	1	0	0	15
14	FERNANDEZ, Vashil		0-0	0-0	0-0	0	0	0	2	0	0	1	0	0	3
	Team					2	2	4							
П	Totals		23-56	3-20	19-31	14	20	34	20	68	5	12	1	7	200
	FG % 1st Half: 10-29 34.5% IFG % 1st Half: 2-15 13.3% FT % 1st Half: 6-9 66.7%	2r	nd half: 1	-27 48. -5 20. -22 59.	0% Ga	me:	23-56 3-20 19-31	1	1.1% 5.0% 1.3%						Deadba Seboun 4,1

Youngstown State 80 • 13-8, 5-3 HL

aa	Player		FG-FGA	FG-FGA	FT-FTA	Off	Def	Tot	PF	TP	Α	TO	Blk	Stl	Min
05	BELIN, Kamren	f	6-11	3-5	1-2	4	5	9	3	16	2	3	0	1	36
21	EARGLE, Damian	f	5-7	0-0	1-2	1	2	3	5	11	1	0	1	3	26
01	ALLEN, Blake	g	0-5	0-3	1-2	2	3	5	2	- 1	3	2	0	0	33
03	PERRY, Kendrick	g	8-12	4-7	8-11	1	10	11	3	28	2	1	0	2	38
11	COLE, DJ	g	2-10	0-2	4-4	0	4	4	3	8	3	4	0	1	35
04	AMIKER, Shawn		3-5	0-1	3-4	0	0	0	1	9	1	0	0	0	14
14	CHOJNACKI, Josh		0-0	0-0	0-0	0	0	0	0	0	0	0	1	0	1
20	HAIN, Bobby		1-3	0-0	2-2	2	2	4	2	4	0	0	0	0	12
33	WEBER, Ryan		1-1	1-1	0-0	0	0	0	1	3	0	0	0	0	4
34	PODOLSKY, Mike		0-0	0-0	0-0	0	0	0	0	0	0	0	0	0	1
	Team					0	1	1							
г	Totals		26-54	8-19	20-27	10	27	37	20	80	12	10	2	7	200
3	FG % 1st Half: 15-34 44.1' FG % 1st Half: 4-11 36.4' FT % 1st Half: 5-6 83.3'	% 2r	nd half: 4	i-20 55.i i-8 50.i i-21 71.	0% Ga	me:	26-54 8-19 20-27	4	8.1% 2.1% 4.1%						Deadbal Rebound 4

Score by periods	1st	2nd	Total
Valparaiso	28	40	68
Youngstown State	39	41	80

Score by periods

FG % 1st Half: 9-18 50.0% 2nd half: 12-26 46.2% Game: 21-44 3FG % 1st Half: 1-6 16.7% 2nd half: 7-15 46.7% Game: 8-21 FT % 1st Half: 11-17 64.7% 2nd half: 8-10 80.0% Game: 19-27

2nd Chance 8 4 Paint 26 26



Game #24

Valpo 86, UIC 61

FG-FGA FG-FGA FT-FTA Off Def Tot Pf 1-3 0-0 2-2 1 0 1 3 2-3 0-1 0-0 0 1 1

20-55 2-14 19-24 14 11 25 16

| Total 3-Pir | Rebounds | FeF-GA | Fe

11-12

5-12 4-8 3-7 1-2 1-6 0-6 0-2 0-1 0-0 3-4 0-1

2nd half: 13-32 40.6% 2nd half: 1-8 12.5% 2nd half: 7-10 70.0%

30-50 15-26

Contact: AARON LEAVITT Aaron.Leavitt@valpo.edu

Office: 219.464.6953 Cell: 219.476.6680 www.valpoathletics.com

10 200

200

| In Off 2nd Fast | Points | Paint T/O Chance | Break Bench | UIC 28 18 11 7 23 | VALPO 26 18 17 19 43

Score tied - 1 time. Lead changed - 1 time.

Valpo Sports Media Relations Athletics-Recreation Center 1009 Union Street Valparaiso IN 46383

Game #23 Valpo 71, Milwaukee 40

Official Basketball Box Score -- Game Totals -- Final Statistics Milwaukee vs Valparaiso 02/01/13 7:05 p.m. at Valparaiso, Ind. (ARC)

Milwaukee 40 • 5-18 (1-8)

			Total			Ke	boun	as .							
an	Player		FG-FGA	FG-FGA	FT-FTA	Off	Def	Tot	PF	TP	Α	TO	Blk	Stl	Min
15	HARRIS, Demetrius	f	0-3	0-0	5-8	0	5	5	3	5	0	2	0	1	27
23	PANOSKE, J.J.	f	3-4	0-0	0-0	1	-1	2	3	6	1	3	0	0	20
34	ARIANS, Austin	f	1-5	0-2	1-2	1	3	4	0	3	1	2	0	0	23
44	HAGGERTY, Ryan	f	0-2	0-0	0-0	0	-1	1	3	0	1	2	0	0	21
14	GULLEY, Paris	g	2-9	0-5	2-2	0	2	2	1	6	1	1	0	1	36
01	AARON, Jordan		5-16	2-5	5-6	2	-1	3	2	17	1	5	0	4	37
03	KELM, Kyle		0-0	0-0	0-0	0	0	0	0	0	0	0	0	0	2
22	RICHARD, Evan		0-0	0-0	0-0	0	2	2	0	0	1	0	0	0	5
33	GUSTAVSON, Quinton		0-1	0-0	1-2	1	2	3	1	- 1	0	0	0	0	10
42	HAARSMA, James		1-4	0-0	0-0	1	-1	2	2	2	0	0	0	1	19
	Team					4	-1	5				1			
	Totals	1	12-44	2-12	14-20	10	19	29	15	40	6	16	0	7	200

FG % 1st Half 6-22 27.3% 2nd half 6-22 27.3% Game 12-44 27.3% 3FG % 1st Half 2-8 25.0% 2nd half 0-4 0.0% Game 2-12 16.7% FT % 1st Half 7-12 58.3% 2nd half 7-8 87.5% Game 14-20 70.0%

Valparaiso 71 • 17-6 (7-2)

				Total 3-Ptr				. Re	boun	ds							
au	Player				FG-FGA	FG-FGA	FT-FTA	Off	Def	Tot	PF	TP	Α	TO	Blk	Stl	Min
45	BROEKHO	FF, Rya	n	f	4-9	2-7	1-1	0	7	7	0	11	2	3	0	2	24
55	VAN WIJK,	Kevin		f	2-4	0-0	1-3	0	4	4	1	5	0	0	1	0	13
03	BOGAN, W	ill		g	4-6	4-6	0-0	1	0	1	1	12	3	0	0	0	23
12	BOGGS, Be	en		g	5-7	2-2	0-0	1	1	2	3	12	2	2	0	2	33
15	BUGGS, Er	ik		g	3-4	1-1	1-3	0	2	2	2	8	3	2	1	2	22
02	COLEMAN,	Jordan			0-1	0-0	0-0	0	1	1	3	0	2	0	0	0	16
04	DORITY, La	Vonte			3-6	1-3	2-4	0	0	0	3	9	5	2	0	1	30
05	CAPOBIAN	CO, Bo	bby		3-6	1-2	1-2	3	6	9	3	8	2	1	2	1	23
14	FERNANDE	Z, Vas	hil		3-5	0-0	0-0	0	1	1	1	6	0	0	2	0	16
	Team							0	3	3							
Τ	Totals			27-48	11-21	6-13	5	25	30	17	71	19	10	6	8	200	
	FG % 1st Half 14-26 53.8% 2		2r			.1% Ga	me	27-4		56.3%						Deadball	
	3FG % 1st Half	6-12	50.0%				.6% Ga		11-2		52.4%					R	ebounds
	FT % 1st Half	3-7	42.9%	2r	nd half	3-6 50	1.0% Ga	me	6-13		46.2%						3

Game #26

Valpo 68, Wright State 61

Officials Joe DeRosa, Bert Smith, Kipp Kissinger Technical fouls Milwaukee-None. Valparaiso-Non

Score by periods	1st	2nd	Total
Milwaukee	21	19	40
Valparaiso	37	34	71

Last FG - UWM 2nd-06 37, VALPO 2nd-05 21. Largest lead - UWM by 2 1st-19 21, VALPO by 36 2nd-06 17.

Official Basketball Box Score -- Game Totals -- Final Statistics

f 3-12 f 8-10

1-6 0-0 1-2 1-2 0-1 0-2 0-0 1-3

23-47 4-16 18-20 FG % 1st Half: 13-27 48.1% 2nd half: 10-20 50.0% Game: 23-47 48.9% 3FG % 1st Half: 3-9 33.3% 2nd half: 1-7 14.3% Game: 4-16 25.0% FT % 1st Half: 5-6 83.3% 2nd half: 13-14 92.9% Game: 18-20 90.0%

Valparaiso vs Wright State 2/12/13 7:00 PM EST at Wright State Nutter Center

Valparaiso 68 • 20-6, 10-2 HL

Wright State 61 • 17-9, 8-5 HL

DARLING, Cole SLEDGE, Tavares GRIFFIN, Kendall VEST, Matt BRAMANTI, Joe ARCENEAUX, Reggie YOUNG, Jerran DIYON, Miles DIXON, Miles 23 PACHER, AJ

Player
22 DARLING, Cole

Player

45 BROEKHOFF, Ryan

55 VAN WIJK, Kevin

BOGAN, Will BOGGS, Ben BUGGS, Erik DORITY, LaVonte

Points	In Paint	Off T/O	2nd Chance	Fast Break	Bench									
UWM	16	5	6	6	20									
VALPO	30	16	3	16	23									
	Completed Different													

Score tied - 2 times. Lead changed - 3 times

FG-FGA FG-FGA FT-FTA Off Def Tot PF TP A TO BIK Stil Min

| Total A | 3-Pir | Rebounds | FI-FIA | 0 | FD | FT | A | TO Bik SI | Min | FI-FIA | 0 | FD | FT | P | A | TO Bik SI | Min | FI-FIA | 0 | FD | FT | A | TO Bik SI | Min | FI-FIA | TO Bik SI | Min | TO Bik SI | TO Bik SI | Min | TO Bik SI | Min | TO Bik SI | TO Bik SI | Min | TO Bik SI | TO Bik SI | Min | TO Bik SI | TO Bik SI | Min | TO Bik SI | TO Bik SI | Min | TO Bik SI | TO Bik SI | Min | TO Bik SI | TO Bik SI | Min | TO Bik SI | Min | TO Bik SI | TO Bik SI | Min | TO Bik SI | TO Bik SI | Min | TO Bik SI | Min | TO Bik SI | TO Bik

Game #27 Detroit 84, Valpo 74

Official Basketball Box Score -- Game Totals -- Final Statistics

Detroit vs Valparaiso 02/16/13 5:00 p.m. at Valparaiso, Ind. ARC)

UIC Flames 61 • 14-10 (5-6)

Player
Humes, Hayden
Kelley, Anthony
Crittle, Josh
Barnes, Daniel
Talton, Gary
Snider, Gabe
Miller, Joey
Brown, Marc
Parker, Jay
Songolo, Ngijol
Fells, Ahman
Wiegand, Jake
Simonton, Will
Team

/alparaiso 86 • 18-6 (8-2)

Player BROEKHOFF, Ryan VAN WIJK, Kevin BOGAN, Will BOGGS, Ben BUGGS, Erik COLEMAN, Jordan DORITY, LaVonte CAPOBIANCO, Bobby EEDMANIDEY Vashii

FERNANDEZ, Vashil KENNEY, Matt

FG % 1st Half: 15-23 65.2% 2nd half: 15-27 3FG % 1st Half: 8-13 61.5% 2nd half: 7-13 FT % 1st Half: 6-6 100.0% 2nd half: 5-6

st FG - UIC 2nd-00:51, VALPO 2nd-02:18. rgest lead - UIC by 5 1st-17:23, VALPO by 35 2nd-08:19

Player

##	Player	FG-FGA	FG-FGA	FT-FTA	Off	Def	Tot	PF	TP	Α	TO	Blk	Stl	Min
02	HOWARD, JR., Juwan 1	0-4	0-0	3-4	0	1	1	1	3	3	1	0	1	29
23	ANDERSON, Doug 1	4-6	0-0	0-2	3	0	3	0	8	2	3	0	2	18
34	MINNERATH, Nick 1	10-16	1-1	0-0	1	4	5	4	21	0	- 1	0	2	38
03	McCALLUM, Ray	6-15	0-3	3-4	1	4	5	3	15	6	2	2	3	40
10	CALLISTE, Jason	5-10	3-4	8-9	0	2	2	2	21	5	- 1	0	0	40
11	BOUTTE, P.J.	1-1	0-0	0-0	0	0	0	0	2	0	0	0	0	3
15	NJOKU, Ugochukwu	1-2	0-0	0-0	0	- 1	- 1	2	2	0	0	1	0	
32	WILSON, Anton	0-0	0-0	0-0	0	0	0	0	0	0	0	0	0	3
33	BRUINSMA, Evan	5-6	0-0	2-2	4	6	10	3	12	2	0	0	2	22
	Team				0	1	- 1							
	Totals	32-60	4-8	16-21	9	19	28	15	84	18	8	3	10	200
	C % 1et NoV 12.30 40.0%	nd half: 21	30 66	% Ga	mo:	32.60		2 29/						Sandhall

FG % 1st Half: 1-3 33.3% 2nd half: 3-5 60.0% Game: 4-8 50.0% FT % 1st Half: 1-4 25.0% 2nd half: 15-1 88.2% Game: 16-21 6.2%

##	Player		FG-FGA	FG-FGA	FT-FTA	Off	Def	Tot	PF	TP	A	TO	Blk	Stl	Min
45	BROEKHOFF, Ryan	f	3-10	2-	2-2	1	3	4	3	10	3	2	1	0	34
55	VAN WIJK, Kevin	f	5-5	0-0	0-0	3	6	9	1	10	0	4	2	1	25
03	BOGAN, Will	g	5-8	5-8	0-0	0	- 1	- 1	2	15	1	4	0	2	33
12	BOGGS, Ben	g	1-3	0-2	0-0	0	2	2	3	2	0	1	1	0	1
15	BUGGS, Erik	g	6-12	0-2	0-0	1	0	- 1	5	12	8	3	0	2	24
04	DORITY, LaVonte		1-8	0-2	2-2	0	- 1	- 1	2	4	3	1	0	0	22
05	CAPOBIANCO, Bobby		1-2	0-0	1-2	0	4	4	2	3	0	1	0	0	14
23	KENNEY, Matt		6-8	4-6	2-4	1	2	3	2	18	1	2	2	0	31
ı	Team					3	- 1	4							
Ι	Totals		28-56	11-2	-10	9	20	29	20	4	- 16	18	3 6		200
ı	FG % 1st Half: 14-31 45.2%	2r	nd half: 14	1-25 56.	0% Gar	me:	28-56	5	0.0%						Deadball
3	FG % 1st Half: -16 43.8%			-11 36.			11-2		0. %					F	Rebounds
ı	FT % 1st Half: 2-2 100.0%	2r	nd half: 5	-8 62.	5% Gar	me:	-10		0.0%						3

Total 3-Ptr Rebounds

Score by periods	1st	2nd	Total
Score by periods Detroit Valparaiso	26	58	84
Valparaiso	3	3	74

Game #25 Valpo 80, Cleveland State 72

Official Basketball Box Score -- Game Totals -- Final Statistics Valparaiso vs Cleveland State 2/9/13 4:03 p.m. at Cleveland, Ohio - Wolstein Center

Valparaiso 80 • 19-6, 9-2 HL

			I otal	3-Ptr		Ke	Doun	as							
-	**	Player	FG-FGA	FG-FGA	FT-FTA	Off	Def	Tot	PF	TP	Α	TO	Blk	Stl	M
1	45	BROEKHOFF, Ryan f	5-11	3-7	2-2	0	3	3	2	15	3	0	0	4	3
П	55	VAN WIJK, Kevin f	4-5	0-0	6-8	0	0	0	- 1	14	1	- 1	0	2	2
	03	BOGAN, Will g	4-5	3-3	0-0	0	0	0	1	11	1	0	0	0	3
	12	BOGGS, Ben g	3-5	1-2	0-0	1	- 1	2	2	7	0	0	0	-1	2
П	15	BUGGS, Erik g	5-9	0-2	1-4	1	3	4	3	11	8	5	0	1	3
	02	COLEMAN, Jordan	0-0	0-0	0-0	1	0	- 1	2	0	0	0	0	0	
П	04	DORITY, LaVonte	1-1	0-0	1-1	0	0	0	- 1	3	1	- 1	0	- 1	
	05	CAPOBIANCO, Bobby	4-7	0-0	5-6	1	2	3	2	13	0	- 1	0	0	- 1
ч	23	KENNEY, Matt	1-6	0-4	4-4	1	4	5	2	6	2	1	0	1	2
П		Team				2	0	2							
1		Totals	27-49	7-18	19-25	7	13	20	16	80	16	9	0	10	20
- 1				1-26 50.1 -10 40.1			27-49 7-18		5.1%						Dead
'		0 /0 104110011. 0 0 01.0/0 21	or man.	10 403				_	2.070						2

Cleveland State 72 • 12-13, 4-7 HL

Iotal 3-Ptr Rebounds															
##	Player		FG-FGA	FG-FGA	FT-FTA	Off	Def	Tot	PF	TP	Α	TO	Blk	Stl	Min
04	LONG, Devon	f	3-7	0-0	1-1	2	2	4	2	7	0	1	1	0	18
33	KAMCZYC, Tim	f	3-6	0-3	4-5	4	4	8	2	10	1	- 1	- 1	0	25
01	DOUGLAS, Sebastian	g	0-5	0-1	0-0	2	- 1	3	2	0	0	2	0	- 1	23
02	FORBES, Bryn	g	8-10	4-4	4-4	1	4	5	0	24	2	4	- 1	- 1	39
31	LEE, Charlie	g	2-9	0-2	4-4	1	- 1	2	3	8	6	4	1	2	38
00	IVORY, Josh		0-0	0-0	0-0	0	0	0	0	0	0	- 1	0	0	2
11	LOMOMBA, Junior		1-4	1-2	2-4	1	- 1	2	4	5	0	2	0	- 1	20
21	MASON, Marlin		5-6	2-3	4-6	1	3	4	4	16	0	- 1	- 1	0	25
24	NDAYE, Luda		1-2	0-0	0-0	0	0	0	3	2	0	- 1	0	- 1	8
32	SCALES, Aaron		0-0	0-0	0-0	0	0	0	1	0	1	0	0	0	2
П	Team					2	3	5							
Γ	Totals		23-49	7-15	19-24	14	19	33	21	72	10	17	5	6	200
ı	FG % 1st Half: 9-20 45.0%			-29 48.			23-49		6.9%						Deadba
ı	3FG % 1st Half: 4-5 80.0%			-10 30.			7-15		6.7%					R	eboun
ı	FT % 1st Half: 8-9 88.9%	2r	nd half: 11	-15 73.	3% Ga	ne:	19-24	7	9.2%						4

Score by periods	1st	2nd	Total
Valparaiso	44	36	80
Cleveland State	30	42	72

Off 2nd Fast T/O Chance Break Bench 27 6 6 22 13 19 0 23 Score tied - 0 times. Lead changed - 0 times.

sst FG - VALPO 2nd-00:48, CSU 2nd-00:14. irgest lead - VALPO by 18 1st-06:30, CSU None

Game #28 Valpo 85, Loyola 76

Official Basketball Box Score -- Game Totals -- Final Statistics

Valparaiso vs Loyola 02/19/13 7:00 p.m. at Gentile Arena

Valparaiso 85 • 21-7 (11-3)

a	Player		FG-FGA	FG-FGA	FT-FTA	Off	Def	Tot	PF	TP	Α	TO	Blk	Stl	Min
45	BROEKHOFF, Ryan	f	4-13	2-6	4-6	0	6	6	2	14	2	1	2	0	34
55	VAN WIJK, Kevin	С	4-7	0-0	3-4	3	3	6	4	11	0	0	0	1	25
03	BOGAN, Will	g	5-8	3-5	3-4	0	4	4	3	16	1	0	1	3	33
15	BUGGS, Erik	g	2-5	1-2	3-4	2	2	4	4	8	4	3	0	0	27
23	KENNEY, Matt	g	4-7	2-4	4-4	0	3	3	3	14	5	3	- 1	-1	31
04	DORITY, LaVonte		4-5	1-1	0-0	0	2	2	1	9	3	- 1	0	0	22
05	CAPOBIANCO, Bobb	by	3-3	0-0	0-0	0	4	4	2	6	- 1	0	0	0	14
12	BOGGS, Ben		3-5	1-2	0-0	1	1	2	3	7	- 1	2	0	0	14
L	Team					0	0	0							
Г	Totals		29-53	10-20	17-22	6	25	31	22	85	17	10	4	5	200
l					.8% Ga		29-5 10-2		54.7% 50.0%						Deadba
	FT 9/ 1et Helf 11 1	00.01/ 2	ad balf 1	0.24 70	20/ C+		17.2		77.20/						3

Loyola 76 • 14-13 (4-10)

ı				Total	3-PII		. Re	nuou	US								
I	aa	Player			FG-FGA	FG-FGA	FT-FTA	Off	Def	Tot	PF	TP	Α	TO	Blk	StI	Min
I	25	OSBORNE, Nic	:k	f	3-5	0-1	3-8	2	2	4	2	9	0	0	0	0	28
ı	32	THOMAS, Chris	stian	f	4-12	0-1	7-10	-1	7	8	5	15	4	3	0	0	36
ı	02	HICKS, Jordan		g	4-7	2-3	3-6	2	6	8	1	13	- 1	2	1	0	36
ı	04	TURK, Devon		g	4-10	2-5	2-2	0	2	2	2	12	- 1	- 1	0	-1	35
ı	23	WHITE, Jeff		g	4-11	2-4	2-2	0	1	1	4	12	5	3	0	0	23
ı	05	CRISMAN, Joe			3-5	0-1	0-0	0	- 1	- 1	1	6	- 1	0	0	-1	23
ı	13	DOKUBO, Lond	ion		1-1	0-0	0-0	0	0	0	1	2	0	0	0	0	7
ı	22	O'LEARY, Matt			3-5	0-1	1-1	1	- 1	2	4	7	0	0	0	0	12
ı	44	BOONE, Derricl	k		0-0	0-0	0-0	0	0	0	0	0	0	0	0	0	0+
ı	45	CLARK, Bill			0-0	0-0	0-0	0	0	0	0	0	0	0	0	0	0+
ı		Team						5	0	5							
I		Totals			26-56	6-16	18-29	11	20	31	20	76	12	9	1	2	200
I		FG % 1st Half 10- FG % 1st Half 3-					1.1% Ga		26-5 6-16		46.4% 37.5%						Deadbai Rebound
I		FT % 1st Half 4-					1.9% Ga		18-2		62.1%						5

ials Rick Hartzell, Bert Smith, Lamont Simpson nrical fouls Valparaiso-None. Loyola-None.

Valparaiso 42 43 85
Loyola 27 49 76

Score by periods

FG % 1st Half: 8-21 38.1% 2nd half: 15-34 44.1% 3FG % 1st Half: 2-9 22.2% 2nd half: 1-4 25.0% FT % 1st Half: 10-12 83.3% 2nd half: 2-2 100.0%

2nd Fast Chance Break Bench 8 0 23 9 2 45

2nd Chance 15 15 Fast Break Bench 6 16 11 25



Men's Basketball Game Notes

Contact: AARON LEAVITT
Aaron.Leavitt@valpo.edu

Office: 219.464.6953 **Cell:** 219.476.6680 www.valpoathletics.com

Valpo Sports Media Relations Athletics-Recreation Center 1009 Union Street Valparaiso IN 46383

Game #29 Valpo 82, Eastern Kentucky 60	Game #30 Valpo 73, Youngstown State 64
Official Basketball Box Score – Game Totals – Final Statistics Eastern Kentucky vs Valparaiso 20/20/13 12:00 p.m. at Valparaiso, Ind. (ARC)	Official Basketball Box Score – Game Totals Final Statistics Youngstown State vs Valparaiso 0228/137-05 p.m. at Valparaiso, Ind. (ARC)
Eastern Kentucky 60 • 22-7	Youngstown State 64 • 16-13 (7-8)
Player	Total 3-Pt Rebounds Rebou
Valparaiso 82 • 22-7	Valparaiso 73 • 23-7 (12-3)
Player	Rebounds Rebounds
3FG \s Ir Half 48 50.0% 2nd half 3-9 33.3% Game 7-17 41.2% Redounds FT\s Ir Half 5-5 100.0% 2nd half 10-13 76.9% Game 15-18 83.3% 0 Officials Scott Johnson, Steve Divine, Coydammon Technical Stoot Johnson, Steve Divine, Coydammon Technical Stoot Johnson, Steve Divine, Coydammon Technical Stoot Eastern Kentucky-None, Valparaise-XENNEY, Matt. Hardnafoxe 3239 Score by periods tst Znd Total In Off 2nd Fast	Fifsh 14 12-26 42-26 2nd harf 1-24 43-56 Game 23-50 46-576 58-
Eastern Kentucky 29 31 60 Points Paint T/O Chance Break Bench EKU 24 17 9 3 7 Valograriso 39 43 82 MALPO 44 56 4 8 34	Valparaiso 33 40 73 YSU 32 15 8 0 10 VALPID 32 10 17 7 17

2012-13 Valparaiso Basketball Valparaiso Combined Team Statistics (as of Feb 27, 2013) All games

RECORD:	OVERALL	HOME	AWAY	NEUTRAL
ALL GAMES	23-7	14-2	9-5	0-0
CONFERENCE	12-3	6-2	6-1	0-0
NON-CONFERENCE	11-4	8-0	3-4	0-0

					Total		3-Poir	nt	F-Thro	w		Rebou	unds									
##	Player	gp-gs	min	avg	fg-fga	fg%	3fg-fga	3fg%	ft-fta	ft%	off	def	tot	avg	pf	dq	а	to	blk	stl	pts	avg
45	BROEKHOFF, Ryan	29-29	924	31.9	143-313	.457	75-172	.436	109-124	.879	38	182	220	7.6	39	0	63	53	25	29	470	16.2
55	VAN WIJK, Kevin	30-30	683	22.8	134-205	.654	0-1	.000	115-151	.762	55	106	161	5.4	92	7	19	63	17	19	383	12.8
04	DORITY, LaVonte	21-4	474	22.6	61-162	.377	20-68	.294	62-75	.827	8	21	29	1.4	40	0	44	44	2	17	204	9.7
23	KENNEY, Matt	29-14	702	24.2	75-163	.460	33-92	.359	43-65	.662	13	80	93	3.2	48	1	88	54	16	15	226	7.8
03	BOGAN, Will	30-26	790	26.3	61-148	.412	50-119	.420	24-26	.923	5	27	32	1.1	40	0	43	38	1	27	196	6.5
15	BUGGS, Erik	30-26	821	27.4	73-143	.510	6-33	.182	35-65	.538	21	58	79	2.6	89	3	110	76	7	44	187	6.2
05	CAPOBIANCO, Bobby	26-1	422	16.2	59-111	.532	5-15	.333	30-49	.612	45	76	121	4.7	59	2	19	27	11	12	153	5.9
12	BOGGS, Ben	29-20	545	18.8	59-126	.468	20-60	.333	28-34	.824	21	47	68	2.3	50	1	16	28	1	13	166	5.7
02	COLEMAN, Jordan	27-0	427	15.8	45-108	.417	10-36	.278	25-43	.581	25	47	72	2.7	45	1	11	25	9	18	125	4.6
10	ROSSI, Alex	9-0	46	5.1	7-10	.700	5-8	.625	0-0	.000	0	4	4	0.4	2	0	1	4	0	1	19	2.1
14	FERNANDEZ, Vashil	24-0	191	8.0	13-21	.619	0-0	.000	4-14	.286	10	28	38	1.6	28	0	4	17	14	2	30	1.3
	Team										37	51	88					7				
	Total	30	6025		730-1510	.483	224-604	.371	475-646	.735	278	727	1005	33.5	532	15	418	436	103	197	2159	72.0
	Opponents	30	6025		648-1582	.410	139-417	.333	440-604	.728	278	585	863	28.8	595	-	315	387	76	208	1875	62.5

TEAM STATISTICS	VALPO	OPP		Date	Opponent		Score	Att.
SCORING	2159	1875		11/09/12	GEORGIA SOUTHERN	W	85-54	3864
Points per game	72.0	62.5		11/13/12	NORTHERN ILLINOIS	W	69-46	2445
Scoring margin	+9.5	-		11/15/12	at Nebraska	L	48-50	8526
FIELD GOALS-ATT	730-1510	648-1582		11/18/12	at Kent State	Wot	88-83	1858
Field goal pct	.483	.410		11/23/12	CHICAGO STATE	W	67-46	2477
3 POINT FG-ATT	224-604	139-417		11/24/12	BETHUNE-COOKMAN	W	77-64	2088
3-point FG pct	.371	.333		12/02/12	at Saint Louis	L	49-62	6357
3-pt FG made per game	7.5	4.6		12/5/12	IPFW	W	63-52	2179
FREE THROWS-ATT	475-646	440-604		12-08-12	at #18/20 New Mexico	L	52-65	15244
Free throw pct	.735	.728		12/15/12	at Missouri State	W	62-54	5465
F-Throws made per game	15.8	14.7		12/17/12	at Oakland	L	68-70	2065
REBOUNDS	1005	863		12/20/12	IUPUI	W	89-69	1644
Rebounds per game	33.5	28.8		12/22/12	PURDUE CALUMET	W	79-51	1681
Rebounding margin	+4.7	-		12/29/12	at Murray State	W	66-64	4343
ASSISTS	418	315	*	01/02/13	LOYOLA	L	54-63	3119
Assists per game	13.9	10.5	*	01/04/13	CLEVELAND STATE	W	74-50	3676
TURNOVERS	436	387	*	1-9-13	at UIC Flames	W	75-70	3040
Turnovers per game	14.5	12.9	*	01/12/13	at Milwaukee	W	76-52	3048
Turnover margin	-1.6	-	*	01/17/13	at Detroit	W	89-88	3418
Assist/turnover ratio	1.0	8.0	*	01/19/13	WRIGHT STATE	W	69-63	4860
STEALS	197	208	*	01/23/13	GREEN BAY	W	73-61	2803
Steals per game	6.6	6.9	*	01/30/13	at Youngstown State	L	68-80	2584
BLOCKS	103	76	*	02/01/13	MILWAŬKEE	W	71-40	4013
Blocks per game	3.4	2.5	*	02/05/13	UIC FLAMES	W	86-61	2626
ATTENDANCE	49380	64638	*	2/9/13	at Cleveland State	W	80-72	2403
Home games-Avg/Game	16-3086	14-4617	*	2/12/13	at Wright State	W	68-61	4301
Neutral site-Avg/Game	-	0-0	*	02/16/13	DETROIT	L	74-84	5166
			*	02/19/13	at Loyola	W	85-76	1986
		<u>otals</u>		02/23/13	EASTERN KENTUCKY	W	82-60	3329
Valparaiso 1015	1131 13 2	2159	*	02/26/13	YOUNGSTOWN STATE	W	73-64	3410

Opponents 866 1001 8 1875

^{* -} Conference game

2012-13 Valparaiso Basketball Valparaiso Combined Team Statistics (as of Feb 27, 2013) Conference games

RECORD:	OVERALL	HOME	AWAY	NEUTRAL
ALL GAMES	12-3	6-2	6-1	0-0
CONFERENCE	12-3	6-2	6-1	0-0
NON-CONFERENCE	0-0	0-0	0-0	0-0

					Total		3-Poir	nt	F-Thro	W		Rebou	ınds									
##	Player	gp-gs	min	avg	fg-fga	fg%	3fg-fga	3fg%	ft-fta	ft%	off	def	tot	avg	pf	dq	а	to	blk	stl	pts	avg
45	BROEKHOFF, Ryan	15-15	490	32.7	72-169	.426	41-94	.436	55-66	.833	21	95	116	7.7	20	0	37	30	17	11	240	16.0
55	VAN WIJK, Kevin	15-15	348	23.2	71-100	.710	0-0	.000	52-70	.743	25	56	81	5.4	43	2	11	32	11	8	194	12.9
23	KENNEY, Matt	14-10	362	25.9	42-88	.477	20-52	.385	31-44	.705	10	43	53	3.8	21	0	43	21	14	5	135	9.6
04	DORITY, LaVonte	15-1	311	20.7	41-105	.390	13-41	.317	29-37	.784	5	14	19	1.3	26	0	27	26	1	8	124	8.3
03	BOGAN, Will	15-14	436	29.1	38-85	.447	30-69	.435	15-16	.938	2	12	14	0.9	23	0	27	17	1	14	121	8.1
15	BUGGS, Erik	15-14	413	27.5	45-86	.523	5-22	.227	17-31	.548	12	30	42	2.8	49	2	53	38	4	27	112	7.5
05	CAPOBIANCO, Bobby	15-0	228	15.2	30-56	.536	3-6	.500	19-30	.633	26	40	66	4.4	35	1	13	8	5	6	82	5.5
12	BOGGS, Ben	14-6	200	14.3	21-44	.477	6-21	.286	8-12	.667	5	15	20	1.4	22	0	10	8	1	6	56	4.0
02	COLEMAN, Jordan	12-0	162	13.5	13-38	.342	3-14	.214	8-11	.727	11	18	29	2.4	22	0	4	10	4	4	37	3.1
14	FERNANDEZ, Vashil	10-0	50	5.0	7-10	.700	0-0	.000	0-1	.000	2	5	7	0.7	8	0	0	3	4	0	14	1.4
	Team										20	21	41					1				
	Total	15	3000		380-781	.487	121-319	.379	234-318	.736	139	349	488	32.5	269	5	225	194	62	89	1115	74.3
	Opponents	15	3000		341-805	.424	62-207	.300	241-317	.760	148	304	452	30.1	284	-	164	175	37	105	985	65.7

TEAM STATISTICS	VALPO	OPP
SCORING	1115	985
Points per game	74.3	65.7
Scoring margin	+8.7	-
FIELD GOALS-ATT	380-781	341-805
Field goal pct	.487	.424
3 POINT FG-ATT	121-319	62-207
3-point FG pct	.379	.300
3-pt FG made per game	8.1	4.1
FREE THROWS-ATT	234-318	241-317
Free throw pct	.736	.760
F-Throws made per game	15.6	16.1
REBOUNDS	488	452
Rebounds per game	32.5	30.1
Rebounding margin	+2.4	-
ASSISTS	225	164
Assists per game	15.0	10.9
TURNOVERS	194	175
Turnovers per game	12.9	11.7
Turnover margin	-1.3	-
Assist/turnover ratio	1.2	0.9
STEALS	89	105
Steals per game	5.9	7.0
BLOCKS	62	37
Blocks per game	4.1	2.5
ATTENDANCE	29673	20780
Home games-Avg/Game	8-3709	7-2969
Neutral site-Avg/Game	-	0-0

Score by Periods	1st	2nd	Totals
Valparaiso	520	595	1115
Opponents	447	538	985

	Date	Opponent		Score	Att.
*	01/02/13	LOYOLA	L	54-63	3119
*	01/04/13	CLEVELAND STATE	W	74-50	3676
*	1-9-13	at UIC Flames	W	75-70	3040
*	01/12/13	at Milwaukee	W	76-52	3048
*	01/17/13	at Detroit	W	89-88	3418
*	01/19/13	WRIGHT STATE	W	69-63	4860
*	01/23/13	GREEN BAY	W	73-61	2803
*	01/30/13	at Youngstown State	L	68-80	2584
*	02/01/13	MILWAŬKEE	W	71-40	4013
*	02/05/13	UIC FLAMES	W	86-61	2626
*	2/9/13	at Cleveland State	W	80-72	2403
*	2/12/13	at Wright State	W	68-61	4301
*	02/16/13	DETROIT	L	74-84	5166
*	02/19/13	at Loyola	W	85-76	1986
*	02/26/13	YOUNGSTOWN STATE	W	73-64	3410

^{* -} Conference game

2012-13 Valparaiso Basketball Valparaiso Team Game-by-Game (as of Mar 01, 2013) All games

TEAM STATISTICS

				Total	- 1	3-Point	ers	Free thre	ows		Rebou	ınds								
Opponent	Date	Score		fg-fga	pct	3fg-fga	pct	ft-fta	pct	off	def	tot	avg	pf	а	t/o	blk	stl	pts	avg
GEORGIA SOUTHERN	11/09/12	85-54	W	27-51	.529	13-24	.542	18-21	.857	14	17	31	31.0	17	19	14	1	14	85	85.0
NORTHERN ILLINOIS	11/13/12	69-46	W	25-48	.521	13-24	.542	6-9	.667	4	31	35	33.0	9	16	17	7	8	69	77.0
at Nebraska	11/15/12	48-50	L	16-47	.340	2-15	.133	14-21	.667	8	28	36	34.0	15	7	11	0	3	48	67.3
at Kent State	11/18/12	88-83	Wot	25-43	.581	4-12	.333	34-41	.829	7	19	26	32.0	27	12	20	6	6	88	72.5
CHICAGO STATE	11/23/12	67-46	W	25-63	.397	6-21	.286	11-14	.786	17	27	44	34.4	13	14	12	2	5	67	71.4
BETHUNE-COOKMAN	11/24/12	77-64	W	23-42	.548	8-15	.533	23-31	.742	8	25	33	34.2	17	13	18	1	6	77	72.3
at Saint Louis	12/02/12	49-62	L	15-46	.326	5-21	.238	14-20	.700	10	16	26	33.0	24	6	18	0	6	49	69.0
IPFW	12/5/12	63-52	W	20-49	.408	5-17	.294	18-25	.720	9	26	35	33.2	16	14	13	4	6	63	68.2
at #18/20 New Mexico	12-08-12	52-65	L	18-37	.486	8-18	.444	8-13	.615	1	21	22	32.0	23	12	23	1	4	52	66.4
at Missouri State	12/15/12	62-54	W	15-37	.405	7-21	.333	25-36	.694	11	26	37	32.5	16	13	16	4	6	62	66.0
at Oakland	12/17/12	68-70	L	27-53	.509	7-23	.304	7-10	.700	6	32	38	33.0	19	12	19	3	5	68	66.2
IUPUI	12/20/12	89-69	W	32-64	.500	4-21	.190	21-26	.808	17	24	41	33.7	16	18	8	2	6	89	68.1
PURDUE CALUMET	12/22/12	79-51	W	28-51	.549	8-20	.400	15-25	.600	9	26	35	33.8	14	13	18	5	16	79	68.9
at Murray State	12/29/12	66-64	W	24-54	.444	6-16	.375	12-18	.667	15	27	42	34.4	19	10	17	2	9	66	68.7
LOYOLA	01/02/13	54-63	L	20-56	.357	4-15	.267	10-12	.833	10	22	32	34.2	17	8	13	4	9	54	67.7
CLEVELAND STATE	01/04/13	74-50	W	26-56	.464	10-26	.385	12-19	.632	13	30	43	34.8	20	15	18	3	7	74	68.1
at UIC Flames	1-9-13	75-70	W	22-44	.500	6-18	.333	25-30	.833	6	25	31	34.5	16	11	15	1	3	75	68.5
at Milwaukee	01/12/13	76-52	W	29-59	.492	12-31	.387	6-11	.545	11	27	38	34.7	19	18	11	8	7	76	68.9
at Detroit	01/17/13	89-88	W	32-64	.500	7-18	.389	18-22	.818	17	21	38	34.9	18	22	15	4	6	89	70.0
WRIGHT STATE	01/19/13	69-63	W	21-44	.477	8-21	.381	19-27	.704	2	26	28	34.5	17	16	7	4	3	69	69.9
GREEN BAY	01/23/13	73-61	W	20-49	.408	6-21	.286	27-33	.818	7	24	31	34.4	17	13	8	5	9	73	70.1
at Youngstown State	01/30/13	68-80	L	23-56	.411	3-20	.150	19-31	.613	14	20	34	34.4	20	5	12	1	7	68	70.0
MILWAUKEE	02/01/13	71-40	W	27-48	.563	11-21	.524	6-13	.462	5	25	30	34.2	17	19	10	6	8	71	70.0
UIC FLAMES	02/05/13	86-61	W	30-50	.600	15-26	.577	11-12	.917	10	23	33	34.1	19	24	19	6	2	86	70.7
at Cleveland State	2/9/13	80-72	W	27-49	.551	7-18	.389	19-25	.760	7	13	20	33.6	16	16	9	0	10	80	71.1
at Wright State	2/12/13	68-61	W	23-47	.489	4-16	.250	18-20	.900	9	22	31	33.5	16	11	17	4	5	68	71.0
DETROIT	02/16/13	74-84	L	28-56	.500	11-27	.407	7-10	.700	9	20	29	33.3	20	16	18	6	5	74	71.1
at Loyola	02/19/13	85-76	W	29-53	.547	10-20	.500	17-22	.773	6	25	31	33.2	22	17	10	4	5	85	71.6
EASTERN KENTUCKY	02/23/13	82-60	W	30-44	.682	7-17	.412	15-18	.833	3	33	36	33.3	18	14	18	3	8	82	71.9
YOUNGSTOWN STATE	02/26/13	73-64	W	23-50	.460	7-21	.333	20-31	.645	13	26	39	33.5	15	14	12	6	3	73	72.0
Valparaiso		2159		730-1510	.483	224-604	.371	475-646	.735	278	727	1005	33.5	532	418	436	103	197	2159	72.0
Opponents		1875		648-1582	.410	139-417	.333	440-604	.728	278	585	863	28.8	595	315	387	76	208	1875	62.5

Games played: 30 Points/game: 72.0 FG Pct: 48.3 3FG Pct: 37.1 FT Pct: 73.5 Rebounds/game: 33.5 Assists/game: 13.9 Turnovers/game: 14.5 Assist/turnover ratio: 1.0 Steals/game: 6.6 Blocks/game: 3.4

2012-13 Valparaiso Basketball Valparaiso Points-Rebounds-Assists (as of Mar 01, 2013) All games

				02	03	04	05	10	12	14
Opponent	Date	Score		COLEMAN,JO	BOGAN,WILL	DORITY,LAV	CAPOBIANCO	ROSSI,ALEX	BOGGS,BEN	FERNANDEZ,
GEORGIA SOUTHERN	11/09/12	85-54	W	15-5-1	6-0-4	DNP	DNP	9-1-0	7-7-0	5-3-0
NORTHERN ILLINOIS	11/13/12	69-46	W	6-1-2	3-4-0	DNP	DNP	5-1-1	11-3-0	0-3-1
at Nebraska	11/15/12	48-50	L	6-6-0	3-0-1	DNP	DNP	0-0-0	5-0-1	0-1-1
at Kent State	11/18/12	88-83	W	8-2-0	5-2-2	DNP	DNP	DNP	4-0-1	0-0-0
CHICAGO STATE	11/23/12	67-46	W	8-1-0	3-2-0	DNP	10-11-0	0-0-0	9-8-0	2-2-0
BETHUNE-COOKMAN	11/24/12	77-64	W	1-3-1	11-1-1	DNP	4-1-1	0-0-0	8-3-1	0-1-1
at Saint Louis	12/02/12	49-62	L	4-4-0	3-0-1	DNP	0-1-0	0-0-0	5-1-0	2-5-0
IPFW	12/5/12	63-52	W	4-3-0	2-0-1	DNP	9-4-1	DNP	6-3-0	2-3-1
at #18/20 New Mexico	12-08-12	52-65	L	4-2-0	6-2-2	DNP	4-4-1	0-0-0	0-1-0	0-0-0
at Missouri State	12/15/12	62-54	W	2-1-0	1-0-0	20-2-2	10-3-2	DNP	3-4-1	0-0-0
at Oakland	12/17/12	68-70	L	6-4-2	0-1-0	14-1-3	9-9-0	DNP	11-1-0	0-0-0
IUPUI	12/20/12	89-69	W	0-3-0	5-2-1	7-2-4	10-7-0	0-0-0	12-4-2	0-1-0
PURDUE CALUMET	12/22/12	79-51	W	8-3-1	14-1-0	19-3-4	4-7-1	5-2-0	12-4-0	3-6-0
at Murray State	12/29/12	66-64	W	10-4-0	0-1-2	8-2-1	7-6-0	DNP	7-2-0	DNP
LOYOLA	01/02/13	54-63	L	2-3-0	0-1-0	10-2-0	2-3-0	DNP	4-3-1	0-0-0
CLEVELAND STATE	01/04/13	74-50	W	9-8-1	13-2-3	9-2-1	6-0-0	DNP	DNP	2-2-0
at UIC Flames	1-9-13	75-70	W	2-3-0	2-1-0	18-1-4	6-6-0	DNP	2-0-1	DNP
at Milwaukee	01/12/13	76-52	W	2-3-1	8-2-4	10-1-2	0-3-0	DNP	1-0-0	4-2-0
at Detroit	01/17/13	89-88	W	0-3-0	3-0-1	9-2-4	6-5-0	DNP	2-1-1	0-0-0
WRIGHT STATE	01/19/13	69-63	W	0-0-0	9-1-0	2-0-0	1-0-0	DNP	0-0-0	0-0-0
GREEN BAY	01/23/13	73-61	W	5-1-0	7-0-1	4-1-1	7-5-0	DNP	0-0-0	0-0-0
at Youngstown State	01/30/13	68-80	L	8-2-0	4-1-3	13-3-1	3-4-0	DNP	6-4-0	0-0-0
MILWAŬKEE	02/01/13	71-40	W	0-1-2	12-1-3	9-0-5	8-9-2	DNP	12-2-2	6-1-0
UIC FLAMES	02/05/13	86-61	W	9-4-0	6-0-3	13-2-2	10-9-9	DNP	5-3-2	2-2-0
at Cleveland State	2/9/13	80-72	W	0-1-0	11-0-1	3-0-1	13-3-0	DNP	7-2-0	DNP
at Wright State	2/12/13	68-61	W	DNP	5-0-1	4-0-0	4-7-0	DNP	5-0-2	DNP
DETROIT	02/16/13	74-84	L	DNP	15-1-1	4-1-3	3-4-0	DNP	2-2-0	DNP
at Loyola	02/19/13	85-76	W	DNP	16-4-1	9-2-3	6-4-1	DNP	7-2-1	DNP
EASTERN KENTUCKY	02/23/13	82-60	W	6-1-0	13-2-1	12-0-3	4-2-0	DNP	10-7-0	2-6-0
YOUNGSTOWN STATE	02/26/13	73-64	W	0-0-0	10-0-5	7-2-0	7-4-1	DNP	3-1-0	0-0-0

				15	23	45	55
Opponent	Date	Score		BUGGS,ERIK	KENNEY.MAT	BROEKHOFF,	VAN WIJK,K
GEORGIA SOUTHERN	11/09/12	85-54	14/	6-3-9	7-2-2	14-3-2	16-4-1
NORTHERN ILLINOIS	11/13/12	69-46	W	4-3-7	16-1-2	20-13-1	4-2-2
at Nebraska	11/15/12	48-50	W	3-1-0	3-6-3	8-10-1	20-6-0
at Kent State			_	15-2-2			
	11/18/12	88-83	W		16-6-5	15-5-2	25-5-0
CHICAGO STATE	11/23/12	67-46	W	4-4-6	4-2-7	15-5-1	12-8-0
BETHUNE-COOKMAN	11/24/12	77-64	W	4-0-3	0-6-3	30-7-1	19-8-1
at Saint Louis	12/02/12	49-62	L	5-2-4	10-1-0	10-7-1	10-3-0
IPFW	12/5/12	63-52	W	7-1-3	0-3-3	21-9-4	12-6-1
at #18/20 New Mexico	12-08-12	52-65	L	3-3-6	4-1-1	24-7-2	7-2-0
at Missouri State	12/15/12	62-54	W	2-4-3	0-0-1	15-9-3	9-9-1
at Oakland	12/17/12	68-70	L	4-4-3	3-1-3	10-10-1	11-3-0
IUPUI	12/20/12	89-69	W	8-3-1	15-4-6	17-9-4	15-3-0
PURDUE CALUMET	12/22/12	79-51	W	0-1-3	4-0-3	DNP	10-7-1
at Murray State	12/29/12	66-64	W	4-3-2	4-3-4	18-8-0	8-9-1
LOYOLA	01/02/13	54-63	L	9-2-1	2-2-2	15-7-4	10-7-0
CLEVELAND STATE	01/04/13	74-50	W	5-2-3	14-3-3	10-12-2	6-6-2
at UIC Flames	1-9-13	75-70	W	4-3-2	4-3-3	21-10-1	16-3-0
at Milwaukee	01/12/13	76-52	W	2-4-4	11-5-3	26-10-4	12-4-0
at Detroit	01/17/13	89-88	W	8-5-6	12-4-4	18-9-5	31-5-1
WRIGHT STATE	01/19/13	69-63	W	6-3-2	15-4-6	18-10-4	18-7-4
GREEN BAY	01/23/13	73-61	W	9-0-5	10-9-3	19-9-1	12-3-2
at Youngstown State	01/30/13	68-80	L	10-4-1	0-0-0	10-8-0	14-4-0
MILWAUKEE	02/01/13	71-40	W	8-2-3	DNP	11-7-2	5-4-0
UIC FLAMES	02/05/13	86-61	W	10-1-2	9-5-5	22-6-1	0-0-0
at Cleveland State	2/9/13	80-72	W	11-4-8	6-5-2	15-3-3	14-0-1
at Wright State	2/12/13	68-61	W	5-4-1	15-5-3	10-5-3	20-9-1
DETRÖIT	02/16/13	74-84	L	12-1-8	18-3-1	10-4-3	10-9-0
at Loyola	02/19/13	85-76	W	8-4-4	14-3-5	14-6-2	11-6-0
EASTERN KENTUCKY	02/23/13	82-60	W	6-3-5	5-4-2	13-2-3	11-5-0
YOUNGSTOWN STATE	02/26/13	73-64	W	5-3-3	5-2-3	21-10-2	15-14-0

2012-13 Valparaiso Basketball Valparaiso Game-by-Game Highs (as of Mar 01, 2013) All games

Opponent	Date	Score	Points	Rebounds	Assists	Steals	Blocked shots
GEORGIA SOUTHERN	11/09/12	85-54	16-VAN WIJK, Kevin	7-BOGGS, Ben	9-BUGGS, Erik	3-VAN WIJK, Kevin	1-COLEMAN, Jordan
NORTHERN ILLINOIS	11/13/12	69-46	20-BROEKHOFF, Rya	13-BROEKHOFF, Rya	7-BUGGS, Erik	2-BUGGS, Erik BROEKHOFF, Ryan	4-FERNANDEZ, Vas
at Nebraska	11/15/12	48-50	20-VAN WIJK, Kevin	10-BROEKHOFF, Rya	3-KENNEY, Matt	1-KENNEY, Matt BOGGS, Ben VAN WIJK, Kevin	None
at Kent State	11/18/12	88-83	25-VAN WIJK, Kevin	6-KENNEY, Matt	5-KENNEY, Matt	2-BOGAN, Will	2-FERNANDEZ, Vas BROEKHOFF, Ryan
CHICAGO STATE	11/23/12	67-46	15-BROEKHOFF, Rya	11-CAPOBIANCO, Bo	7-KENNEY, Matt	2-BROEKHOFF, Rya	1-CAPOBIANCO, Bo COLEMAN, Jordan
BETHUNE-COOKMAN	11/24/12	77-64	30-BROEKHOFF, Rya	8-VAN WIJK, Kevin	3-BUGGS, Erik KENNEY, Matt	2-BUGGS, Erik	1-VAN WIJK, Kevin
at Saint Louis	12/02/12	49-62	10-VAN WIJK, Kevin BROEKHOFF, Ryan KENNEY, Matt	7-BROEKHOFF, Rya	4-BUGGS, Erik	3-BROEKHOFF, Rya	None
IPFW	12/5/12		21-BROEKHOFF, Rya	•	•	2-BROEKHOFF, Rya	
at #18/20 New Mexico	12-08-12		24-BROEKHOFF, Rya		·	2-BROEKHOFF, Rya	
at Missouri State	12/15/12		20-DORITY, LaVonte	VAN WIJK, Kevin	BROEKHOFF, Ryan	2-DORITY, LaVonte	3-BROEKHOFF, Rya
at Oakland	12/17/12	68-70	14-DORITY, LaVonte	10-BROEKHOFF, Rya	3-BUGGS, Erik DORITY, LaVonte KENNEY, Matt	2-BUGGS, Erik BROEKHOFF, Ryan	1-CAPOBIANCO, Bo VAN WIJK, Kevin DORITY, LaVonte
IUPUI	12/20/12	89-69	17-BROEKHOFF, Rya	9-BROEKHOFF, Rya	6-KENNEY, Matt	2-BOGAN, Will DORITY, LaVonte	1-BROEKHOFF, Rya CAPOBIANCO, Bob
PURDUE CALUMET	12/22/12	79-51	19-DORITY, LaVonte	7-VAN WIJK, Kevin CAPOBIANCO, Bob	4-DORITY, LaVonte	4-COLEMAN, Jordan	2-FERNANDEZ, Vas CAPOBIANCO, Bob
at Murray State	12/29/12	66-64	18-BROEKHOFF, Rya	9-VAN WIJK, Kevin	4-KENNEY, Matt	2-COLEMAN, Jordan BUGGS, Erik DORITY, LaVonte VAN WIJK, Kevin	1-KENNEY, Matt CAPOBIANCO, Bob
LOYOLA	01/02/13	54-63	15-BROEKHOFF, Rya	7-BROEKHOFF, Rya VAN WIJK, Kevin	4-BROEKHOFF, Rya	2-BOGGS, Ben BUGGS, Erik VAN WIJK, Kevin	1-CAPOBIANCO, Bo DORITY, LaVonte COLEMAN, Jordan VAN WIJK, Kevin
CLEVELAND STATE	01/04/13	74-50	14-KENNEY, Matt	12-BROEKHOFF, Rya	3-BUGGS, Erik BOGAN, Will KENNEY, Matt	4-BUGGS, Erik	1-KENNEY, Matt CAPOBIANCO, Bob BUGGS, Erik
at UIC Flames	1-9-13	75-70	21-BROEKHOFF, Rya	10-BROEKHOFF, Rya		1-DORITY, LaVonte BUGGS, Erik CAPOBIANCO, Bob	1-KENNEY, Matt
at Milwaukee	01/12/13	76-52	26-BROEKHOFF, Rya	10-BROEKHOFF, Rya	4-BROEKHOFF, Rya BUGGS, Erik BOGAN, Will	3-BUGGS, Erik	3-KENNEY, Matt BROEKHOFF, Ryan
at Detroit WRIGHT STATE	01/17/13 01/19/13		31-VAN WIJK, Kevin 18-VAN WIJK, Kevin	9-BROEKHOFF, Rya 10-BROEKHOFF, Rya		3-BROEKHOFF, Rya 2-BUGGS, Erik	2-BROEKHOFF, Rya 2-KENNEY, Matt
GREEN BAY	01/23/13	73-61	BROEKHOFF, Ryan 19-BROEKHOFF, Rya		5-BUGGS, Erik	6-BUGGS, Erik	2-BROEKHOFF, Rya KENNEY, Matt
at Youngstown State	01/30/13	68-80	14-VAN WIJK, Kevin	8-BROEKHOFF, Rya	3-BOGAN, Will	3-BOGAN, Will	1-VAN WIJK, Kevin
MILWAUKEE	02/01/13		12-BOGGS, Ben BOGAN, Will	9-CAPOBIANCO, Bo		2-BOGGS, Ben BROEKHOFF, Ryan BUGGS, Erik	2-FERNANDEZ, Vas
UIC FLAMES	02/05/13	86-61	22-BROEKHOFF, Rya	9-CAPOBIANCO, Bo	9-CAPOBIANCO, Bo		2-COLEMAN, Jordan

2012-13 Valparaiso Basketball Valparaiso Game-by-Game Highs (as of Mar 01, 2013) All games

Opponent	Date	Score	Points	Rebounds	Assists	Steals	Blocked shots
							FERNANDEZ, Vashi BROEKHOFF, Ryan
at Cleveland State	2/9/13	80-72	15-BROEKHOFF, Rya	5-KENNEY, Matt	8-BUGGS, Erik	4-BROEKHOFF, Rya	None
at Wright State	2/12/13	68-61	20-VAN WIJK, Kevin	9-VAN WIJK, Kevin	3-BROEKHOFF, Rya KENNEY, Matt	3-CAPOBIANCO, Bo	3-BROEKHOFF, Rya
DETROIT	02/16/13	74-84	18-KENNEY, Matt	9-VAN WIJK, Kevin	8-BUGGS, Erik	2-BUGGS, Erik BOGAN, Will	2-VAN WIJK, Kevin KENNEY, Matt
at Loyola	02/19/13	85-76	16-BOGAN, Will	6-VAN WIJK, Kevin BROEKHOFF, Ryan	5-KENNEY, Matt	3-BOGAN, Will	2-BROEKHOFF, Rya
EASTERN KENTUCKY	02/23/13	82-60	13-BOGAN, Will BROEKHOFF, Ryan	7-BOGGS, Ben	5-BUGGS, Erik	2-BOGAN, Will CAPOBIANCO, Bob	1-BUGGS, Erik BROEKHOFF, Ryan FERNANDEZ, Vashi
YOUNGSTOWN STATE	02/26/13	73-64	21-BROEKHOFF, Rya	14-VAN WIJK, Kevin	5-BOGAN, Will	1-BOGGS, Ben BUGGS, Erik DORITY, LaVonte	2-BROEKHOFF, Rya VAN WIJK, Kevin

Individual Career History

	BOGAN, Will																			
			Total		3-Point	t F-Throws		s	Rebounds		unds								Scori	ng
Season	gp-gs	min/avg	fg-fga	pct	fg-fga	pct	ft-fta	pct	off	def	tot	avg	pf	fo	ast	to	blk	stl	pts	avg
2011-12	34-32	944/27.8	82-188	.436	61-149	.409	21-28	.750	12	40	52	1.5	59	2	49	40	2	23	246	7.2
2012-13	30-26 64-58	790/26.3 1734/27.1	61-148 143-336	.412 .426	50-119 111-268	.420 .414	24-26 45-54	.923 .833	5 17	27 67	32 84	1.1	40 99	0 2	43 92	38 78	1 3	27 50	196 442	6.5 6.9
TOTAL	04-30	1734/27.1	143-330	.420	111-200	.4 14			17	07	- 0 4	1.3	99	2	92	70	3	30	442	0.9
						BOGGS, Ben														
C			Total		3-Point				- 66	Rebo				•-	4	4-	L.II.	-41	Scorii	•
Season 2011-12	gp-gs 24-20	min/avg 517/21.5	fg-fga 30-102	.294	fg-fga 16-54	.296	<u>ft-fta</u> 33-41	.805	<u>off</u> 17	<u>def</u> 59	<u>tot</u> 76	3.2	<u>pf</u> 46	<u>fo</u> 2	22	<u>to</u> 36	<u>blk</u> 2	stl	<u>pts</u> 109	<u>avg</u> 4.5
2011-12	29-20	545/18.8	59-126	.468	20-60	.333	28-34	.824	21	47	68	2.3	50	1	16	28	1	13	166	4.5 5.7
TOTAL	53-40	1062/20.0	89-228	.390	36-114	.316	61-75	.813	38	106	144	2.7	96	3	38	64	3	20	275	5.2
	BROEKHOFF, Ryan																			
		1	Total		3-Point	1	F-Throw	s		Rebo	unds							1	Scorii	ng
Season	gp-gs	min/avg	fg-fga	pct	fg-fga	pct	ft-fta	pct	off	def	tot	avg	pf	fo	ast	to	blk	stl	pts	avg
2009-10	32-6	494/15.4	67-164	.409	39-107	.364	33-43	.767	45	84	129	4.0	45	0	29	24	13	15	206	6.4
2010-11	35-34	979/28.0	126-258	.488	64-143	.448	44-57	.772	42	140	182	5.2	78	1	63	41	39	35		10.3
2011-12	34-34	1107/32.6	161-328	.491	66-169	.391	120-151	.795	62	228	290	8.5	67	1	79	57	21	45	508	
2012-13 TOTAL	29-29	924/31.9 3504/27.0	143-313 497-1063	.457 .468	75-172 244-591	.436 .413	109-124 306-375	.879 .816	38 187	182 634	220 821	7.6 6.3	39 229	0 2	63 234	53 175	25 98	29 124		16.2 11.9
TOTAL	130-103	3304/27.0	437-1003	.400	244-001	.410	300-373	.010	107	004	021	0.5	223	2	254	175	30	124	1044	11.5
BUGGS, Erik																				
					3-Point F-Throws															
			Total		3-Point		F-Throw	s		Rebo	unds								Scori	ng
Season	gp-gs	min/avg	fg-fga	pct	fg-fga	pct	ft-fta	pct	off	def	tot	avg	pf	fo	ast	to	blk	stl	pts	avg
2009-10	6-1	80/13.3	fg-fga 3-5	.600	fg-fga 1-3	.333	ft-fta 3-4	pct .750	0	def 7	tot 7	1.2	15	2	13	10	0	4	pts 10	avg 1.7
2009-10 2010-11	6-1 35-34	80/13.3 816/23.3	fg-fga 3-5 40-95	.600 .421	fg-fga 1-3 5-27	.333 .185	ft-fta 3-4 14-43	.750 .326	0 14	def 7 71	7 85	1.2 2.4	15 117	2 6	13 109	10 58	0 4	4 31	pts 10 99	1.7 2.8
2009-10 2010-11 2011-12	6-1	80/13.3 816/23.3 897/26.4	fg-fga 3-5	.600 .421 .431	fg-fga 1-3 5-27 4-26	.333 .185 .154	14-43 32-62	.750 .326 .516	0 14 15	def 7	7 85 82	1.2 2.4 2.4	15 117 98	2	13	10	0	4 31 40	pts 10 99 148	1.7 2.8 4.4
2009-10 2010-11	6-1 35-34 34-34	80/13.3 816/23.3 897/26.4 821/27.4	fg-fga 3-5 40-95 56-130	.600 .421	fg-fga 1-3 5-27	.333 .185	ft-fta 3-4 14-43	.750 .326	0 14	7 71 67	7 85	1.2 2.4	15 117	2 6 8	13 109 103	10 58 75	0 4 5	4 31	pts 10 99	1.7 2.8
2009-10 2010-11 2011-12 2012-13	6-1 35-34 34-34 30-26	80/13.3 816/23.3 897/26.4 821/27.4	fg-fga 3-5 40-95 56-130 73-143	.600 .421 .431 .510	fg-fga 1-3 5-27 4-26 6-33	.333 .185 .154 .182 .225	3-4 14-43 32-62 35-65	.750 .326 .516 .538 .471	0 14 15 21 70	7 71 67 58	7 85 82 79	1.2 2.4 2.4 2.6	15 117 98 89	2 6 8 3	13 109 103 110	10 58 75 76	0 4 5 7	4 31 40 44	pts 10 99 148 187	1.7 2.8 4.4 6.2
2009-10 2010-11 2011-12 2012-13	6-1 35-34 34-34 30-26	80/13.3 816/23.3 897/26.4 821/27.4	fg-fga 3-5 40-95 56-130 73-143	.600 .421 .431 .510	fg-fga 1-3 5-27 4-26 6-33	.333 .185 .154 .182 .225	3-4 14-43 32-62 35-65 105-223	750 .326 .516 .538 .471	0 14 15 21 70	7 71 67 58	7 85 82 79 328	1.2 2.4 2.4 2.6	15 117 98 89	2 6 8 3	13 109 103 110	10 58 75 76	0 4 5 7	4 31 40 44	pts 10 99 148 187	1.7 2.8 4.4 6.2 4.4
2009-10 2010-11 2011-12 2012-13	6-1 35-34 34-34 30-26	80/13.3 816/23.3 897/26.4 821/27.4	fg-fga 3-5 40-95 56-130 73-143 226-508	.600 .421 .431 .510	fg-fga 1-3 5-27 4-26 6-33 29-129	.333 .185 .154 .182 .225	ft-fta 3-4 14-43 32-62 35-65 105-223	750 .326 .516 .538 .471	0 14 15 21 70	7 71 67 58 258	7 85 82 79 328	1.2 2.4 2.4 2.6	15 117 98 89	2 6 8 3	13 109 103 110	10 58 75 76	0 4 5 7	4 31 40 44	99 148 187 586	1.7 2.8 4.4 6.2 4.4
2009-10 2010-11 2011-12 2012-13 TOTAL	6-1 35-34 34-34 30-26 134-118 gp-gs 26-1	80/13.3 816/23.3 897/26.4 821/27.4 3291/24.6 min/avg	fg-fga 3-5 40-95 56-130 73-143 226-508 Total fg-fga 59-111	.600 .421 .431 .510 .445	fg-fga 1-3 5-27 4-26 6-33 29-129 3-Point fg-fga 5-15	.333 .185 .154 .182 .225 CA	ft-fta 3-4 14-43 32-62 35-65 105-223 POBIANC F-Throw ft-fta 30-49	pct .750 .326 .516 .538 .471 O, Bo pct .612	0 14 15 21 70 oby	def 7 71 67 58 258 Rebo def 76	tot 7 85 82 79 328 unds tot 121	1.2 2.4 2.4 2.6 2.4 avg 4.7	15 117 98 89 409	2 6 8 3 24 fo	13 109 103 110 410 ast	10 58 75 76 306	0 4 5 7 18 blk	4 31 40 44 146 stl	pts 10 99 148 187 586 Scorin pts 153	avg 1.7 2.8 4.4 6.2 4.4
2009-10 2010-11 2011-12 2012-13 TOTAL	6-1 35-34 34-34 30-26 134-118 gp-gs 26-1	80/13.3 816/23.3 897/26.4 821/27.4 3291/24.6	fg-fga 3-5 40-95 56-130 73-143 226-508 Total fg-fga 59-111	.600 .421 .431 .510 .445	fg-fga 1-3 5-27 4-26 6-33 29-129 3-Point fg-fga 5-15	.333 .185 .154 .182 .225	ft-fta 3-4 14-43 32-62 35-65 105-223 POBIANC F-Throw ft-fta	pct .750 .326 .516 .538 .471 O, Bo pct .612	0 14 15 21 70 oby	def 7 71 67 58 258 Rebo def 76	tot 7 85 82 79 328 unds tot	1.2 2.4 2.4 2.6 2.4 avg 4.7	15 117 98 89 409	2 6 8 3 24 fo	13 109 103 110 410 ast	10 58 75 76 306	0 4 5 7 18 blk	4 31 40 44 146 stl	99 148 187 586 Scorin	avg 1.7 2.8 4.4 6.2 4.4
2009-10 2010-11 2011-12 2012-13 TOTAL Season 2012-13	6-1 35-34 34-34 30-26 134-118 gp-gs 26-1	80/13.3 816/23.3 897/26.4 821/27.4 3291/24.6 min/avg	fg-fga 3-5 40-95 56-130 73-143 226-508 Total fg-fga 59-111	.600 .421 .431 .510 .445	fg-fga 1-3 5-27 4-26 6-33 29-129 3-Point fg-fga 5-15	.333 .185 .154 .182 .225 CA pct	ft-fta 3-4 14-43 32-62 35-65 105-223 POBIANC F-Throw ft-fta 30-49	pct .750 .326 .516 .538 .471 O, Bo pct .612 .612	0 14 15 21 70 oby off 45 45	def 7 71 67 58 258 Rebo def 76	tot 7 85 82 79 328 unds tot 121	1.2 2.4 2.4 2.6 2.4 avg 4.7	15 117 98 89 409	2 6 8 3 24 fo	13 109 103 110 410 ast	10 58 75 76 306	0 4 5 7 18 blk	4 31 40 44 146 stl	pts 10 99 148 187 586 Scorin pts 153	avg 1.7 2.8 4.4 6.2 4.4
2009-10 2010-11 2011-12 2012-13 TOTAL Season 2012-13	6-1 35-34 34-34 30-26 134-118 gp-gs 26-1	80/13.3 816/23.3 897/26.4 821/27.4 3291/24.6 min/avg	fg-fga 3-5 40-95 56-130 73-143 226-508 Total fg-fga 59-111	.600 .421 .431 .510 .445	fg-fga 1-3 5-27 4-26 6-33 29-129 3-Point fg-fga 5-15	.333 .185 .154 .182 .225 CA pct	ft-fta 3-4 14-43 32-62 35-65 105-223 POBIANC F-Throw ft-fta 30-49 30-49	pct .750 .326 .516 .538 .471 O, Bo s pct .612 .612 .612	0 14 15 21 70 oby off 45 45	def 7 71 67 58 258 Rebo def 76	tot 7 85 82 79 328 unds tot 121 121	1.2 2.4 2.4 2.6 2.4 avg 4.7	15 117 98 89 409	2 6 8 3 24 fo	13 109 103 110 410 ast	10 58 75 76 306	0 4 5 7 18 blk	4 31 40 44 146 stl	pts 10 99 148 187 586 Scorin pts 153	avg 1.7 2.8 4.4 6.2 4.4 mg avg 5.9 5.9
2009-10 2010-11 2011-12 2012-13 TOTAL Season 2012-13 TOTAL	6-1 35-34 34-34 30-26 134-118 gp-gs 26-1 26-1	80/13.3 816/23.3 897/26.4 821/27.4 3291/24.6 min/avg 422/16.2 422/16.2	fg-fga 3-5 40-95 56-130 73-143 226-508 Total fg-fga 59-111 Total fg-fga	.600 .421 .431 .510 .445 pct .532 .532	fg-fga 1-3 5-27 4-26 6-33 29-129 3-Point fg-fga 5-15 5-15 3-Point fg-fga	.333 .185 .154 .182 .225 .225 .333 .333	ft-fta 3-4 14-43 32-62 35-65 105-223 POBIANC F-Throw ft-fta 30-49 30-49 COLEMAN F-Throw ft-fta	pct .750 .326 .516 .538 .471	0 14 15 21 70 off 45 45 off	7 71 67 58 258 Rebo def 76 76	tot 7 85 82 79 328 unds tot 121 121 unds tot	1.2 2.4 2.4 2.6 2.4 avg 4.7 4.7	15 117 98 89 409 pf 59 59	2 6 8 3 24 fo	13 109 103 110 410 ast 19	10 58 75 76 306 to 27 27	0 4 5 7 18 blk	4 31 40 44 146 stl 12 12	99 148 187 586 Scorii pts 153 153 Scorii pts	avg 1.7 2.8 4.4 6.2 4.4 9 avg 5.9 5.9
2009-10 2010-11 2011-12 2012-13 TOTAL Season 2012-13 TOTAL	6-1 35-34 34-34 30-26 134-118 gp-gs 26-1 26-1 27-0	80/13.3 816/23.3 897/26.4 821/27.4 3291/24.6 min/avg 422/16.2 422/16.2	fg-fga 3-5 40-95 56-130 73-143 226-508 Total fg-fga 59-111 59-111 Total fg-fga 45-108	.600 .421 .431 .510 .445 pct .532 .532 .532	fg-fga 1-3 5-27 4-26 6-33 29-129 3-Point fg-fga 5-15 5-15 3-Point fg-fga 10-36	.333 .185 .154 .182 .225 .225 .333 .333 .333	ft-fta 3-4 14-43 32-62 35-65 105-223 POBIANC F-Throw ft-fta 30-49 30-49 COLEMAN F-Throw ft-fta 25-43	pct .750 .326 .516 .538 .471 O, Bo s pct .612 .612 .581	0 14 15 21 70 off 45 45 45	def 7 71 67 58 258 Rebo def 76 76 Rebo def	tot 7 85 82 79 328 unds tot 121 121 unds tot 72	1.2 2.4 2.4 2.6 2.4 4.7 4.7	15 117 98 89 409 pf 59 59	2 6 8 3 24 fo 2 2	13 109 103 110 410 ast 19 19	10 58 75 76 306 to 27 27	0 4 5 7 18 blk 11 11	4 31 40 44 146	99 148 187 586 Scorii pts 153 153 Scorii pts 125	avg 1.7 2.8 4.4 6.2 4.4 9 avg 5.9 5.9 4.6
2009-10 2010-11 2011-12 2012-13 TOTAL Season 2012-13 TOTAL	6-1 35-34 34-34 30-26 134-118 gp-gs 26-1 26-1	80/13.3 816/23.3 897/26.4 821/27.4 3291/24.6 min/avg 422/16.2 422/16.2	fg-fga 3-5 40-95 56-130 73-143 226-508 Total fg-fga 59-111 Total fg-fga	.600 .421 .431 .510 .445 pct .532 .532	fg-fga 1-3 5-27 4-26 6-33 29-129 3-Point fg-fga 5-15 5-15 3-Point fg-fga	.333 .185 .154 .182 .225 .225 .333 .333	ft-fta 3-4 14-43 32-62 35-65 105-223 POBIANC F-Throw ft-fta 30-49 30-49 COLEMAN F-Throw ft-fta	pct .750 .326 .516 .538 .471	0 14 15 21 70 off 45 45 off	def 7 71 67 58 258 Rebo def 76 76	tot 7 85 82 79 328 unds tot 121 121 unds tot	1.2 2.4 2.4 2.6 2.4 avg 4.7 4.7	15 117 98 89 409 pf 59 59	2 6 8 3 24	13 109 103 110 410 ast 19	10 58 75 76 306 to 27 27	0 4 5 7 18 blk 11 11	4 31 40 44 146 stl 12 12	99 148 187 586 Scorii pts 153 153 Scorii pts	avg 1.7 2.8 4.4 6.2 4.4 9 avg 5.9 5.9 4.6
2009-10 2010-11 2011-12 2012-13 TOTAL Season 2012-13 TOTAL	6-1 35-34 34-34 30-26 134-118 gp-gs 26-1 26-1 27-0	80/13.3 816/23.3 897/26.4 821/27.4 3291/24.6 min/avg 422/16.2 422/16.2	fg-fga 3-5 40-95 56-130 73-143 226-508 Total fg-fga 59-111 59-111 Total fg-fga 45-108	.600 .421 .431 .510 .445 pct .532 .532 .532	fg-fga 1-3 5-27 4-26 6-33 29-129 3-Point fg-fga 5-15 5-15 3-Point fg-fga 10-36	.333 .185 .154 .182 .225 .225 .333 .333 .333	ft-fta 3-4 14-43 32-62 35-65 105-223 POBIANC F-Throw ft-fta 30-49 30-49 COLEMAN F-Throw ft-fta 25-43	pct .750 .326 .516 .538 .471 O, Bo s pct .612 .612 .581 .581	0 14 15 21 70 off 45 45 45 off 25 25	def 7 71 67 58 258 Rebo def 76 76 Rebo def	tot 7 85 82 79 328 unds tot 121 121 unds tot 72	1.2 2.4 2.4 2.6 2.4 4.7 4.7	15 117 98 89 409 pf 59 59	2 6 8 3 24 fo 2 2	13 109 103 110 410 ast 19 19	10 58 75 76 306 to 27 27	0 4 5 7 18 blk 11 11	4 31 40 44 146	99 148 187 586 Scorii pts 153 153 Scorii pts 125	avg 1.7 2.8 4.4 6.2 4.4 9 avg 5.9 5.9 4.6
2009-10 2010-11 2011-12 2012-13 TOTAL Season 2012-13 TOTAL	6-1 35-34 34-34 30-26 134-118 gp-gs 26-1 26-1 27-0	80/13.3 816/23.3 897/26.4 821/27.4 3291/24.6 min/avg 422/16.2 422/16.2	fg-fga 3-5 40-95 56-130 73-143 226-508 Total fg-fga 59-111 59-111 Total fg-fga 45-108	.600 .421 .431 .510 .445 pct .532 .532 .532	fg-fga 1-3 5-27 4-26 6-33 29-129 3-Point fg-fga 5-15 5-15 3-Point fg-fga 10-36	.333 .185 .154 .182 .225 .225 .333 .333 .333	ft-fta 3-4 14-43 32-62 35-65 105-223 POBIANC F-Throw ft-fta 30-49 30-49 COLEMAN F-Throw ft-fta 25-43 25-43	pct .750 .326 .516 .538 .471 .58	0 14 15 21 70 off 45 45 45 off 25 25	def 7 71 67 58 258 Rebo def 76 76 Rebo def	tot 7 85 82 79 328 unds tot 121 121 unds tot 72 72	1.2 2.4 2.4 2.6 2.4 4.7 4.7	15 117 98 89 409 pf 59 59	2 6 8 3 24 fo 2 2	13 109 103 110 410 ast 19 19	10 58 75 76 306 to 27 27	0 4 5 7 18 blk 11 11	4 31 40 44 146	99 148 187 586 Scorii pts 153 153 Scorii pts 125	avg 1.7 2.8 4.4 6.2 4.4 9 avg 5.9 5.9 4.6 4.6
2009-10 2010-11 2011-12 2012-13 TOTAL Season 2012-13 TOTAL Season 2012-13 TOTAL	6-1 35-34 34-34 30-26 134-118 gp-gs 26-1 26-1 27-0 27-0 gp-gs	80/13.3 816/23.3 897/26.4 821/27.4 3291/24.6 min/avg 422/16.2 422/16.2 427/15.8 427/15.8	fg-fga 3-5 40-95 56-130 73-143 226-508 Total fg-fga 59-111 59-111 Total fg-fga 45-108 45-108 Total fg-fga	.600 .421 .431 .510 .445 .532 .532 .532 .pct .417 .417	fg-fga 1-3 5-27 4-26 6-33 29-129 3-Point fg-fga 5-15 5-15 3-Point fg-fga 10-36 10-36 3-Point fg-fga	.333 .185 .154 .182 .225 .225 .333 .333 .333 .278	ft-fta 3-4 14-43 32-62 35-65 105-223 POBIANC F-Throw ft-fta 30-49 30-49 COLEMAN F-Throw ft-fta 25-43 25-43 DORITY, L F-Throw ft-fta	pct .750 .326 .516 .538 .471 .581 .581 .581 aVont	0 14 15 21 70 off 45 45 45 off 25 25	def 7 7 1 67 58 258 Rebo def 76 76 Rebo def 47 47 Rebo def	tot 7 85 82 79 328 unds tot 121 121 unds tot 72 72 unds tot	1.2 2.4 2.4 2.6 2.4 4.7 4.7 4.7 2.7 2.7	15 117 98 89 409 pf 59 59 pf 45 45	2 6 8 3 24 fo 2 2 2	13 109 103 110 410 ast 19 19 ast 11 11	10 58 75 76 306 to 27 27 25 25	0 4 5 7 18 blk 11 11 11 blk 9 9	4 31 40 44 146	pts 10 99 148 187 586	avg 1.7 2.8 4.4 6.2 4.4 5.9 5.9 5.9 4.6 4.6 4.6
2009-10 2010-11 2011-12 2012-13 TOTAL Season 2012-13 TOTAL Season 2012-13 TOTAL	6-1 35-34 34-34 30-26 134-118 gp-gs 26-1 26-1 27-0 27-0	80/13.3 816/23.3 897/26.4 821/27.4 3291/24.6 min/avg 422/16.2 422/16.2 min/avg 427/15.8 427/15.8	fg-fga 3-5 40-95 56-130 73-143 226-508 Total fg-fga 59-111 59-111 Total fg-fga 45-108 45-108	.600 .421 .431 .510 .445 .532 .532 .532 .pct .417 .417	fg-fga 1-3 5-27 4-26 6-33 29-129 3-Point fg-fga 5-15 5-15 3-Point fg-fga 10-36 10-36	.333 .185 .154 .182 .225 .225 .333 .333 .333 .278	ft-fta 3-4 14-43 32-62 35-65 105-223 POBIANC F-Throw ft-fta 30-49 30-49 F-Throw ft-fta 25-43 25-43 DORITY, L	pct .750 .326 .516 .538 .471 .581 .581 .581 aVont	0 14 15 21 70 off 45 45 45 mn	def 7 71 67 58 258 Rebo def 76 76 Rebo def 47 47	tot 7 85 82 79 328 unds tot 121 121 21 22 27 2 unds	1.2 2.4 2.4 2.6 2.4 4.7 4.7 4.7 2.7 2.7	15 117 98 89 409 pf 59 59 pf 45 45	2 6 8 3 24 fo 2 2 2	13 109 103 110 410 ast 19 19	10 58 75 76 306 to 27 27 to 25 25	0 4 5 7 18 blk 11 11 11	4 31 40 44 146	99 148 187 586 Scorin pts 153 153 Scorin pts 125 125	avg 1.7 2.8 4.4 6.2 4.4 6.2 5.9 5.9 5.9 4.6 4.6 4.6

Individual Career History

			Total		3-Point]	F-Throws			Rebounds									Scori	•
Season	gp-gs	min/avg	fg-fga	pct	fg-fga	pct	ft-fta	pct	off	def	tot	avg	pf	fo	ast	to	blk	stl	pts	avg
2012-13	24-0	191/8.0	13-21	.619	0-0	.000	4-14	.286	10	28	38	1.6	28	0	4	17	14	2	30	1.3
TOTAL	24-0	191/8.0	13-21	.619	0-0	.000	4-14	.286	10	28	38	1.6	28	0	4	17	14	2	30	1.3
		1		1		1		1				1						1		
			Total		3-Point		F-Throw	s	Rebounds										Scori	ng
Season	gp-gs	min/avg	fg-fga	pct	fg-fga	pct	ft-fta	pct	off	def	tot	avg	pf	fo	ast	to	blk	stl	pts	avg
2009-10	32-5	647/20.2	57-129	.442	23-66	.348	34-53	.642	16	58	74	2.3	63	0	73	34	15	30	171	5.3
2010-11	32-3	740/23.1	65-157	.414	8-50	.160	53-78	.679	20	104	124	3.9	60	1	77	51	5	35	191	6.0
2011-12	33-14	918/27.8	84-173	.486	21-67	.313	52-79	.658	21	128	149	4.5	69	1	81	67	27	35	241	7.3
2012-13	29-14	702/24.2	75-163	.460	33-92	.359	43-65	.662	13	80	93	3.2	48	1	88	54	16	15	226	7.8
TOTAL	126-36	3007/23.9	281-622	.452	85-275	.309	182-275	.662	70	370	440	3.5	240	3	319	206	63	115	829	6.6
							ROSSI,	Alex												
		1				1		1												
			Total		3-Point		F-Throw	s	Rebounds		ounds								Scori	ng
Season	gp-gs	min/avg	fg-fga	pct	fg-fga	pct	ft-fta	pct	off	def	tot	avg	pf	fo	ast	to	blk	stl	pts	avg
2012-13	9-0	46/5.1	7-10	.700	5-8	.625	0-0	.000	0	4	4	0.4	2	0	1	4	0	1	19	2.1
TOTAL	9-0	46/5.1	7-10	.700	5-8	.625	0-0	.000	0	4	4	0.4	2	0	1	4	0	1	19	2.1
							VAN WIJK	Kovi	n											
							VAIL TIIOIL	, 110 11												
			Total		3-Point		F-Throws			Rebounds									Scori	ng
Season	gp-gs	min/avg	fg-fga	pct	fg-fga	pct	ft-fta	pct	off	def	tot	avg	pf	fo	ast	to	blk	stl	pts	avg
2010-11	34-1	447/13.1	59-110	.536	0-5	.000	55-86	.640	36	42	78	2.3	68	1	15	42	13	22	173	5.1
2011-12	31-31	735/23.7	153-248	.617	0-1	.000	131-201	.652	54	107	161	5.2	95	5	19	73	22	18	437	14.1
2012-13	30-30	683/22.8	134-205	.654	0-1	.000	115-151	.762	55	106	161	5.4	92	7	19	63	17	19	383	12.8
TOTAL	95-62	1865/19.6	346-563	.615	0-7	.000	301-438	.687	145	255	400	4.2	255	13	53	178	52	59	993	10.5